Scotty H. Whittington, Superintendent swhittington@amite.k12.ms.us 533 Maggie Street Liberty, MS 39645



- DISTRICT PROFILE - Section Source:MDE/SY 2011-2012

Student Data — Demographics

	This District	Mississippi
Total Enrollment	1,062	490,619
Free Lunch and Reduced Lunch	NR	71.40%
Average Daily Attendance	94.19%	94.91%

Student Data — Racial Makeup

Race	This District	Mississippi
Asian	0.00%	0.98%
Black	82.49%	49.84%
Hispanic	1.04%	2.68%
Native American	0.38%	0.25%
White	16.10%	46.26%

Student Data — Special Education

IEP Students as a Percentage of All Students	22.98%
Actual Number of IEP Students	244

^{*} IEP = Individualized Education Program

School District Staff

	This District	Mississippi
Number of Employees (FTE) ^{1 2}	200.76	68,237.48
Number of Teachers (FTE) ^{1 2}	91.44	32,980.72
National Board Certified Teachers	0	2,424
Highly Qualified Teachers	98.04%	97.04%
Emergency/Provisional Teachers	0.0%	0.16%
Number of Special Education Teachers (FTE) ¹²	15.56	5026.10
Highly Qualified Special Education Teachers	92.47 %	98.46 %
Emergency Special Education Teachers	0.00 %	0.21%

¹ FTE = Full Time Equivalent

— ACADEMIC ACHIEVEMENT —


Section Source: MDE

2013 State Accountability Label²

—D—

2013-2014 Accreditation Status²

-Accredited-



Graduation and Completion Data (First Time 9th Graders in 08-09)

	All Students	IEP Students	Mississippi
Graduation Rate	60.7%	NR %	75.5%
Completion Rate (w/ graduates)	72.90%	72.3%	82.3%
Dropout Rate	22.40%	21.2%	13.9%
Occupational Diplomas	NR	NR	567
Certificates of Attendance	NR	NR	907

ACT Information (2011-2012)

	This District	Mississippi
Graduates Taking ACT (estimated)	72.88%	83.84%
Average ACT Score	16.0	18.5

^{*} ACT = American College Test

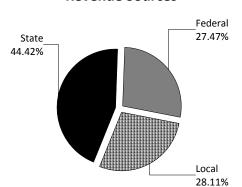
Expulsions & Out of School Suspensions > 10 Days (2011-2012)

This District	Mississippi
NR	1.54%
1.69%	1.20%

^{*} NR =Due to size cannot report data

Section Source:MDE/SY 2011-2012

Revenue Sources



Total Revenue: \$11.46M

Millage and Assessed Valuation

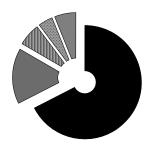
FINANCIAL DATA -

	This District	Mississippi
Operational Millage Rate	32.84	43.52
Debt Service Millage Rate	0.00	3.31
Net Ad Valorem Requested	\$2,708,250	
Assessed Valuation	\$88,838,028	

Estimated Per Pupil Expenditures

	This District	Mississippi
Local	\$2,979	\$2,804.65
State	\$4,708	\$4,497.22
Federal	\$2,912	\$1,628.54
Intermediate ³	\$0	\$0.89
Total	\$10,598	\$8,931.30

Actual Expenditures



Instructional	67.39%
Other Instructional	15.96%
IIII General Administration	6.28%
School Administration	4.17%
Operations	6.20%

For more information on how to get involved in the **Amite County School District**, or to obtain a free hard copy of this report, please call (601) 657-4361 or visit any Amite County School District School or District Office. To view this report online, or to find out more, visit www.msreportcard.com.

Intermediate funds are grants from an intermediate source which can be used for any legal purpose desired by the LEA.

² Data from SY 2012-2013

² Data from SY 2012-2013