

District Report Card 2017 - 2018

For more detailed information, please visit http://msrc.mdek12.org.

Holly Springs School District Mississippi

Grade



840 HIGHWAY 178 EAST Holly Springs, MS 38635 DR. IRENE WALTON TURNAGE iwalton@hssd.k12.ms.us

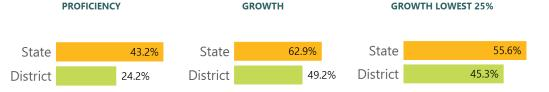
GROWTH LOWEST 25%

SCHOOL ACCOUNTABILITY GRADE COMPONENTS

Mississippi's accountability system assigns "A" through "F" letter grades for schools and districts. Grades are based on student achievement, student growth, student participation in testing, and other academic measures.

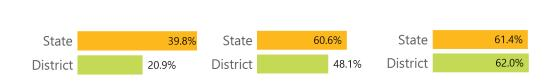
Math

Measurements of student performance on the statewide math assessment.



English

Measurements of student performance on the statewide English language arts (ELA) assessment.

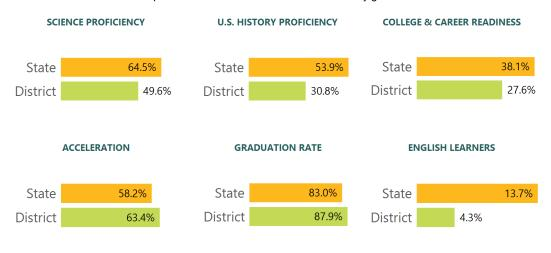


GROWTH

Other Measures

PROFICIENCY

Other measurements of student performance that factor into the accountability grade.



TEACHER DATA

85.7

Teachers





Experienced Teachers



Provisional Teachers



2017-2018

Holly Springs School District Mississippi

DETAILED ASSESSMENT AND OTHER DATA

Student Performance

The following information shows each level of student performance on statewide assessments.

MATH



Assessment Participation







Discipline







13
INCIDENTS OF VIOLENCE

To access User Guide and see more detailed information, please visit http://msrc.mdek12.org. Last Updated: 09/20/2018.



OTHER DATA



23.1%

Chronic Absenteeism



Per-pupil expenditure data will be available in early 2019.

Per-Pupil Expenditure



52.0%

Post-Secondary Enrollment



34.8%

Advanced Course Participation