

School Report Card 2017 - 2018

For more detailed information, please visit http://msrc.mdek12.org.

Holly Springs Junior High School **Holly Springs School District**

Grade

325 EAST FALCONER Holly Springs, MS 38635 LETASHIA WHITE lwhite@hssd.k12.ms.us

GROWTH LOWEST 25%

SCHOOL ACCOUNTABILITY GRADE COMPONENTS

Mississippi's accountability system assigns "A" through "F" letter grades for schools and districts. Grades are based on student achievement, student growth, student participation in testing, and other academic measures.

Math

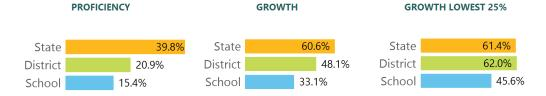
Measurements of student performance on the statewide math assessment.



GROWTH

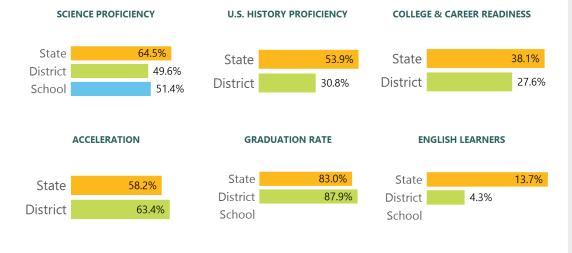
English

Measurements of student performance on the statewide English language arts (ELA) assessment.



Other Measures

Other measurements of student performance that factor into the accountability grade.



TEACHER DATA

Teachers





Experienced Teachers



Provisional Teachers



In-field Teachers

2017-2018

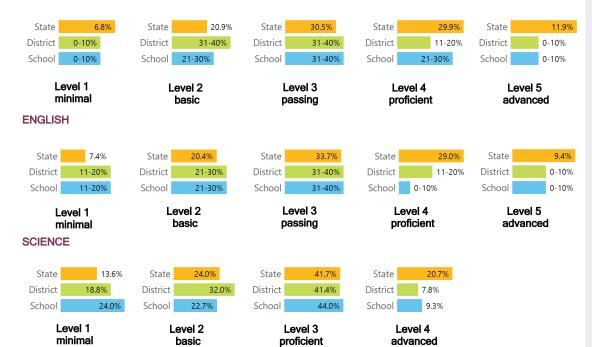
Holly Springs Junior High School Holly Springs School District

DETAILED ASSESSMENT AND OTHER DATA

Student Performance

The following information shows each level of student performance on statewide assessments.

MATH



Assessment Participation







Discipline







<10

INCIDENTS OF VIOLENCE

To access User Guide and see more detailed information, please visit http://msrc.mdek12.org.

Last Updated: 09/20/2018.



OTHER DATA



15.6%

Chronic Absenteeism



Per-pupil expenditure data will be available in early 2019.

Per-Pupil Expenditure