


NOUNS PRACTICE PAGES



Name: _____

PERSON, PLACE, OR THING?

Directions: Color in the answer for each picture.

1. 	person	2. 	person
			place
		detective	thing
		4. 	person
			place
			thing

Name: _____

PERSON, PLACE, or THING / ANIMAL

Directions: Use the color code below.

PERSON	Blue	THING	Red
PLACE	Green	ANIMAL	Purple

Name: _____

NOUN SORT

Directions: Cut and paste the word into the correct column.

PERSON	PLACE	THING	ANIMAL

Name: _____

DUDE, CAN YOU HELP ME FIND ALL OF THE NOUNS?

Directions: Can you find the 8 nouns below? Write them in the box.

water dude shore
 huge heavy surfing gnarly
 beach surfboard catch
 surfer tidal wave sun



1.	_____
2.	_____
3.	_____
4.	_____
5.	_____
6.	_____
7.	_____
8.	_____


- mall
- money
- puppy
- brother

Name: _____

A noun is a
person, place,
or thing.

IS IT A NOUN?

Directions: Cut and paste the word into the correct column.



NOUN

NOT



sadly

baby

write

shoe

funny

friendly

runner

caring

clouds

desk

cherry

run

Name: _____

A noun is a
person, place,
or thing.

IS IT A NOUN?

Directions: Cut and paste the word into the correct column.



NOUN

NOT



camera

draw

deer

camper

hide

nest

spend

aunt

stream

loving

take

softly

Name: _____

LISTING NOUNS

Directions: Write 2 nouns for each place in the boxes below.

PLACE	NOUN	NOUN
home		
arcade		
campground		
pet store		
baseball park		
mall		
fire station		

Name: _____

DUDE, CAN YOU HELP ME FIND ALL OF THE NOUNS?


Directions: Can you find the 8 nouns below? Write them in the box.

water dude shore

huge heavy surfing gnarly

beach surfboard catch

surfer tidal wave sun



1.
2.
3.
4.
5.
6.
7.
8.

Name: _____

I SEEM TO BE MISSING 8 NOUNS. CAN YOU HELP ME FIND THEM?

Directions: Can you find the 8 nouns below? Write them in the box.

inspector

notes

looking

student

careful

moved

took

find

clipboard

secret

coat

paper

case



1.
2.
3.
4.
5.
6.
7.
8.

Name: _____

PERSON, PLACE, or THING / ANIMAL

Directions: Use the color code below.

PERSON




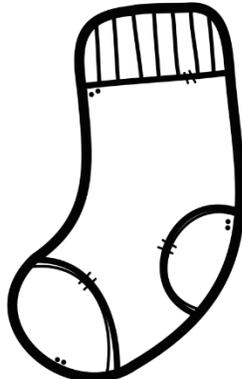






THING



PLACE



ANIMAL



Name: _____

PERSON, PLACE, or THING / ANIMAL

Directions: Use the color code below.

PERSON




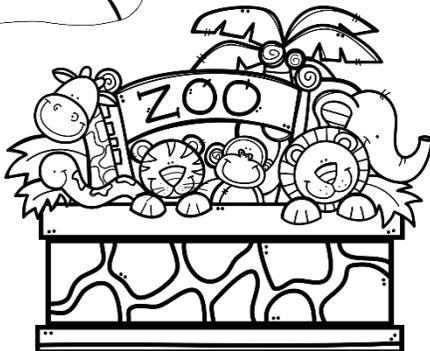
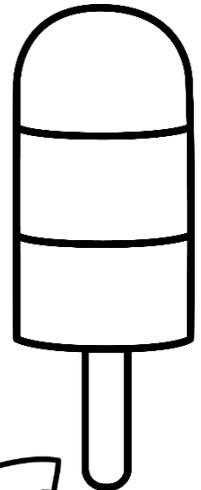




THING



PLACE




ANIMAL



Name: _____

NOUN SORT

Directions: Cut and paste the word into the correct column.




PERSON	PLACE	THING	ANIMAL

student	bat	pencil	mall
bear	church	fireman	money
gum	teacher	bedroom	puppy
rabbit	school	candy	brother

Name: _____

NOUN SORT



Directions: Cut and paste the word into the correct column.


PERSON	PLACE	THING	ANIMAL





movie	library	horse	mother
rooster	cowboy	peach	theater
family	fox	home	scarf
book	store	sister	pig

Name: _____

PERSON, PLACE, OR THING?

Directions: Color in the answer for each picture.



1.  bell	person place thing	2.  girl	person place thing
3.  school	person place thing	4.  wig	person place thing
5.  dog	person place thing	6.  fireman	person place thing
7.  kangaroo	person place thing	8.  zoo	person place thing




Created by Teaching Second Grade

Name: _____

PERSON, PLACE, OR THING?

Directions: Color in the answer for each picture.



1.  owl	person place thing	2.  detective	person place thing
3.  home	person place thing	4.  park	person place thing
5.  fire	person place thing	6.  cowboy	person place thing
7.  tree	person place thing	8.  raccoon	person place thing

Created by Teaching Second Grade

Name: _____

NOUN SCAVENGER HUNT

Directions: Walk around and search for nouns.



PERSON

- 1.
- 2.
- 3.
- 4.
- 5.

PLACE

- 1.
- 2.
- 3.
- 4.
- 5.

THING

- 1.
- 2.
- 3.
- 4.
- 5.

ANIMAL

- 1.
- 2.
- 3.
- 4.
- 5.

Name: _____

CASE OF THE MISSING NOUNS

Directions: Help the detective solve the case of the "MISSING NOUNS". Start at the top. Follow and color the boxes with the nouns until you reach the file.



	garden	house
funny	door	flower
water	turtle	green
pond	slowly	drew
desk	tree	sang
gave	window	



Name: _____

HIGHLIGHT THE NOUN

Directions: Highlight the noun or nouns in each sentence.

1. My friends and I waited a long time for our turn.
2. Our family likes to camp in the woods by the lake.
3. We went for a swim in the pond.
4. You need to put a stamp on your letter.
5. He had to stand and wait in line for food.
6. We are going to hunt for the treasure.
7. I like to drink milk with my cookies.
8. My mom said that I could bring a friend to the park.
9. I like to dance in my room.
10. We ate popcorn and candy during the movie.
11. It will be my turn next.
12. The treasure sank to the bottom of the ocean.

Name: _____

INTERACTIVE NOTEBOOK

Directions: Glue into a notebook.
Lift the flap and list nouns for that category.

What is a Noun?

PERSON

PLACE

THING

ANIMAL

NOUNS PRACTICE PAGES

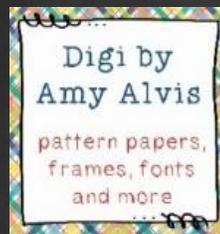
© Tracy Glover @ Teaching Second Grade

Terms of Use:

All rights reserved. Purchase of this item entitles only the purchaser the right to reproduce the pages for classroom use only. Duplication for an entire school (system) or commercial purposes is strictly forbidden without written permission from the author. Copying any part of this product and placing it on the internet, in any form (not even on a personal / classroom website) is strictly forbidden. This is a violation of the Digital Millennium Copyright ACT or DMCA. These items can and will be traced back to the publishing site.

THANK YOU

Graphics and fonts by:



You can visit my store at:

<http://www.teacherspayteachers.com/Store/Teaching-Second-Grade>