


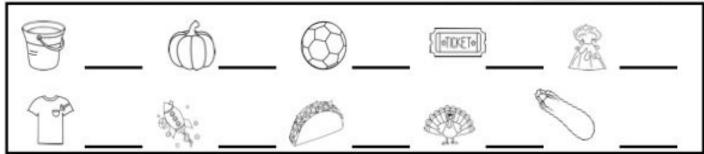
Initial k: can, cap, carrot, card, cash, cave, coin, comb, cow, cub






Medial k: bucket, pocket, pumpkin, rocket, soccer, taco, ticket, turkey, volcano, zucchini






Final K: book, duck, fork, lock, milk, neck, rake, shark, sock, tack





Initial k: Cake, Cow, Kick, Cook, Car, Kiss, Key, Castle, Cup, Cat, King, Cape, Carrot, Candy, Corn, Cut, Coat, Candle, Kite, Cone, Card

Name: _____



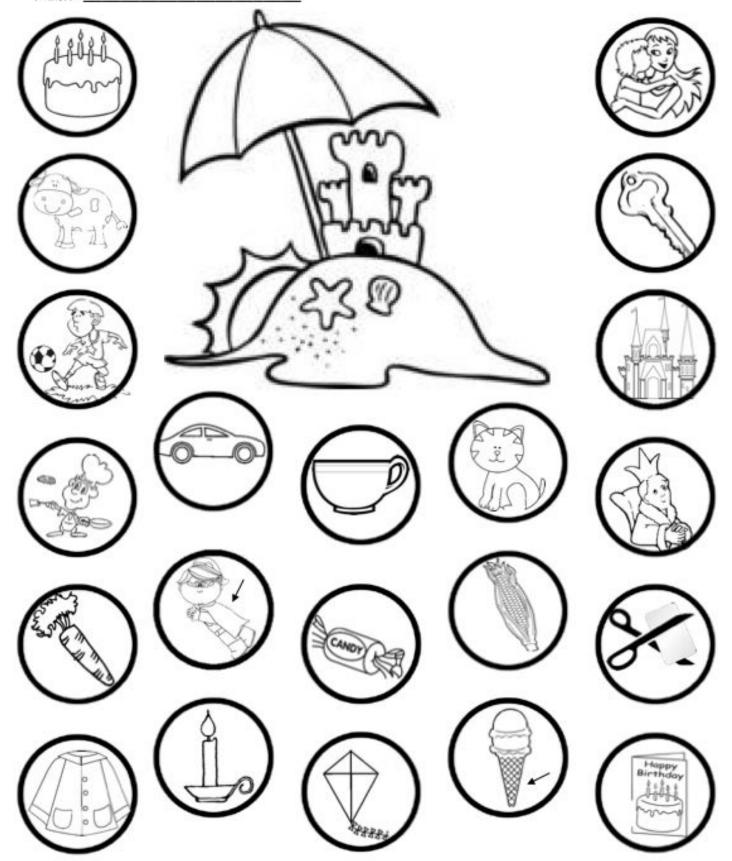
Initial k: Cake, Cow, Kick, Cook, Car, Kiss, Key, Castle, Cup, Cat, King, Cape, Carrot, Candy, Corn, Cut, Coat, Candle, Kite, Cone, Card

Name:




Initial k: Cake, Cow, Kick, Cook, Car, Kiss, Key, Castle, Cup, Cat, King, Cape, Carrot, Candy, Corn, Cut, Coat, Candle, Kite, Cone, Card

Name:




PRACTICE & COLOR

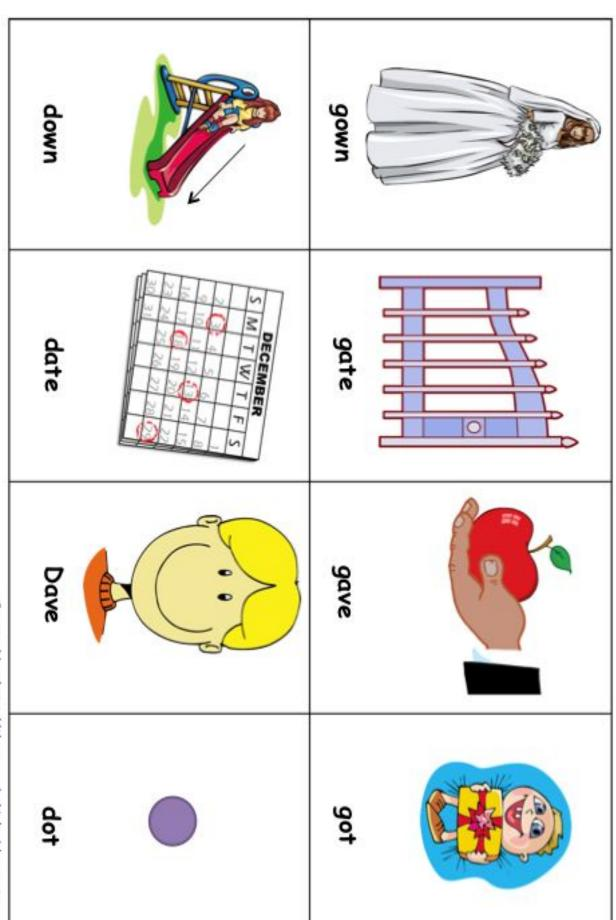
Practice the /k/ sound as you color the pictures!



Key: carrot, cow, cat, kite, comb, coat, cone, car

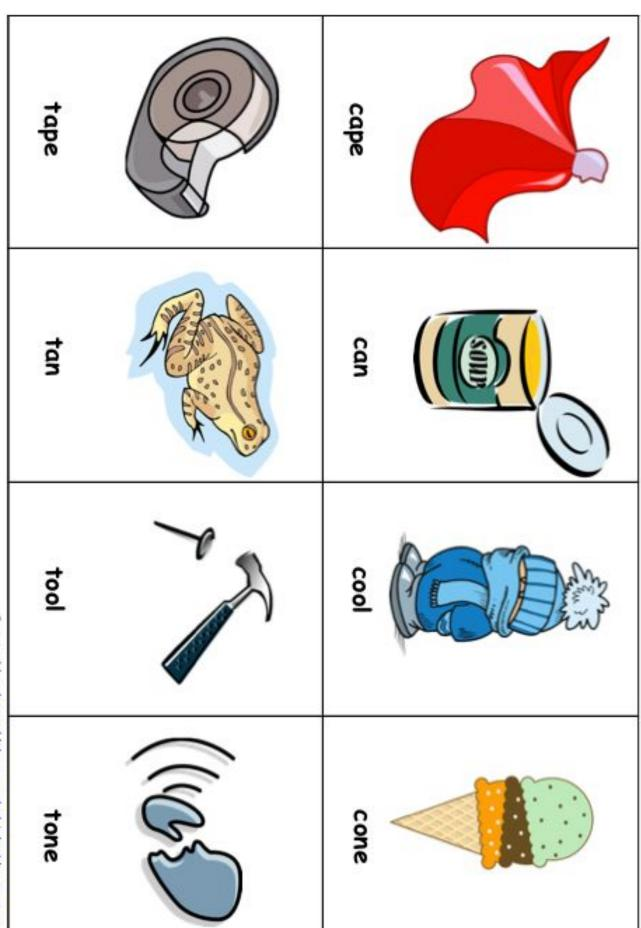


Color in each raindrop as you say your good K sound!

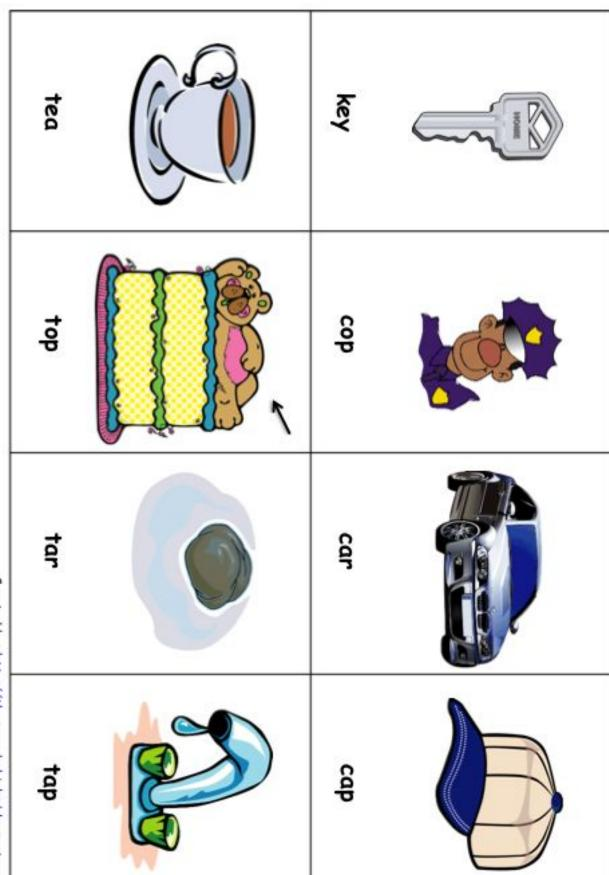


Created by: http://thespeechchicks.blogspot.com

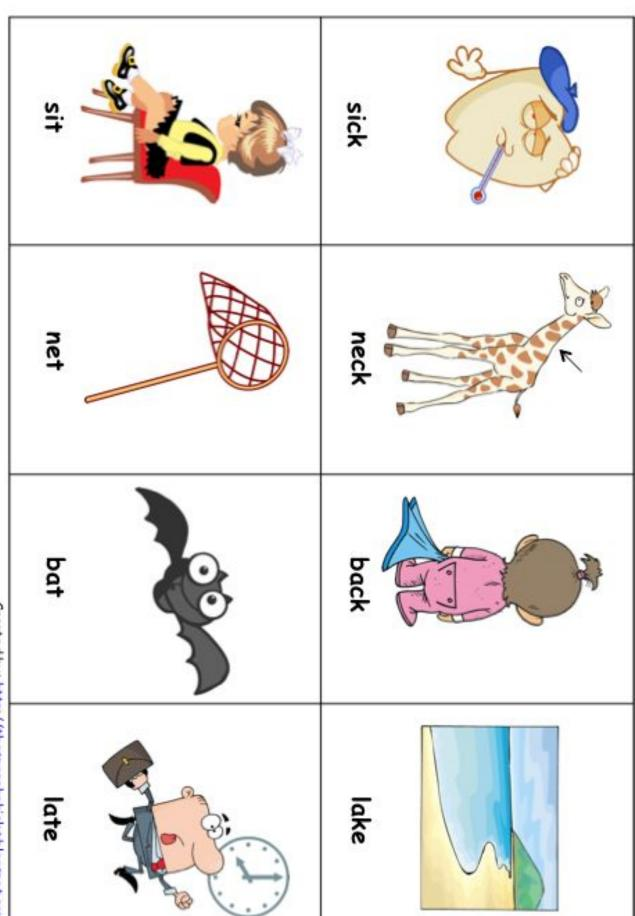
Created by: http://thespeechchicks.blogspot.com



Created by: http://thespeechchicks.blogspot.com



Created by: http://thespeechchicks.blogspot.com



Created by: http://thespeechchicks.blogspet.com

Auditory Bombardment Homework


bag gate got gave cape gown Bnm can bug big neck key back cap sick cop cone car cool lake

^{*} Read these words to your children and ask them to just listen. This will help improve your children's sound/ phonological awareness.

Name:	Date:



Color the pictures that begin with the K sound.





Name:	Date:
-K	© Teaching RichaRichi 20

8(1) 1 X Marks the Spot K Articulation 1 暖的 Ę, (according (A) 6 8 (3) S Compute Candle 19. Canoe 20. Cactus 16. Key 15. Cap 10. Corn 2. Car 17. Cow 14. Couch 13. Coat 12. Castle 11. Card Cop 18. Cat Coin Cane Camel Computer Cup

rticulation 60 ld Mine!

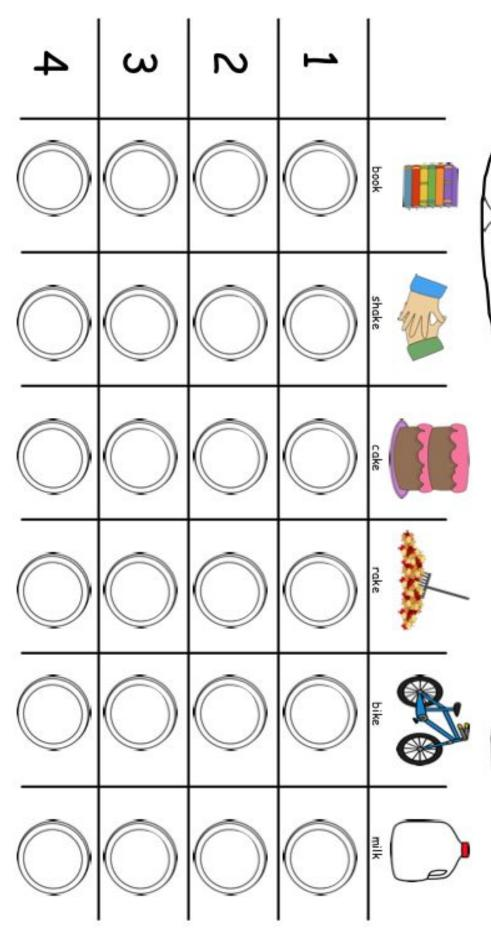


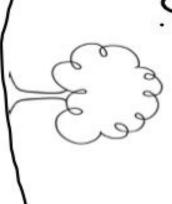





rticulation 60 ld mine







ghost Articulation 60 ld Mine gold



Child's Name	_
Parent's Signature	

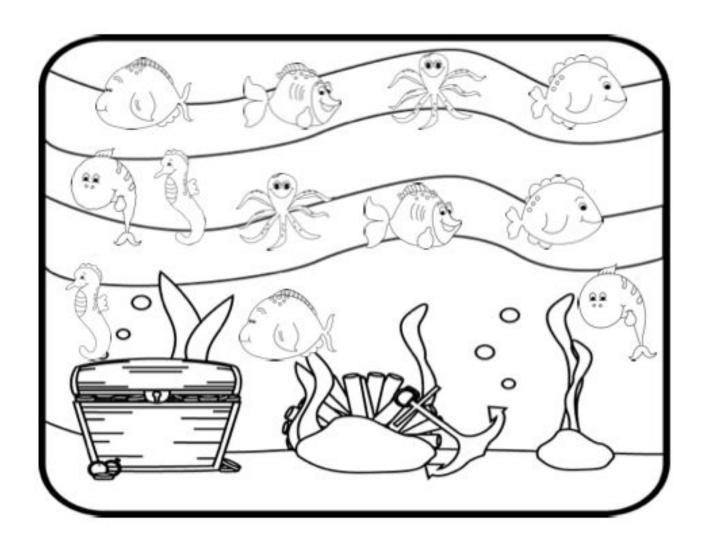
Directions a Repeat each word times

Use each word in a phrase

Use each word in a sentence

When done with each word, color in one fish. Return to school when complete.

Hug	Flag	Fig	Plug	Slug	Wag
Tag	Jog	Rag	Wg	Jug	Meg
T	A	02	Q P		1



Child's Name		
Parents Signatu	re	
Pro de .	D	do.

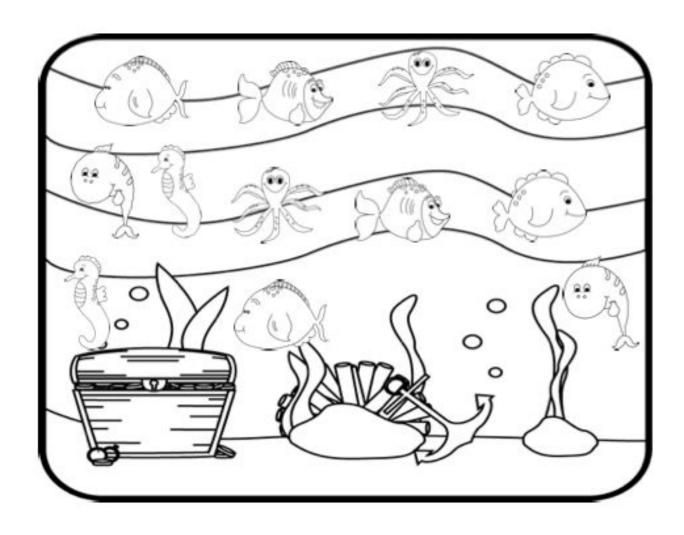
Directions: a Repeat each word times

Use each word in a phrase

Use each ward in a sentence

When done with each word, color in one fish. Return to school when complete.

Lock	Rock	Sock	Duck	Truck	Book
7,	AT SE				
9hake	Rake	Bike	Mke	Lake	Sick
	KOK6	JE S	Å	rake	a sick
93	A	0 0	₩.	6	Mar



/g/

initial		medial		final			
Go	Gum	Gas	Eggs	Lego	Bag	Big	Bug
Goat	Gold	Game	Bagel	Sugar	Beg	Dig	Dog
Gift	Girl	Gray	Tiger	Wagon	Egg	Fog	Hug
Glue	Golf	Good	Burger	Dragon	Leg	Log	Mug
Gate	Goal		Finger	Forget	Pig	Rug	Rag
Goose	e Ghos	t	Magnet	Nugget	Tug	Tag	Wig
Green Garden		Singer	Target	Wag	Frog	Flag	
Garage Grapes		Wiggle	Yogurt	King	Ring	Sing	
Guitar Gorilla		Goggles	Spaghetti	Slug	Song	Wing	

/k/

initial			medial		final		
Cab	Can	Cap	Echo	Taco	Back	Bank	Bark
Car	Cat	Cop	Bacon	Circle	Beak	Bike	Book
Cut	Cup	Cow	Sticky	Bucket	Cook	Disc	Duck
Cap	Cage	Cake	Circus	Cactus	Dunk	Fork	Hawk
Cape	Card	Cell	Cookie	Doctor	Hook	Junk	Kick
Clap	Coat	Coin	Donkey	Hockey	Leak	Lick	Look
Coke	Comb	Cone	Jacket	Napkin	Lock	Link	Milk
Corn	Cane	Call	Pickle	Picnic	Mask	Neck	Oink
Candy Count		Soccer	Turkey	Pack	Peak	Peck	
Camel Carrot		Vacuum	Chicken	Pick	Pink	Puck	
Candle	e Key	Kid	Tractor	Checkers	Rock	Rake	Sick
King	Kiss	Kite	Make-up	Necklace	Sink	Sock	Walk
Kick	Kiwi	Kayak	Raccoon		Wink	Knock	<

© Michelle's Communication Corner

REINFORCE ARTICULATION GOALS AT HOME WITH FUN GAMES!

- 1. Charades Act out your target word
- 2. "I Spy" Find items around the room that contain your target word
- 3. Color in a picture of target words
- 4. Draw a picture of target words
- 5. Turn taking game Puzzle, Legos, trains, board game, toss balloon/ball. One word= one game piece/turn
- 6. Stack cups Build a tower of cups with target words written on the bottom. See how many you can say and stack before the tower falls down
- 7. Mystery box Cut a hole in an empty box (or use a tissue box) and make a "Mystery Box" for kids to choose target words from
- 8. Articulation bingo with words containing your target sound
- 9. Make your own board game with target word pictures
- 10. Use Play Dough to make your target word
- 11. Drive a car/ train/ airplane to target words scattered throughout the room Images of words can act as different destinations, train stations, or airports
- 12. Scavenger hunt of target word pictures
- 13. Fill in the blank during song singing Example: The itsy bitsy ____
- 14. Tape target words to the wall, turn the lights off, and find them using a flashlight
- 15. Take turns being the teacher Kids often enjoy being the ones in charge and telling the parent what to do and say
- 16. Empower the child by allowing them to choose the best day/time to practice
- 17. Choose words the child is motivated to say. Branch out from word lists and find favorite characters, athletes, toys, or common words from their vocabulary with the target sound.
- 18. "Simon Says" This is great for children practicing /s/ in the initial position of words
- 19. Make a beaded bracelet/necklace Each bead = one word