District Report Card 2019-2020 976 Pine Ridge Road | Pottsville, AR 72858 479-968-8101

Superintendent Larry Dugger

District Characteristics	
Enrollment	1,729
Avg. Class Size	15
Avg. years teaching Experience Per pupil spending	13
• District avg.	\$8,639
• State avg.	\$10,109



The Purpose of the Report Card

The Report Card is a comprehensive report of state and federal accountability, Discipline Act 1015 of 2017 (state reporting), and Waivers. All stakeholders have access to aggregate data, data disaggregated by subgroups and grade levels (where applicable), and comparisons of schools, district, and state. The ESSA law in Section 1111(h)(1)(C)(i) requires states to report, "A clear and concise description of the State's accountability system. The State Accountability System empowers the State and public school districts to assess the effectiveness of student-focused education using multiple factors, measures, and indicators of student achievement and school quality, rather than relying solely on an annual statewide assessment. Stakeholders are encouraged to examine the Report Card and engage in communication with local schools and district.

Overview of the State's accountability system under Title I

Arkansas' ESSA plan was approved January 18, 2018. In this plan, Arkansas utilizes a summative (one final score) accountability system based on the following indicators: weighted achievement, value-added growth and English learner progress toward English language proficiency, cohort graduation rates, and school qualify and student success. Arkansas's system is known as the ESSA School Index. As per stakeholder request, the indicators are weighted as noted in http://www.arkansased.gov/public/userfiles/ESEA/Documents_to_Share/What_is_the_ESSA_School_Index_pdf The full ESSA School Index.

Reporting the N-Size and Subgroup Membership

The ESSA law in Section 1111(h)(1)(C)(i)(l); seeks to determine how many students must be in a group for the data to be used for accountability. Arkansas uses an n size of 15 students to identify student subgroups. This means a school must have a minimum of 15 students in a subgroup to be held accountable for that subgroup. Arkansas reports on six subgroups of students including Black/African American, Hispanic/Latino, White, English Learners, Low-Income, and Special Education as required under federal requirements of Every Student Succeeds Act (ESSA). Arkansas will also report on additional subgroups of students including Gifted and Talented, Military Dependents, Foster, Homeless, and former English Learners in the School Report Card. The ESSA School Index identifies scores for each of the six subgroups of students. The scores for these subgroups of students are available under the School Report Card. The ESSA School Index Report under the Reports tab.

Arkansas is committed to student privacy therefore n size of 10 is used for reporting. "N<10" is shown instead of a value if there are fewer than ten students in a subgroup. "RV" is Restricted Value. "RV" is used instead of a value so that information identifiable for individual students will not be shown.

How does the state differentiate to support public schools?

Arkansas is committed to supporting local education agencies to ensure all students are college, career and community ready. Arkansas's approved ESSA plan explains that in addition to supporting all districts and schools, the state will also differentiate support to schools in need of comprehensive support and improvement and schools in need of taraeted support and improvement.

Arkansas offers support to schools that are in need of support for consistently underperforming subgroups.

The ESSA law in Section 1111 (h)(1)(C)(i)(V)(cc) requires states to define consistently underperforming subgroups. Arkansas defines a consistently underperforming subgroup, pursuant to ESEA Section 1111(C)(3), in any school that scores at or below the bottom one percent in each of the three prior years. Effective 2018-2019 and annually thereafter, Arkansas will identify schools with one or more subgroups that meet the above definition of consistently underperforming for Targeted Support and Improvement. In addition, ADE provides a statistical report annually that is posted on the Informational Documents webpage under the column Business Rules and Statistics on the ADE website at http://www.arkansased.gov/divisions/public-school-accountability/every-student-succeeds-act-essa/informational-documents.

Arkansas Identifies schools in need of comprehensive support and improvement (CSI).

The ESSA law in Section 1111 (h)(1)(C)(i)(IV)(dd) requires states to identify schools for comprehensive support and Improvement (CSI). (1) All schools will be assigned to one of three grade spans based on each school's grade configuration. (2) Schools receiving Title I, Part A funds will be ranked by ESSA School Index score within their respective grade span. (3) Schools receiving Title I, Part A funds with ESSA School Index score of the lowest five percent in each grade span will be identified as in need of comprehensive support and improvement. (4) Arkansas will identify schools in need of comprehensive support and improvement in 2018-2019 and every three years thereafter. (5) In addition, Arkansas will identify schools with a four-year Adjusted Cohort Graduation Rate below 66.667 percent for all students as in need of comprehensive support and improvement in 2018-2019 and every three

Arkansas Identified schools can exit from comprehensive support and improvement.

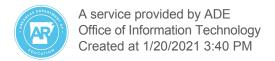
Section 1111 (h)(1)(C)(i)(VI) of the ESSA Law examines how identified schools can exit from comprehensive support and improvement. Arkansas exit criteria requires a school identified in need of comprehensive support and improvement to demonstrate continued progress by exhibiting an upward trend on the ESSA School Index for two or more years and meet or exceed the ESSA School Index score that initially led to identification (the 5% cut score). High schools will be exited from comprehensive support and improvement services after three years if the schools' four-year Adjusted Cohort Graduation Rate is greater than 66.667 percent.



2019-2020 LEA# 5804000

Arkansas schools that have been identified as additional targeted support schools can exit.

Beginning in 2018-2019 (and every three years thereafter), schools will be identified in need of additional targeted support. Arkansas's exit criteria requires the school to demonstrate continued progress by exhibiting an upward trend on the ESSA School Index for two or more years for each identified subgroup of students and meet or exceed the ESSA School Index score that initially led to identification (the 5% cut score).





MODULE: Achievement																		
															2019			
	% Tested 2019-2020	In Need of Support	Close	Ready	Exceeding	Ready or Exceeding	In Need of Support	Close	Ready	Exceeding	Ready or Exceeding	State Avg Ready or Exceeding	In Need of Support	Close	Ready	Exceeding	Ready or Exceeding	State Avg Ready or Exceeding
All Grades All Students Red	ading																	
All Students Percentage of Students	cv						17.10	23.99	31.34	27.57	58.92	41.27	cv	cv	cv	cv	cv	cv
3rd Grade English Languag	e Arts (ELA)																	
All Students Percentage of Students	cv	12.95	21.58	34.53	30.94	65.47	17.73	16.31	18.44	47.52	65.96	41.00	cv	cv	cv	cv	cv	cv
All Students Number of Students		18	30	48	43	91	25	23	26	67	93		cv	cv	cv	cv	cv	
African American	cv	N<10	N<10	N<10	N<10	N<10							cv	cv	cv	cv	cv	cv
Hispanic	cv	RV	RV	35.71	28.57	64.29	RV	RV	10.00	40.00	50.00	34.25	cv	cv	cv	cv	cv	cv
Caucasian	cv	12.82	21.37	33.33	32.48	65.81	17.69	14.62	19.23	48.46	67.69	48.23	cv	cv	cv	cv	cv	cv
Economically Disadvantaged	cv	15.58	23.38	37.66	23.38	61.04	30.77	RV	RV	40.00	53.85	32.57	cv	cv	cv	cv	cv	cv
Non-Economically Disadvantaged	cv	RV	RV	30.65	40.32	70.97	RV	RV	22.37	53.95	76.32	59.50	cv	cv	cv	cv	cv	cv
Students with Disabilities	cv	44.00	RV	RV	24.00	44.00	RV	RV	<5%	21.74	26.09	14.51	cv	cv	cv	cv	cv	cv
Students without Disabilities	cv	RV	RV	37.72	32.46	70.18	RV	RV	21.19	52.54	73.73	45.59	cv	cv	cv	cv	cv	cv
Students with the most significant cognitive	e disabilities who take	e an alternate asses	ssment: Number (Pe	ercent)		RV (RV %)						RV (RV %)						CV (CV %)
Current English Learners (EL)	cv	RV	RV	46.15	23.08	69.23	N<10	N<10	N<10	N<10	N<10	33.45	cv	CV	cv	cv	cv	cv
Non-English Learners (includes Former EL Monitored 1-4 years)	cv	14.29	20.63	33.33	31.75	65.08	16.67	15.15	18.94	49.24	68.18	42.09	cv	cv	cv	cv	cv	cv
Former English Learner (Monitored 1-4 years)	cv						N<10	N<10	N<10	N<10	N<10	72.10	cv	cv	cv	cv	cv	cv
Recently Arrived English Learners (RAEL) Ex	cluded from Account	tability Indicators: N	lumber (Percent)			RV (RV %)						RV (RV %)						(%)
Homeless	cv	RV	RV	37.50	18.75	56.25	N<10	N<10	N<10	N<10	N<10	28.14	cv	cv	cv	cv	cv	cv
Children in Foster Care	cv												cv	cv	cv	cv	cv	cv
Children with Parent that is Military Connected	cv												cv	cv	cv	cv	cv	cv
Gifted and Talented	cv												cv	cv	cv	cv	cv	cv
Female Students	cv	RV	RV	28.57	34.92	63.49	RV	RV	19.12	48.53	67.65	46.06	cv	cv	cv	cv	cv	cv
Male Students	cv	15.79	17.11	39.47	27.63	67.11	21.92	13.70	17.81	46.58	64.38	36.21	cv	cv	cv	cv	cv	cv
Migrant	cv						N<10	N<10	N<10	N<10	N<10	24.17	cv	cv	cv	cv	cv	cv

N<10 is shown instead of a value if there are fewer than ten students is a subgroup. RV is Restricted Value. RV is used instead of a value so that information identifiable for individual students will not be shown.



MODULE: Achievement		le .					1						,					
															2019			
	% Tested 2019-2020	In Need of Support	Close	Ready	Exceeding	Ready or Exceeding	In Need of Support	Close	Ready	Exceeding	Ready or Exceeding	State Avg Ready or Exceeding	In Need of Support	Close	Ready	Exceeding	Ready or Exceeding	State Avg Ready or Exceeding
3rd Grade Mathematics																		
All Students Percentage of Students	cv	RV	RV	30.94	47.48	78.42	RV	RV	31.91	57.45	89.36	61.47	cv	cv	cv	cv	cv	cv
All Students Number of Students		RV	RV	43	66	109	RV	RV	45	81	126		cv	cv	cv	cv	cv	
African American	cv	N<10	N<10	N<10	N<10	N<10							cv	cv	cv	cv	cv	cv
Hispanic	cv	RV	RV	50.00	35.71	85.71	RV	RV	40.00	50.00	90.00	54.19	cv	cv	cv	cv	cv	cv
Caucasian	cv	RV	RV	28.21	49.57	77.78	RV	RV	30.77	58.46	89.23	69.28	cv	cv	cv	cv	cv	cv
Economically Disadvantaged	cv	RV	RV	35.06	41.56	76.62	RV	RV	32.31	47.69	80.00	53.69	cv	cv	cv	cv	cv	cv
Non-Economically Disadvantaged	cv	RV	RV	25.81	54.84	80.65	RV	RV	31.58	65.79	>95%	78.53	cv	cv	cv	cv	cv	cv
Students with Disabilities	cv	RV	RV	16.00	36.00	52.00	43.48	RV	RV	21.74	43.48	24.28	cv	cv	cv	cv	cv	cv
Students without Disabilities	cv	RV	RV	34.21	50.00	84.21	RV	RV	33.90	64.41	>95%	67.92	cv	CV	cv	cv	cv	cv
Students with the most significant cognitive	disabilities who tak	e an alternate asses	ssment: Number (Pe	ercent)		RV (RV %)						RV (RV %)						CV (CV %)
Current English Learners (EL)	cv	RV	RV	46.15	46.15	92.31	N<10	N<10	N<10	N<10	N<10	53.06	cv	cv	cv	cv	cv	cv
Non-English Learners (includes Former EL Monitored 1-4 years)	cv	RV	RV	29.37	47.62	76.98	RV	RV	30.30	59.09	89.39	62.68	cv	cv	cv	cv	cv	cv
Former English Learner (Monitored 1-4 years)	cv						N<10	N<10	N<10	N<10	N<10	89.60	cv	cv	cv	cv	cv	cv
Recently Arrived English Learners (RAEL) Exc	luded from Accoun	tability Indicators: N	lumber (Percent)			RV (RV %)						RV (RV %)						(%)
Homeless	cv	RV	RV	37.50	37.50	75.00	N<10	N<10	N<10	N<10	N<10	47.87	cv	cv	cv	cv	cv	cv
Children in Foster Care	cv												cv	cv	cv	cv	cv	cv
Children with Parent that is Military Connected	cv												cv	cv	cv	cv	cv	cv
Gifted and Talented	cv												cv	cv	cv	cv	cv	cv
Female Students	cv	RV	RV	23.81	49.21	73.02	RV	RV	38.24	55.88	94.12	62.75	cv	cv	cv	cv	cv	cv
Male Students	cv	RV	RV	36.84	46.05	82.89	RV	RV	26.03	58.90	84.93	60.26	cv	cv	cv	cv	cv	cv
Migrant	cv						N<10	N<10	N<10	N<10	N<10	44.70	cv	cv	cv	cv	cv	cv

N < 10 is shown instead of a value if there are fewer than ten students is a subgroup. RV is Restricted Value. RV is used instead of a value so that information identifiable for individual students will not be shown.



MODULE: Achievement													,					
															2019			
	% Tested 2019-2020	In Need of Support	Close	Ready	Exceeding	Ready or Exceeding	In Need of Support	Close	Ready	Exceeding	Ready or Exceeding	State Avg Ready or Exceeding	In Need of Support	Close	Ready	Exceeding	Ready or Exceeding	State Avg Ready or Exceeding
3rd Grade Science																		
All Students Percentage of Students	cv	18.25	20.44	24.09	37.23	61.31	17.02	17.02	18.44	47.52	65.96	39.11	cv	cv	cv	cv	cv	cv
All Students Number of Students		25	28	33	51	84	24	24	26	67	93		cv	cv	cv	cv	cv	
African American	cv	N<10	N<10	N<10	N<10	N<10							cv	cv	cv	cv	cv	cv
Hispanic	cv	RV	RV	35.71	28.57	64.29	RV	RV	10.00	30.00	40.00	29.68	cv	cv	cv	cv	cv	cv
Caucasian	cv	16.52	20.87	24.35	38.26	62.61	15.38	16.92	18.46	49.23	67.69	48.17	cv	cv	cv	cv	cv	cv
Economically Disadvantaged	cv	21.33	26.67	25.33	26.67	52.00	30.77	18.46	16.92	33.85	50.77	30.43	cv	cv	cv	cv	cv	cv
Non-Economically Disadvantaged	cv	RV	RV	22.58	50.00	72.58	RV	RV	19.74	59.21	78.95	58.17	cv	cv	cv	cv	cv	cv
Students with Disabilities	cv	43.48	RV	RV	17.39	34.78	RV	RV	<5%	26.09	30.43	14.16	cv	cv	cv	cv	cv	cv
Students without Disabilities	cv	13.16	20.18	25.44	41.23	66.67	8.47	18.64	21.19	51.69	72.88	43.44	cv	cv	cv	cv	cv	cv
Students with the most significant cognitive	disabilities who tak	e an alternate asses	ssment: Number (Pe	ercent)		RV (RV %)						RV (RV %)						CV (CV %)
Current English Learners (EL)	cv	RV	RV	38.46	23.08	61.54	N<10	N<10	N<10	N<10	N<10	28.20	cv	cv	cv	cv	cv	cv
Non-English Learners (includes Former EL Monitored 1-4 years)	cv	18.55	20.16	22.58	38.71	61.29	14.39	16.67	18.94	50.00	68.94	40.69	cv	cv	cv	cv	cv	cv
Former English Learner (Monitored 1-4 years)	cv						N<10	N<10	N<10	N<10	N<10	63.79	cv	cv	cv	cv	cv	cv
Recently Arrived English Learners (RAEL) Exc	luded from Account	tability Indicators: N	umber (Percent)			RV (RV %)						RV (RV %)						(%)
Homeless	cv	RV	RV	26.67	33.33	60.00	N<10	N<10	N<10	N<10	N<10	25.85	cv	cv	cv	cv	cv	cv
Children in Foster Care	cv												cv	cv	cv	cv	cv	cv
Children with Parent that is Military Connected	cv												cv	cv	cv	cv	cv	cv
Gifted and Talented	cv												cv	cv	cv	cv	cv	cv
Female Students	cv	19.05	26.98	17.46	36.51	53.97	RV	RV	25.00	47.06	72.06	38.62	cv	cv	cv	cv	cv	cv
Male Students	cv	17.57	14.86	29.73	37.84	67.57	20.55	RV	RV	47.95	60.27	39.57	cv	cv	cv	cv	cv	cv
Migrant	cv						N<10	N<10	N<10	N<10	N<10	22.85	cv	cv	cv	cv	cv	cv

N<10 is shown instead of a value if there are fewer than ten students is a subgroup. RV is Restricted Value. RV is used instead of a value so that information identifiable for individual students will not be shown.




															2019	9-2020		
	% Tested 2019-2020	In Need of Support	Close	Ready	Exceeding	Ready or Exceeding	In Need of Support	Close	Ready	Exceeding	Ready or Exceeding	State Avg Ready or Exceeding	In Need of Support	Close	Ready	Exceeding	Ready or Exceeding	State Av Ready o Exceeding
lth Grade English Language	Arts (ELA)																	
All Students Percentage of Students	cv	25.35	16.90	28.17	29.58	57.75	19.58	21.68	24.48	34.27	58.74	44.98	cv	cv	cv	cv	cv	cv
All Students Number of Students		36	24	40	42	82	28	31	35	49	84		cv	cv	cv	cv	cv	
African American	cv						N<10	N<10	N<10	N<10	N<10	27.02	cv	cv	cv	cv	cv	cv
Hispanic	cv	RV	RV	38.46	23.08	61.54	RV	RV	14.29	28.57	42.86	36.26	cv	cv	cv	cv	cv	cv
Caucasian	cv	25.20	17.32	27.56	29.92	57.48	18.85	21.31	23.77	36.07	59.84	52.79	cv	cv	cv	cv	cv	cv
Economically Disadvantaged	cv	30.51	16.95	33.90	18.64	52.54	29.41	25.00	19.12	26.47	45.59	35.92	cv	cv	cv	cv	cv	cv
Non-Economically Disadvantaged	cv	21.69	16.87	24.10	37.35	61.45	RV	RV	29.33	41.33	70.67	64.30	cv	cv	cv	cv	cv	cv
Students with Disabilities	cv	RV	RV	<5%	10.71	14.29	64.52	RV	RV	6.45	19.35	13.41	cv	cv	cv	cv	cv	cv
Students without Disabilities	cv	12.28	19.30	34.21	34.21	68.42	RV	RV	27.68	41.96	69.64	50.44	cv	cv	cv	cv	cv	cv
Students with the most significant cognitive d	isabilities who take	e an alternate asses	sment: Number (Pe	rcent)		RV (RV %)						RV (RV %)						CV (CV
Current English Learners (EL)	cv	N<10	N<10	N<10	N<10	N<10	RV	RV	21.43	28.57	50.00	33.78	cv	cv	cv	cv	cv	cv
Non-English Learners (includes Former EL Monitored 1-4 years)	cv	23.53	17.65	27.94	30.88	58.82	20.16	20.16	24.81	34.88	59.69	46.57	cv	cv	cv	cv	cv	cv
Former English Learner (Monitored 1-4 years)	cv						N<10	N<10	N<10	N<10	N<10	71.49	cv	cv	cv	cv	cv	cv
Recently Arrived English Learners (RAEL) Excl	uded from Account	ability Indicators: N	umber (Percent)			RV (RV %)						RV (RV %)						(
Homeless	cv	N<10	N<10	N<10	N<10	N<10	RV	RV	8.33	25.00	33.33	30.47	cv	cv	cv	cv	cv	cv
Children in Foster Care	cv												CV	cv	cv	cv	cv	cv
Children with Parent that is Military Connected	cv	N<10	N<10	N<10	N<10	N<10							cv	cv	cv	cv	cv	cv
Gifted and Talented	cv	RV	RV	5.88	94.12	>95%	N<10	N<10	N<10	N<10	N<10	91.19	cv	cv	cv	cv	cv	cv
emale Students	cv	21.05	14.47	31.58	32.89	64.47	18.57	17.14	22.86	41.43	64.29	50.06	cv	cv	cv	cv	cv	cv
Male Students	cv	30.30	19.70	24.24	25.76	50.00	20.55	26.03	26.03	27.40	53.42	40.24	CV	cv	cv	cv	cv	cv
Migrant	cv	N<10	N<10	N<10	N<10	N<10							CV	cv	cv	cv	cv	cv

N<10 is shown instead of a value if there are fewer than ten students is a subgroup. RV is Restricted Value. RV is used instead of a value so that information identifiable for individual students will not be shown.



MODULE: Achievement																		
															2019	9-2020		
	% Tested 2019-2020	In Need of Support	Close	Ready	Exceeding	Ready or Exceeding	In Need of Support	Close	Ready	Exceeding	Ready or Exceeding	State Avg Ready or Exceeding	In Need of Support	Close	Ready	Exceeding	Ready or Exceeding	State Avg Ready or Exceeding
4th Grade Mathematics																		
All Students Percentage of Students	cv	RV	RV	41.55	39.44	80.99	RV	RV	41.26	35.66	76.92	53.37	cv	cv	cv	cv	cv	cv
All Students Number of Students		RV	RV	59	56	115	RV	RV	59	51	110		cv	cv	cv	cv	cv	
African American	cv						N<10	N<10	N<10	N<10	N<10	30.31	cv	cv	cv	cv	cv	cv
Hispanic	cv	RV	RV	53.85	30.77	84.62	RV	RV	42.86	28.57	71.43	50.45	cv	cv	cv	cv	cv	cv
Caucasian	cv	RV	RV	40.16	40.94	81.10	RV	RV	40.16	36.89	77.05	61.45	cv	cv	cv	cv	cv	cv
Economically Disadvantaged	cv	RV	RV	52.54	25.42	77.97	RV	RV	38.24	29.41	67.65	45.01	cv	cv	cv	cv	cv	cv
Non-Economically Disadvantaged	cv	RV	RV	33.73	49.40	83.13	RV	RV	44.00	41.33	85.33	71.21	cv	cv	cv	cv	cv	cv
Students with Disabilities	cv	RV	42.86	RV	14.29	39.29	RV	48.39	RV	16.13	32.26	20.00	cv	cv	cv	cv	cv	cv
Students without Disabilities	CV	RV	RV	45.61	45.61	91.23	RV	RV	48.21	41.07	89.29	59.15	cv	cv	cv	cv	cv	cv
Students with the most significant cognitive	disabilities who tak	e an alternate asse:	ssment: Number (Pe	ercent)		RV (RV %)						RV (RV %)						CV (CV %)
Current English Learners (EL)	cv	N<10	N<10	N<10	N<10	N<10	RV	RV	57.14	21.43	78.57	49.98	cv	cv	cv	cv	cv	cv
Non-English Learners (includes Former EL Monitored 1-4 years)	cv	RV	RV	41.91	40.44	82.35	RV	RV	39.53	37.21	76.74	53.85	cv	cv	cv	cv	cv	cv
Former English Learner (Monitored 1-4 years)	cv						N<10	N<10	N<10	N<10	N<10	79.88	cv	cv	cv	cv	cv	cv
Recently Arrived English Learners (RAEL) Exc	luded from Accoun	tability Indicators: N	lumber (Percent)			RV (RV %)						RV (RV %)						(%)
Homeless	cv	N<10	N<10	N<10	N<10	N<10	RV	RV	25.00	33.33	58.33	37.75	cv	cv	cv	cv	cv	cv
Children in Foster Care	CV												CV	cv	cv	cv	cv	cv
Children with Parent that is Military Connected	cv	N<10	N<10	N<10	N<10	N<10							cv	cv	cv	cv	cv	cv
Gifted and Talented	cv	RV	RV	23.53	76.47	>95%	N<10	N<10	N<10	N<10	N<10	92.26	cv	cv	cv	cv	cv	cv
Female Students	cv	RV	RV	46.05	38.16	84.21	RV	RV	41.43	30.00	71.43	53.08	cv	cv	cv	cv	cv	cv
Male Students	cv	RV	RV	36.36	40.91	77.27	RV	RV	41.10	41.10	82.19	53.64	cv	cv	cv	cv	cv	cv
Migrant	cv	N<10	N<10	N<10	N<10	N<10							cv	cv	cv	cv	cv	cv

N<10 is shown instead of a value if there are fewer than ten students is a subgroup. RV is Restricted Value. RV is used instead of a value so that information identifiable for individual students will not be shown.





MODULE: Achievement													,					
															2019			
	% Tested 2019-2020	In Need of Support	Close	Ready	Exceeding	Ready or Exceeding	In Need of Support	Close	Ready	Exceeding	Ready or Exceeding	State Avg Ready or Exceeding	in Need of Support	Close	Ready	Exceeding	Ready or Exceeding	State Avg Ready or Exceeding
4th Grade Science																		
All Students Percentage of Students	cv	18.57	22.86	24.29	34.29	58.57	20.28	18.18	34.97	26.57	61.54	41.97	cv	cv	cv	cv	cv	cv
All Students Number of Students		26	32	34	48	82	29	26	50	38	88		cv	cv	cv	cv	cv	
African American	cv						N<10	N<10	N<10	N<10	N<10	21.29	cv	cv	cv	cv	cv	cv
Hispanic	cv	RV	RV	23.08	30.77	53.85	RV	RV	35.71	7.14	42.86	33.93	cv	cv	cv	cv	cv	C۷
Caucasian	cv	18.40	22.40	24.80	34.40	59.20	18.85	17.21	36.07	27.87	63.93	50.74	cv	cv	cv	cv	cv	cv
Economically Disadvantaged	cv	25.42	32.20	20.34	22.03	42.37	29.41	20.59	29.41	20.59	50.00	33.20	cv	cv	cv	cv	cv	cv
Non-Economically Disadvantaged	cv	13.58	16.05	27.16	43.21	70.37	RV	RV	40.00	32.00	72.00	60.68	cv	cv	cv	cv	cv	cv
Students with Disabilities	cv	61.54	RV	RV	15.38	26.92	48.39	RV	RV	6.45	29.03	13.55	cv	cv	cv	cv	cv	cv
Students without Disabilities	cv	8.77	25.44	27.19	38.60	65.79	12.50	16.96	38.39	32.14	70.54	46.89	cv	cv	cv	cv	cv	cv
Students with the most significant cognitive of	disabilities who tak	e an alternate asses	ssment: Number (Pe	ercent)		RV (RV %)						RV (RV %)						CV (CV %)
Current English Learners (EL)	cv	N<10	N<10	N<10	N<10	N<10	RV	RV	28.57	28.57	57.14	31.32	cv	cv	cv	cv	cv	cv
Non-English Learners (includes Former EL Monitored 1-4 years)	cv	17.16	21.64	25.37	35.82	61.19	20.16	17.83	35.66	26.36	62.02	43.48	cv	cv	cv	cv	cv	cv
Former English Learner (Monitored 1-4 years)	cv						N<10	N<10	N<10	N<10	N<10	61.69	cv	cv	cv	cv	cv	cv
Recently Arrived English Learners (RAEL) Exc	luded from Account	tability Indicators: N	lumber (Percent)			RV (RV %)						RV (RV %)						(%)
Homeless	cv	N<10	N<10	N<10	N<10	N<10	RV	RV	8.33	25.00	33.33	29.28	cv	cv	cv	cv	cv	cv
Children in Foster Care	cv												cv	cv	cv	cv	cv	cv
Children with Parent that is Military Connected	cv	N<10	N<10	N<10	N<10	N<10							cv	cv	cv	cv	cv	cv
Gifted and Talented	cv	RV	RV	17.65	82.35	>95%	N<10	N<10	N<10	N<10	N<10	88.18	cv	cv	cv	cv	cv	cv
Female Students	cv	18.42	21.05	26.32	34.21	60.53	18.57	22.86	34.29	24.29	58.57	41.26	cv	cv	cv	cv	cv	cv
Male Students	cv	18.75	25.00	21.88	34.38	56.25	21.92	13.70	35.62	28.77	64.38	42.63	cv	cv	cv	cv	cv	cv
Migrant	cv	N<10	N<10	N<10	N<10	N<10							cv	cv	cv	cv	cv	cv

N<10 is shown instead of a value if there are fewer than ten students is a subgroup. RV is Restricted Value. RV is used instead of a value so that information identifiable for individual students will not be shown.



				2017-2018					2018	-2019					2010	9-2020		
				2017-2010						-1010						y-1010		
	% Tested 2019-2020	In Need of Support	Close	Ready	Exceeding	Ready or Exceeding	In Need of Support	Close	Ready	Exceeding	Ready or Exceeding	State Avg Ready or Exceeding	In Need of Support	Close	Ready	Exceeding	Ready or Exceeding	State A Ready Exceedi
ith Grade English Language	Arts (ELA)																	
All Students Percentage of Students	cv	13.39	22.05	36.22	28.35	64.57	19.75	15.29	31.85	33.12	64.97	44.42	cv	cv	cv	cv	cv	cv
All Students Number of Students		17	28	46	36	82	31	24	50	52	102		cv	cv	cv	cv	cv	
African American	cv	N<10	N<10	N<10	N<10	N<10							cv	cv	cv	cv	cv	cv
Hispanic	cv	RV	RV	15.38	38.46	53.85	RV	RV	58.33	25.00	83.33	38.79	cv	cv	cv	cv	cv	cv
Caucasian	cv	11.32	23.58	38.68	26.42	65.09	20.28	16.08	29.37	34.27	63.64	52.14	cv	cv	cv	cv	cv	cv
Economically Disadvantaged	cv	RV	26.92	RV	32.69	57.69	23.08	16.92	41.54	18.46	60.00	34.87	cv	cv	cv	cv	cv	cv
Non-Economically Disadvantaged	cv	RV	RV	44.00	25.33	69.33	17.39	14.13	25.00	43.48	68.48	64.36	cv	cv	cv	cv	cv	cv
Students with Disabilities	cv	RV	RV	18.18	13.64	31.82	66.67	RV	RV	6.67	16.67	11.12	cv	cv	cv	cv	cv	cv
Students without Disabilities	cv	RV	RV	40.00	31.43	71.43	8.66	14.96	37.01	39.37	76.38	49.74	cv	cv	cv	cv	cv	cv
Students with the most significant cognitive di	sabilities who take	e an alternate asses	sment: Number (Pe	ercent)		RV (RV %)						RV (RV %)						CV (CV
Current English Learners (EL)	cv	N<10	N<10	N<10	N<10	N<10	N<10	N<10	N<10	N<10	N<10	35.87	cv	cv	cv	cv	cv	cv
Non-English Learners (includes Former EL Monitored 1-4 years)	cv	13.22	20.66	37.19	28.93	66.12	19.61	15.69	30.72	33.99	64.71	45.53	cv	cv	cv	cv	cv	cv
Former English Learner (Monitored 1-4 years)	cv						N<10	N<10	N<10	N<10	N<10	67.64	cv	cv	cv	cv	cv	cv
Recently Arrived English Learners (RAEL) Exclu	ided from Account	ability Indicators: N	umber (Percent)			RV (RV %)						RV (RV %)						(
Homeless	cv	N<10	N<10	N<10	N<10	N<10	RV	RV	30.00	30.00	60.00	29.55	cv	cv	cv	cv	cv	cv
Children in Foster Care	cv												cv	cv	cv	cv	cv	cv
Children with Parent that is Military Connected	cv	N<10	N<10	N<10	N<10	N<10	N<10	N<10	N<10	N<10	N<10	54.48	cv	cv	cv	cv	cv	cv
Gifted and Talented	cv	RV	RV	16.67	83.33	>95%	RV	RV	9.09	90.91	>95%	89.86	cv	cv	cv	cv	cv	cv
Female Students	cv	RV	RV	41.54	26.15	67.69	RV	RV	38.55	36.14	74.70	50.99	cv	cv	cv	cv	cv	cv
Male Students	cv	19.35	19.35	30.65	30.65	61.29	25.68	20.27	24.32	29.73	54.05	38.12	CV	cv	cv	cv	cv	cv
Migrant	cv	N<10	N<10	N<10	N<10	N<10	N<10	N<10	N<10	N<10	N<10	23.40	CV	cv	cv	CV	cv	cv

CV is shown instead of a value because ACT Aspire and Dynamic Learning Maps assessments were not given in school year 2019-2020 due to the COVID-19 outbreak.

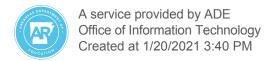


MODULE: Achievement		V.											-					
															2019			
	% Tested 2019-2020	In Need of Support	Close	Ready	Exceeding	Ready or Exceeding	In Need of Support	Close	Ready	Exceeding	Ready or Exceeding	State Avg Ready or Exceeding	In Need of Support	Close	Ready	Exceeding	Ready or Exceeding	State Avg Ready or Exceeding
5th Grade Mathematics																		
All Students Percentage of Students	cv	RV	RV	59.06	30.71	89.76	RV	RV	49.68	24.84	74.52	48.82	cv	cv	cv	cv	cv	cv
All Students Number of Students		RV	RV	75	39	114	RV	RV	78	39	117		cv	cv	cv	cv	cv	
African American	cv	N<10	N<10	N<10	N<10	N<10							cv	cv	cv	cv	cv	cv
Hispanic	cv	RV	RV	46.15	46.15	92.31	RV	RV	83.33	8.33	91.67	44.97	cv	cv	CV	cv	cv	cv
Caucasian	cv	RV	RV	60.38	30.19	90.57	RV	RV	46.85	26.57	73.43	57.29	cv	cv	cv	cv	cv	cv
Economically Disadvantaged	cv	RV	RV	51.92	38.46	90.38	RV	27.69	53.85	RV	69.23	39.40	cv	cv	cv	cv	cv	cv
Non-Economically Disadvantaged	cv	RV	RV	64.00	25.33	89.33	RV	RV	46.74	31.52	78.26	68.49	cv	cv	cv	cv	cv	cv
Students with Disabilities	cv	RV	RV	36.36	27.27	63.64	RV	RV	13.33	6.67	20.00	12.66	cv	cv	cv	cv	cv	cv
Students without Disabilities	cv	RV	RV	63.81	31.43	>95%	RV	RV	58.27	29.13	87.40	54.60	cv	cv	cv	cv	cv	cv
Students with the most significant cognitive	disabilities who tak	e an alternate asses	ssment: Number (Pe	ercent)		RV (RV %)						RV (RV %)						CV (CV %)
Current English Learners (EL)	cv	N<10	N<10	N<10	N<10	N<10	N<10	N<10	N<10	N<10	N<10	42.92	cv	cv	cv	cv	cv	cv
Non-English Learners (includes Former EL Monitored 1-4 years)	cv	RV	RV	58.68	30.58	89.26	RV	RV	49.02	25.49	74.51	49.58	cv	cv	cv	cv	cv	cv
Former English Learner (Monitored 1-4 years)	cv						N<10	N<10	N<10	N<10	N<10	74.01	cv	cv	cv	cv	cv	cv
Recently Arrived English Learners (RAEL) Ex-	cluded from Accoun	tability Indicators: N	lumber (Percent)			RV (RV %)						RV (RV %)						(%)
Homeless	cv	N<10	N<10	N<10	N<10	N<10	RV	RV	40.00	20.00	60.00	33.02	cv	cv	cv	cv	cv	cv
Children in Foster Care	cv												cv	cv	cv	cv	cv	cv
Children with Parent that is Military Connected	cv	N<10	N<10	N<10	N<10	N<10	N<10	N<10	N<10	N<10	N<10	62.15	cv	cv	cv	cv	cv	cv
Gifted and Talented	cv	RV	RV	16.67	83.33	>95%	RV	RV	13.64	86.36	>95%	89.56	cv	cv	cv	cv	cv	cv
Female Students	cv	RV	RV	60.00	32.31	92.31	RV	RV	57.83	20.48	78.31	49.75	cv	cv	cv	cv	cv	cv
Male Students	cv	RV	RV	58.06	29.03	87.10	RV	RV	40.54	29.73	70.27	47.92	cv	cv	cv	cv	cv	cv
Migrant	cv	N<10	N<10	N<10	N<10	N<10	N<10	N<10	N<10	N<10	N<10	35.82	cv	cv	CV	cv	cv	cv

N<10 is shown instead of a value if there are fewer than ten students is a subgroup. RV is Restricted Value. RV is used instead of a value so that information identifiable for individual students will not be shown.



MODULE: Achievement													·					
															2019			
	% Tested 2019-2020	In Need of Support	Close	Ready	Exceeding	Ready or Exceeding	In Need of Support	Close	Ready	Exceeding	Ready or Exceeding	State Avg Ready or Exceeding	In Need of Support	Close	Ready	Exceeding	Ready or Exceeding	State Avg Ready or Exceeding
5th Grade Science																		
All Students Percentage of Students	cv	15.75	22.05	31.50	30.71	62.20	16.56	24.20	36.31	22.93	59.24	40.46	cv	cv	cv	cv	cv	cv
All Students Number of Students		20	28	40	39	79	26	38	57	36	93		cv	cv	cv	cv	cv	
African American	cv	N<10	N<10	N<10	N<10	N<10							cv	cv	cv	cv	cv	cv
Hispanic	cv	RV	RV	38.46	23.08	61.54	RV	RV	33.33	25.00	58.33	33.35	cv	cv	cv	cv	cv	cv
Caucasian	cv	15.09	20.75	31.13	33.02	64.15	16.78	23.78	36.36	23.08	59.44	49.72	cv	cv	cv	cv	cv	cv
Economically Disadvantaged	cv	21.15	21.15	30.77	26.92	57.69	RV	29.23	32.31	RV	46.15	30.93	cv	cv	cv	cv	cv	cv
Non-Economically Disadvantaged	cv	RV	RV	32.00	33.33	65.33	10.87	20.65	39.13	29.35	68.48	60.36	cv	cv	cv	cv	cv	cv
Students with Disabilities	cv	RV	RV	13.64	<5%	18.18	40.00	33.33	RV	RV	26.67	12.09	cv	cv	cv	cv	cv	cv
Students without Disabilities	cv	RV	RV	35.24	36.19	71.43	11.02	22.05	40.16	26.77	66.93	44.99	cv	cv	cv	cv	cv	cv
Students with the most significant cognitive	disabilities who tak	e an alternate asses	ssment: Number (Pe	ercent)		RV (RV %)						RV (RV %)						CV (CV %)
Current English Learners (EL)	cv	N<10	N<10	N<10	N<10	N<10	N<10	N<10	N<10	N<10	N<10	30.39	cv	cv	cv	cv	cv	cv
Non-English Learners (includes Former EL Monitored 1-4 years)	cv	16.53	20.66	31.40	31.40	62.81	16.34	23.53	36.60	23.53	60.13	41.77	cv	cv	cv	cv	cv	cv
Former English Learner (Monitored 1-4 years)	cv						N<10	N<10	N<10	N<10	N<10	54.08	cv	cv	cv	cv	cv	cv
Recently Arrived English Learners (RAEL) Exc	luded from Accoun	tability Indicators: N	lumber (Percent)			RV (RV %)						RV (RV %)						(%)
Homeless	cv	N<10	N<10	N<10	N<10	N<10	RV	RV	20.00	20.00	40.00	27.13	cv	cv	cv	cv	cv	cv
Children in Foster Care	cv												cv	cv	cv	cv	cv	cv
Children with Parent that is Military Connected	cv	N<10	N<10	N<10	N<10	N<10	N<10	N<10	N<10	N<10	N<10	50.64	cv	cv	cv	cv	cv	cv
Gifted and Talented	cv	RV	RV	25.00	75.00	>95%	RV	RV	13.64	86.36	>95%	86.11	cv	cv	cv	cv	cv	cv
Female Students	cv	15.38	21.54	30.77	32.31	63.08	14.46	22.89	42.17	20.48	62.65	39.93	cv	cv	cv	cv	cv	cv
Male Students	cv	16.13	22.58	32.26	29.03	61.29	18.92	25.68	29.73	25.68	55.41	40.96	cv	cv	cv	cv	cv	cv
Migrant	cv	N<10	N<10	N<10	N<10	N<10	N<10	N<10	N<10	N<10	N<10	22.26	CV	cv	cv	cv	cv	cv





				2017-2018					2018	3-2019					2019	-2020		
												C4-4- 4						0
	% Tested 2019-2020	In Need of Support	Close	Ready	Exceeding	Ready or Exceeding	In Need of Support	Close	Ready	Exceeding	Ready or Exceeding	State Avg Ready or Exceeding	In Need of Support	Close	Ready	Exceeding	Ready or Exceeding	State Av Ready of Exceeding
ith Grade English Language	Arts (ELA)																	
All Students Percentage of Students	cv	11.92	15.23	29.14	43.71	72.85	8.96	13.43	35.82	41.79	77.61	46.13	cv	cv	cv	cv	cv	cv
All Students Number of Students		18	23	44	66	110	12	18	48	56	104		cv	cv	cv	cv	cv	
African American	cv	N<10	N<10	N<10	N<10	N<10	N<10	N<10	N<10	N<10	N<10	24.73	cv	cv	cv	cv	cv	cv
Hispanic	cv	N<10	N<10	N<10	N<10	N<10	RV	RV	23.08	46.15	69.23	39.28	cv	cv	cv	cv	cv	cv
Caucasian	cv	10.22	15.33	29.20	45.26	74.45	8.85	11.50	38.05	41.59	79.65	54.69	cv	cv	cv	cv	cv	cv
Economically Disadvantaged	cv	20.00	15.38	27.69	36.92	64.62	RV	RV	30.00	42.00	72.00	36.16	cv	cv	cv	cv	cv	cv
Non-Economically Disadvantaged	cv	RV	RV	30.23	48.84	79.07	RV	RV	39.29	41.67	80.95	65.70	cv	cv	cv	cv	cv	cv
Students with Disabilities	cv	60.00	RV	RV	12.00	16.00	RV	RV	28.57	9.52	38.10	11.37	cv	cv	cv	cv	cv	cv
Students without Disabilities	cv	RV	RV	34.13	50.00	84.13	RV	RV	37.17	47.79	84.96	51.59	cv	cv	cv	cv	cv	CV
Students with the most significant cognitive d	isabilities who take	e an alternate asses	sment: Number (Pe	rcent)		RV (RV %)						RV (RV %)						CV (CV
Current English Learners (EL)	cv	N<10	N<10	N<10	N<10	N<10	N<10	N<10	N<10	N<10	N<10	33.99	cv	cv	cv	cv	cv	cv
Non-English Learners (includes Former EL Monitored 1-4 years)	cv	10.74	15.44	29.53	44.30	73.83	9.45	11.81	35.43	43.31	78.74	47.68	cv	cv	cv	cv	cv	cv
Former English Learner (Monitored 1-4 years)	cv						N<10	N<10	N<10	N<10	N<10	64.19	cv	cv	cv	cv	cv	cv
Recently Arrived English Learners (RAEL) Excl	uded from Account	ability Indicators: N	umber (Percent)			RV (RV %)						RV (RV %)						(
Homeless	cv	N<10	N<10	N<10	N<10	N<10	N<10	N<10	N<10	N<10	N<10	30.30	cv	cv	cv	cv	cv	cv
Children in Foster Care	cv												cv	cv	cv	cv	cv	cv
Children with Parent that is Military Connected	cv	N<10	N<10	N<10	N<10	N<10	N<10	N<10	N<10	N<10	N<10	62.61	cv	cv	cv	cv	cv	cv
Gifted and Talented	cv	RV	RV	22.22	77.78	>95%	RV	RV	5.26	94.74	>95%	91.31	cv	cv	cv	cv	cv	cv
emale Students	cv	RV	RV	28.38	51.35	79.73	RV	RV	36.36	46.97	83.33	52.40	cv	cv	cv	cv	cv	cv
Male Students	cv	18.18	15.58	29.87	36.36	66.23	RV	RV	35.29	36.76	72.06	40.14	cv	cv	cv	cv	cv	cv
Migrant	CV	N<10	N<10	N<10	N<10	N<10	N<10	N<10	N<10	N<10	N<10	23.05	CV	cv	CV	cv	cv	cv

N<10 is shown instead of a value if there are fewer than ten students is a subgroup. RV is Restricted Value. RV is used instead of a value so that information identifiable for individual students will not be shown.



MODULE: Achievement		,																
									2018						2019	-2020		
	% Tested 2019-2020	In Need of Support	Close	Ready	Exceeding	Ready or Exceeding	In Need of Support	Close	Ready	Exceeding	Ready or Exceeding	State Avg Ready or Exceeding	In Need of Support	Close	Ready	Exceeding	Ready or Exceeding	State Avg Ready or Exceeding
6th Grade Mathematics																		
All Students Percentage of Students	cv	RV	RV	39.07	43.05	82.12	RV	RV	47.76	27.61	75.37	53.22	cv	cv	cv	cv	cv	cv
All Students Number of Students		RV	RV	59	65	124	RV	RV	64	37	101		cv	cv	cv	cv	cv	
African American	cv	N<10	N<10	N<10	N<10	N<10	N<10	N<10	N<10	N<10	N<10	27.74	cv	cv	cv	cv	cv	cv
Hispanic	cv	N<10	N<10	N<10	N<10	N<10	RV	RV	23.08	46.15	69.23	49.31	cv	cv	cv	cv	cv	cv
Caucasian	cv	RV	RV	37.96	44.53	82.48	RV	RV	52.21	25.66	77.88	62.23	cv	cv	cv	cv	cv	cv
Economically Disadvantaged	cv	RV	RV	40.00	35.38	75.38	RV	RV	32.00	34.00	66.00	43.79	cv	cv	cv	cv	cv	cv
Non-Economically Disadvantaged	cv	RV	RV	38.37	48.84	87.21	RV	RV	57.14	23.81	80.95	71.73	cv	cv	cv	cv	cv	cv
Students with Disabilities	cv	RV	40.00	RV	8.00	44.00	RV	RV	9.52	9.52	19.05	15.01	cv	cv	cv	cv	cv	cv
Students without Disabilities	CV	RV	RV	39.68	50.00	89.68	RV	RV	54.87	30.97	85.84	59.24	cv	cv	cv	cv	cv	CV
Students with the most significant cognitive	disabilities who take	e an alternate asses	ssment: Number (Pe	ercent)		RV (RV %)						RV (RV %)						CV (CV %)
Current English Learners (EL)	cv	N<10	N<10	N<10	N<10	N<10	N<10	N<10	N<10	N<10	N<10	46.69	cv	cv	cv	cv	cv	cv
Non-English Learners (includes Former EL Monitored 1-4 years)	cv	RV	RV	38.93	43.62	82.55	RV	RV	49.61	27.56	77.17	54.05	cv	cv	cv	cv	cv	cv
Former English Learner (Monitored 1-4 years)	cv						N<10	N<10	N<10	N<10	N<10	72.24	cv	cv	cv	cv	cv	cv
Recently Arrived English Learners (RAEL) Ex	cluded from Account	ability Indicators: N	lumber (Percent)			RV (RV %)						RV (RV %)						(%)
Homeless	cv	N<10	N<10	N<10	N<10	N<10	N<10	N<10	N<10	N<10	N<10	36.86	cv	cv	cv	cv	cv	cv
Children in Foster Care	cv												cv	cv	cv	cv	cv	cv
Children with Parent that is Military Connected	cv	N<10	N<10	N<10	N<10	N<10	N<10	N<10	N<10	N<10	N<10	73.53	cv	cv	cv	cv	cv	cv
Gifted and Talented	cv	RV	RV	18.52	81.48	>95%	RV	RV	26.32	73.68	>95%	91.43	cv	cv	cv	cv	cv	cv
Female Students	cv	RV	RV	47.30	41.89	89.19	RV	RV	45.45	31.82	77.27	55.38	cv	cv	cv	cv	cv	cv
Male Students	cv	RV	RV	31.17	44.16	75.32	RV	RV	50.00	23.53	73.53	51.16	cv	cv	cv	cv	cv	cv
Migrant	CV	N<10	N<10	N<10	N<10	N<10	N<10	N<10	N<10	N<10	N<10	38.76	cv	CV	CV	cv	cv	CV

N<10 is shown instead of a value if there are fewer than ten students is a subgroup. RV is Restricted Value. RV is used instead of a value so that information identifiable for individual students will not be shown.



				2017-2018					2018	3-2019					2019	9-2020		
	% Tested 2019-2020	In Need of Support	Close	Ready	Exceeding	Ready or Exceeding	In Need of Support	Close	Ready	Exceeding	Ready or Exceeding	State Avg Ready or Exceeding	in Need of Support	Close	Ready	Exceeding	Ready or Exceeding	State Av Ready o Exceedin
6th Grade Science																		
All Students Percentage of Students	cv	18.79	14.09	36.91	30.20	67.11	14.18	17.91	38.81	29.10	67.91	45.57	cv	cv	cv	cv	cv	cv
All Students Number of Students		28	21	55	45	100	19	24	52	39	91		cv	cv	cv	cv	cv	
African American	cv	N<10	N<10	N<10	N<10	N<10	N<10	N<10	N<10	N<10	N<10	20.95	cv	cv	cv	cv	cv	cv
Hispanic	cv	N<10	N<10	N<10	N<10	N<10	RV	RV	23.08	23.08	46.15	37.21	cv	cv	cv	cv	cv	cv
Caucasian	cv	16.30	14.81	38.52	30.37	68.89	10.62	16.81	41.59	30.97	72.57	55.55	cv	cv	cv	cv	cv	cv
Economically Disadvantaged	cv	31.75	RV	36.51	RV	55.56	RV	RV	40.00	26.00	66.00	35.56	cv	cv	cv	cv	cv	cv
Non-Economically Disadvantaged	cv	RV	RV	37.21	38.37	75.58	14.29	16.67	38.10	30.95	69.05	65.20	cv	cv	cv	cv	cv	cv
Students with Disabilities	cv	RV	RV	<5%	<5%	8.70	47.62	RV	RV	14.29	28.57	12.85	cv	cv	cv	cv	cv	cv
Students without Disabilities	cv	8.73	13.49	42.86	34.92	77.78	RV	RV	43.36	31.86	75.22	50.71	cv	cv	cv	cv	cv	cv
Students with the most significant cognitive	disabilities who take	e an alternate asses	sment: Number (Pe	ercent)		RV (RV %)						RV (RV %)						CV (CV %
Current English Learners (EL)	cv	N<10	N<10	N<10	N<10	N<10	N<10	N<10	N<10	N<10	N<10	32.48	cv	cv	cv	cv	cv	cv
Non-English Learners (includes Former EL Monitored 1-4 years)	cv	17.69	14.29	37.41	30.61	68.03	13.39	16.54	39.37	30.71	70.08	47.23	cv	cv	cv	cv	cv	cv
Former English Learner (Monitored 1-4 years)	cv						N<10	N<10	N<10	N<10	N<10	58.14	cv	cv	cv	cv	cv	cv
Recently Arrived English Learners (RAEL) Exc	luded from Account	ability Indicators: N	umber (Percent)			RV (RV %)						RV (RV %)						(%
Homeless	cv	N<10	N<10	N<10	N<10	N<10	N<10	N<10	N<10	N<10	N<10	28.38	cv	cv	cv	cv	cv	cv
Children in Foster Care	cv												cv	cv	cv	cv	cv	cv
Children with Parent that is Military Connected	cv	N<10	N<10	N<10	N<10	N<10	N<10	N<10	N<10	N<10	N<10	65.55	cv	cv	cv	cv	cv	cv
Gifted and Talented	cv	RV	RV	29.63	70.37	>95%	RV	RV	31.58	68.42	>95%	89.55	cv	cv	cv	cv	cv	cv
Female Students	cv	RV	RV	45.21	24.66	69.86	RV	RV	45.45	27.27	72.73	46.39	cv	cv	cv	cv	cv	cv
Male Students	cv	RV	RV	28.95	35.53	64.47	17.65	19.12	32.35	30.88	63.24	44.78	cv	cv	cv	cv	cv	cv
Migrant	cv	N<10	N<10	N<10	N<10	N<10	N<10	N<10	N<10	N<10	N<10	23.35	cv	cv	cv	cv	cv	cv

N<10 is shown instead of a value if there are fewer than ten students is a subgroup. RV is Restricted Value. RV is used instead of a value so that information identifiable for individual students will not be shown.



				2017-2018						-2019					2016	-2020		
				2017-2018					2010	-2013					2013	-2020		
	% Tested 2019-2020	In Need of Support	Close	Ready	Exceeding	Ready or Exceeding	In Need of Support	Close	Ready	Exceeding	Ready or Exceeding	State Avg Ready or Exceeding	In Need of Support	Close	Ready	Exceeding	Ready or Exceeding	State Av Ready of Exceeding
7th Grade English Language	Arts (ELA)																	
All Students Percentage of Students	cv	26.47	18.38	27.94	27.21	55.15	18.42	21.05	26.97	33.55	60.53	46.14	cv	cv	cv	cv	cv	cv
All Students Number of Students		36	25	38	37	75	28	32	41	51	92		cv	cv	cv	cv	cv	
African American	cv	N<10	N<10	N<10	N<10	N<10	N<10	N<10	N<10	N<10	N<10	24.05	cv	cv	cv	cv	cv	cv
Hispanic	cv	RV	RV	42.86	14.29	57.14	N<10	N<10	N<10	N<10	N<10	40.14	cv	cv	cv	cv	cv	cv
Caucasian	cv	25.62	19.01	26.45	28.93	55.37	16.67	20.29	28.26	34.78	63.04	54.10	cv	cv	cv	cv	cv	cv
Economically Disadvantaged	cv	38.00	RV	30.00	RV	50.00	26.15	26.15	18.46	29.23	47.69	36.26	cv	cv	cv	cv	cv	cv
Non-Economically Disadvantaged	cv	19.77	22.09	26.74	31.40	58.14	12.64	17.24	33.33	36.78	70.11	63.87	cv	cv	cv	cv	cv	cv
Students with Disabilities	cv	RV	RV	<5%	<5%	<5%	RV	RV	<5%	<5%	<5%	9.86	cv	cv	cv	cv	cv	cv
Students without Disabilities	cv	15.65	20.00	32.17	32.17	64.35	8.46	21.54	30.77	39.23	70.00	51.78	cv	cv	cv	cv	cv	cv
Students with the most significant cognitive	disabilities who take	an alternate asses	sment: Number (Pe	rcent)		RV (RV %)						RV (RV %)						CV (CV
Current English Learners (EL)	cv	N<10	N<10	N<10	N<10	N<10	N<10	N<10	N<10	N<10	N<10	34.23	cv	cv	cv	cv	cv	cv
Non-English Learners (includes Former EL Monitored 1-4 years)	cv	25.58	18.60	27.13	28.68	55.81	17.33	21.33	27.33	34.00	61.33	47.58	cv	cv	cv	cv	cv	cv
Former English Learner (Monitored 1-4 years)	cv	N<10	N<10	N<10	N<10	N<10							cv	cv	cv	cv	cv	cv
Recently Arrived English Learners (RAEL) Exc	luded from Account	ability Indicators: N	umber (Percent)			RV (RV %)						RV (RV %)						(9
Homeless	cv	N<10	N<10	N<10	N<10	N<10	N<10	N<10	N<10	N<10	N<10	29.35	cv	cv	cv	cv	cv	cv
Children in Foster Care	cv	N<10	N<10	N<10	N<10	N<10							cv	cv	cv	cv	CV	cv
Children with Parent that is Military Connected	cv	N<10	N<10	N<10	N<10	N<10	N<10	N<10	N<10	N<10	N<10	60.59	cv	cv	cv	cv	cv	cv
Gifted and Talented	cv	RV	RV	16.67	79.17	>95%	RV	RV	29.63	70.37	>95%	90.09	cv	cv	cv	cv	cv	cv
Female Students	cv	RV	RV	32.14	33.93	66.07	RV	RV	30.56	44.44	75.00	54.93	cv	cv	cv	cv	cv	cv
Male Students	cv	32.50	20.00	25.00	22.50	47.50	28.75	23.75	23.75	23.75	47.50	37.79	cv	cv	cv	cv	cv	cv
Migrant	cv						N<10	N<10	N<10	N<10	N<10	21.37	cv	cv	cv	cv	cv	cv

N<10 is shown instead of a value if there are fewer than ten students is a subgroup. RV is Restricted Value. RV is used instead of a value so that information identifiable for individual students will not be shown.



MODULE: Achievement													7					
															2019			
	% Tested 2019-2020	In Need of Support	Close	Ready	Exceeding	Ready or Exceeding	In Need of Support	Close	Ready	Exceeding	Ready or Exceeding	State Avg Ready or Exceeding	In Need of Support	Close	Ready	Exceeding	Ready or Exceeding	State Avg Ready or Exceeding
7th Grade Mathematics																		
All Students Percentage of Students	cv	8.09	30.15	27.94	33.82	61.76	15.13	23.68	33.55	27.63	61.18	47.38	cv	cv	cv	cv	cv	cv
All Students Number of Students		11	41	38	46	84	23	36	51	42	93		cv	cv	cv	cv	cv	
African American	cv	N<10	N<10	N<10	N<10	N<10	N<10	N<10	N<10	N<10	N<10	22.68	cv	cv	cv	cv	cv	cv
Hispanic	cv	RV	RV	14.29	21.43	35.71	N<10	N<10	N<10	N<10	N<10	41.28	cv	cv	cv	cv	cv	cv
Caucasian	cv	8.26	26.45	29.75	35.54	65.29	14.49	23.19	33.33	28.99	62.32	56.12	cv	cv	cv	cv	cv	cv
Economically Disadvantaged	cv	RV	38.00	30.00	RV	50.00	23.08	24.62	29.23	23.08	52.31	36.66	cv	cv	cv	cv	cv	cv
Non-Economically Disadvantaged	cv	RV	RV	26.74	41.86	68.60	RV	RV	36.78	31.03	67.82	66.63	cv	cv	cv	cv	cv	cv
Students with Disabilities	cv	RV	RV	19.05	14.29	33.33	RV	RV	<5%	<5%	<5%	8.90	cv	cv	cv	cv	cv	cv
Students without Disabilities	cv	RV	RV	29.57	37.39	66.96	7.69	20.77	39.23	32.31	71.54	53.37	cv	cv	cv	cv	cv	cv
Students with the most significant cognitive	disabilities who take	e an alternate asses	ssment: Number (Pe	ercent)		RV (RV %)						RV (RV %)						CV (CV %)
Current English Learners (EL)	cv	N<10	N<10	N<10	N<10	N<10	N<10	N<10	N<10	N<10	N<10	35.90	cv	cv	cv	cv	cv	cv
Non-English Learners (includes Former EL Monitored 1-4 years)	cv	8.53	27.13	28.68	35.66	64.34	15.33	22.67	34.00	28.00	62.00	48.78	cv	cv	cv	cv	cv	cv
Former English Learner (Monitored 1-4 years)	cv	N<10	N<10	N<10	N<10	N<10							cv	cv	cv	cv	cv	cv
Recently Arrived English Learners (RAEL) Ex	cluded from Account	ability Indicators: N	umber (Percent)			RV (RV %)						RV (RV %)						(%)
Homeless	cv	N<10	N<10	N<10	N<10	N<10	N<10	N<10	N<10	N<10	N<10	28.79	cv	cv	cv	cv	cv	cv
Children in Foster Care	cv	N<10	N<10	N<10	N<10	N<10							cv	cv	cv	cv	cv	cv
Children with Parent that is Military Connected	cv	N<10	N<10	N<10	N<10	N<10	N<10	N<10	N<10	N<10	N<10	67.83	cv	cv	cv	cv	cv	cv
Gifted and Talented	cv	RV	RV	20.83	75.00	>95%	RV	RV	33.33	66.67	>95%	88.46	cv	cv	cv	cv	cv	cv
Female Students	cv	RV	RV	30.36	33.93	64.29	RV	RV	43.06	26.39	69.44	50.68	cv	cv	cv	cv	cv	cv
Male Students	cv	RV	32.50	RV	33.75	60.00	25.00	21.25	25.00	28.75	53.75	44.24	cv	cv	cv	cv	cv	cv
Migrant	CV						N<10	N<10	N<10	N<10	N<10	20.24	CV	cv	CV	cv	cv	CV

N < 10 is shown instead of a value if there are fewer than ten students is a subgroup. RV is Restricted Value. RV is used instead of a value so that information identifiable for individual students will not be shown.



MODULE: Achievement																		
															2019			
	% Tested 2019-2020	In Need of Support	Close	Ready	Exceeding	Ready or Exceeding	In Need of Support	Close	Ready	Exceeding	Ready or Exceeding	State Avg Ready or Exceeding	In Need of Support	Close	Ready	Exceeding	Ready or Exceeding	State Avg Ready or Exceeding
7th Grade Science																		
All Students Percentage of Students	cv	22.79	18.38	30.88	27.94	58.82	15.79	23.03	30.92	30.26	61.18	42.83	cv	cv	cv	cv	cv	cv
All Students Number of Students		31	25	42	38	80	24	35	47	46	93		cv	cv	cv	cv	cv	
African American	cv	N<10	N<10	N<10	N<10	N<10	N<10	N<10	N<10	N<10	N<10	19.43	cv	cv	cv	cv	cv	cv
Hispanic	cv	RV	RV	14.29	28.57	42.86	N<10	N<10	N<10	N<10	N<10	35.39	cv	cv	cv	cv	cv	cv
Caucasian	cv	19.83	19.01	33.06	28.10	61.16	14.49	23.19	31.16	31.16	62.32	51.58	cv	cv	cv	cv	cv	cv
Economically Disadvantaged	cv	30.00	RV	32.00	RV	50.00	24.62	26.15	26.15	23.08	49.23	32.51	cv	cv	cv	cv	cv	cv
Non-Economically Disadvantaged	cv	18.60	17.44	30.23	33.72	63.95	RV	RV	34.48	35.63	70.11	61.34	cv	cv	cv	cv	cv	cv
Students with Disabilities	cv	RV	RV	14.29	<5%	19.05	RV	RV	9.09	<5%	9.09	10.51	cv	cv	cv	cv	cv	cv
Students without Disabilities	cv	15.65	18.26	33.91	32.17	66.09	8.46	21.54	34.62	35.38	70.00	47.86	cv	cv	cv	cv	cv	CV
Students with the most significant cognitive	e disabilities who take	e an alternate asse:	ssment: Number (Pe	ercent)		RV (RV %)						RV (RV %)						CV (CV %)
Current English Learners (EL)	cv	N<10	N<10	N<10	N<10	N<10	N<10	N<10	N<10	N<10	N<10	30.43	cv	cv	cv	cv	cv	cv
Non-English Learners (includes Former EL Monitored 1-4 years)	cv	20.93	18.60	31.78	28.68	60.47	16.00	22.00	31.33	30.67	62.00	44.33	cv	cv	cv	cv	cv	cv
Former English Learner (Monitored 1-4 years)	cv	N<10	N<10	N<10	N<10	N<10							cv	cv	cv	cv	cv	cv
Recently Arrived English Learners (RAEL) Ex	xcluded from Account	tability Indicators: N	lumber (Percent)			RV (RV %)						RV (RV %)						(%)
Homeless	cv	N<10	N<10	N<10	N<10	N<10	N<10	N<10	N<10	N<10	N<10	27.15	cv	cv	cv	cv	cv	cv
Children in Foster Care	cv	N<10	N<10	N<10	N<10	N<10							cv	cv	cv	cv	cv	cv
Children with Parent that is Military Connected	cv	N<10	N<10	N<10	N<10	N<10	N<10	N<10	N<10	N<10	N<10	56.15	cv	cv	cv	cv	cv	cv
Gifted and Talented	cv	RV	RV	29.17	70.83	>95%	RV	RV	33.33	66.67	>95%	86.76	cv	cv	cv	cv	cv	cv
Female Students	cv	19.64	21.43	32.14	26.79	58.93	RV	RV	31.94	34.72	66.67	44.65	cv	cv	cv	cv	cv	cv
Male Students	cv	25.00	16.25	30.00	28.75	58.75	22.50	21.25	30.00	26.25	56.25	41.10	cv	cv	cv	cv	cv	cv
Migrant	cv						N<10	N<10	N<10	N<10	N<10	19.35	cv	cv	cv	cv	cv	CV

N<10 is shown instead of a value if there are fewer than ten students is a subgroup. RV is Restricted Value. RV is used instead of a value so that information identifiable for individual students will not be shown.



				2017-2018					2016	-2019					2016	-2020		
				2017-2010						-1010						-2020		
	% Tested 2019-2020	In Need of Support	Close	Ready	Exceeding	Ready or Exceeding	In Need of Support	Close	Ready	Exceeding	Ready or Exceeding	State Avg Ready or Exceeding	In Need of Support	Close	Ready	Exceeding	Ready or Exceeding	State Ave Ready or Exceeding
8th Grade English Language	Arts (ELA)																	
All Students Percentage of Students	cv	21.09	18.75	30.47	29.69	60.16	18.80	19.55	26.32	35.34	61.65	49.49	cv	cv	cv	cv	cv	cv
All Students Number of Students		27	24	39	38	77	25	26	35	47	82		cv	cv	cv	cv	cv	
African American	cv	N<10	N<10	N<10	N<10	N<10	N<10	N<10	N<10	N<10	N<10	26.45	cv	cv	cv	cv	cv	cv
Hispanic	cv	RV	RV	30.00	<5%	30.00	RV	RV	15.38	38.46	53.85	42.54	cv	cv	cv	cv	cv	cv
Caucasian	cv	18.58	16.81	31.86	32.74	64.60	17.80	19.49	27.12	35.59	62.71	57.70	cv	cv	cv	cv	cv	cv
Economically Disadvantaged	cv	29.82	RV	31.58	RV	47.37	28.89	RV	RV	35.56	55.56	38.78	cv	cv	cv	cv	cv	cv
Non-Economically Disadvantaged	cv	14.08	15.49	29.58	40.85	70.42	13.64	21.59	29.55	35.23	64.77	67.56	cv	cv	cv	cv	cv	cv
Students with Disabilities	cv	RV	RV	6.25	<5%	6.25	RV	RV	<5%	<5%	<5%	8.65	cv	cv	cv	cv	cv	cv
Students without Disabilities	cv	13.39	18.75	33.93	33.93	67.86	10.34	18.97	30.17	40.52	70.69	55.38	cv	cv	cv	cv	cv	cv
Students with the most significant cognitive	disabilities who take	e an alternate asses	sment: Number (Pe	ercent)		RV (RV %)						RV (RV %)						CV (CV %
Current English Learners (EL)	cv	N<10	N<10	N<10	N<10	N<10	N<10	N<10	N<10	N<10	N<10	35.85	cv	cv	cv	cv	cv	cv
Non-English Learners (includes Former EL Monitored 1-4 years)	cv	20.00	17.50	30.83	31.67	62.50	16.54	20.47	25.98	37.01	62.99	51.04	cv	cv	cv	cv	cv	cv
Former English Learner (Monitored 1-4 years)	cv	N<10	N<10	N<10	N<10	N<10	N<10	N<10	N<10	N<10	N<10	73.22	cv	cv	cv	cv	cv	cv
Recently Arrived English Learners (RAEL) Ex	luded from Account	ability Indicators: N	umber (Percent)			RV (RV %)						RV (RV %)						(%
Homeless	cv	N<10	N<10	N<10	N<10	N<10							cv	cv	cv	cv	cv	cv
Children in Foster Care	cv												cv	cv	cv	cv	cv	cv
Children with Parent that is Military Connected	cv	N<10	N<10	N<10	N<10	N<10	N<10	N<10	N<10	N<10	N<10	64.44	cv	cv	cv	cv	cv	cv
Gifted and Talented	cv	RV	RV	19.23	76.92	>95%	RV	RV	8.33	91.67	>95%	91.03	cv	cv	cv	cv	cv	cv
Female Students	cv	RV	RV	32.86	40.00	72.86	RV	RV	32.08	43.40	75.47	58.77	cv	cv	cv	cv	cv	cv
Male Students	cv	31.03	24.14	27.59	17.24	44.83	25.00	22.50	22.50	30.00	52.50	40.70	CV	cv	cv	cv	cv	cv
Migrant	cv												CV	cv	CV	cv	cv	CV

N<10 is shown instead of a value if there are fewer than ten students is a subgroup. RV is Restricted Value. RV is used instead of a value so that information identifiable for individual students will not be shown.




MODULE: Achievement																		
															2019	9-2020		
	% Tested 2019-2020	In Need of Support	Close	Ready	Exceeding	Ready or Exceeding	In Need of Support	Close	Ready	Exceeding	Ready or Exceeding	State Avg Ready or Exceeding	In Need of Support	Close	Ready	Exceeding	Ready or Exceeding	State Avg Ready or Exceeding
8th Grade Mathematics																		
All Students Percentage of Students	cv	19.53	22.66	25.78	32.03	57.81	18.05	21.05	31.58	29.32	60.90	47.49	cv	cv	cv	cv	cv	cv
All Students Number of Students		25	29	33	41	74	24	28	42	39	81		cv	cv	cv	cv	cv	
African American	cv	N<10	N<10	N<10	N<10	N<10	N<10	N<10	N<10	N<10	N<10	21.43	cv	cv	cv	cv	cv	cv
Hispanic	cv	RV	RV	10.00	20.00	30.00	RV	RV	15.38	38.46	53.85	40.48	cv	cv	cv	cv	cv	cv
Caucasian	cv	17.70	22.12	26.55	33.63	60.18	15.25	22.03	33.90	28.81	62.71	56.69	cv	cv	cv	cv	cv	cv
Economically Disadvantaged	cv	31.58	24.56	24.56	19.30	43.86	31.11	22.22	24.44	22.22	46.67	36.14	cv	cv	cv	cv	cv	cv
Non-Economically Disadvantaged	cv	RV	RV	26.76	42.25	69.01	11.36	20.45	35.23	32.95	68.18	66.65	cv	cv	cv	cv	cv	cv
Students with Disabilities	cv	RV	RV	12.50	<5%	12.50	RV	RV	17.65	<5%	17.65	7.63	cv	cv	cv	cv	cv	cv
Students without Disabilities	CV	11.61	24.11	27.68	36.61	64.29	11.21	21.55	33.62	33.62	67.24	53.24	cv	cv	cv	cv	cv	cv
Students with the most significant cognitive	disabilities who tak	e an alternate asse:	ssment: Number (Pe	ercent)		RV (RV %)						RV (RV %)						CV (CV %)
Current English Learners (EL)	cv	N<10	N<10	N<10	N<10	N<10	N<10	N<10	N<10	N<10	N<10	34.54	cv	cv	cv	cv	cv	cv
Non-English Learners (includes Former EL Monitored 1-4 years)	cv	17.50	23.33	25.83	33.33	59.17	15.75	22.05	33.07	29.13	62.20	48.96	cv	cv	cv	cv	cv	cv
Former English Learner (Monitored 1-4 years)	cv	N<10	N<10	N<10	N<10	N<10	N<10	N<10	N<10	N<10	N<10	67.36	cv	cv	cv	cv	cv	cv
Recently Arrived English Learners (RAEL) Exc	luded from Accoun	tability Indicators: N	lumber (Percent)			RV (RV %)						RV (RV %)						(%)
Homeless	cv	N<10	N<10	N<10	N<10	N<10							cv	cv	cv	cv	cv	cv
Children in Foster Care	cv												cv	cv	cv	cv	cv	cv
Children with Parent that is Military Connected	cv	N<10	N<10	N<10	N<10	N<10	N<10	N<10	N<10	N<10	N<10	63.61	cv	cv	cv	cv	cv	cv
Gifted and Talented	cv	RV	RV	11.54	76.92	88.46	RV	RV	25.00	70.83	>95%	88.31	cv	cv	cv	cv	cv	cv
Female Students	cv	14.29	18.57	31.43	35.71	67.14	RV	RV	35.85	32.08	67.92	49.70	cv	cv	cv	cv	cv	cv
Male Students	cv	25.86	27.59	18.97	27.59	46.55	20.00	23.75	28.75	27.50	56.25	45.40	cv	cv	cv	cv	cv	cv

N<10 is shown instead of a value if there are fewer than ten students is a subgroup. RV is Restricted Value. RV is used instead of a value so that information identifiable for individual students will not be shown.



MODULE: Achievement							_						-					
															2019	9-2020		
	% Tested 2019-2020	In Need of Support	Close	Ready	Exceeding	Ready or Exceeding	In Need of Support	Close	Ready	Exceeding	Ready or Exceeding	State Avg Ready or Exceeding	In Need of Support	Close	Ready	Exceeding	Ready or Exceeding	State Avg Ready or Exceeding
8th Grade Science																		
All Students Percentage of Students	cv	26.56	17.97	25.78	29.69	55.47	19.55	18.05	32.33	30.08	62.41	42.43	cv	cv	cv	CV	cv	cv
All Students Number of Students		34	23	33	38	71	26	24	43	40	83		cv	cv	cv	cv	cv	
African American	cv	N<10	N<10	N<10	N<10	N<10	N<10	N<10	N<10	N<10	N<10	18.10	cv	cv	cv	cv	cv	cv
Hispanic	cv	RV	RV	20.00	10.00	30.00	RV	RV	15.38	38.46	53.85	34.82	cv	cv	CV	cv	cv	cv
Caucasian	cv	24.78	17.70	25.66	31.86	57.52	16.95	18.64	34.75	29.66	64.41	51.28	cv	cv	cv	cv	cv	cv
Economically Disadvantaged	cv	38.60	19.30	24.56	17.54	42.11	28.89	RV	RV	28.89	53.33	31.81	cv	cv	cv	cv	cv	cv
Non-Economically Disadvantaged	cv	16.90	16.90	26.76	39.44	66.20	14.77	18.18	36.36	30.68	67.05	60.35	cv	cv	cv	cv	cv	cv
Students with Disabilities	cv	RV	RV	6.25	<5%	6.25	RV	RV	17.65	5.88	23.53	8.35	cv	cv	cv	cv	cv	cv
Students without Disabilities	cv	19.64	17.86	28.57	33.93	62.50	15.52	16.38	34.48	33.62	68.10	47.34	cv	cv	CV	cv	cv	CV
Students with the most significant cognitive	disabilities who tak	e an alternate asses	ssment: Number (Pe	ercent)		RV (RV %)						RV (RV %)						CV (CV %)
Current English Learners (EL)	cv	N<10	N<10	N<10	N<10	N<10	N<10	N<10	N<10	N<10	N<10	28.63	cv	cv	cv	cv	cv	cv
Non-English Learners (includes Former EL Monitored 1-4 years)	cv	25.00	18.33	25.83	30.83	56.67	17.32	18.90	33.86	29.92	63.78	43.99	cv	cv	cv	cv	cv	cv
Former English Learner (Monitored 1-4 years)	cv	N<10	N<10	N<10	N<10	N<10	N<10	N<10	N<10	N<10	N<10	59.05	cv	cv	cv	cv	cv	cv
Recently Arrived English Learners (RAEL) Ex	cluded from Accoun	tability Indicators: N	umber (Percent)			RV (RV %)						RV (RV %)						(%)
Homeless	cv	N<10	N<10	N<10	N<10	N<10							cv	cv	cv	cv	cv	cv
Children in Foster Care	cv												cv	cv	cv	cv	cv	CV
Children with Parent that is Military Connected	cv	N<10	N<10	N<10	N<10	N<10	N<10	N<10	N<10	N<10	N<10	52.78	cv	cv	cv	cv	cv	cv
Gifted and Talented	cv	RV	RV	11.54	76.92	88.46	RV	RV	20.83	70.83	91.67	86.12	cv	cv	cv	cv	cv	cv
Female Students	cv	18.57	18.57	31.43	31.43	62.86	RV	RV	32.08	30.19	62.26	44.79	cv	cv	cv	cv	cv	cv
Male Students	cv	36.21	17.24	18.97	27.59	46.55	21.25	16.25	32.50	30.00	62.50	40.19	cv	cv	cv	cv	cv	cv
Migrant	cv												CV	cv	cv	CV	CV	cv

N<10 is shown instead of a value if there are fewer than ten students is a subgroup. RV is Restricted Value. RV is used instead of a value so that information identifiable for individual students will not be shown.





				2017-2018					2018	-2019					2019	-2020		
												State Ava						State Av
	% Tested 2019-2020	In Need of Support	Close	Ready	Exceeding	Ready or Exceeding	In Need of Support	Close	Ready	Exceeding	Ready or Exceeding	State Avg Ready or Exceeding	In Need of Support	Close	Ready	Exceeding	Ready or Exceeding	State Av Ready o Exceedin
9th Grade English Language	Arts (ELA)																	
All Students Percentage of Students	cv	23.93	17.09	17.95	41.03	58.97	21.77	16.13	26.61	35.48	62.10	42.96	cv	cv	cv	CV	cv	cv
All Students Number of Students		28	20	21	48	69	27	20	33	44	77		cv	cv	cv	cv	cv	
African American	cv	N<10	N<10	N<10	N<10	N<10	N<10	N<10	N<10	N<10	N<10	20.69	cv	cv	cv	cv	cv	cv
Hispanic	cv	N<10	N<10	N<10	N<10	N<10	RV	RV	18.18	9.09	27.27	33.86	cv	cv	cv	cv	cv	cv
Caucasian	cv	20.00	17.14	20.00	42.86	62.86	18.52	14.81	27.78	38.89	66.67	51.45	cv	cv	cv	cv	cv	cv
Economically Disadvantaged	cv	46.34	RV	RV	24.39	41.46	33.33	20.37	18.52	27.78	46.30	31.90	cv	cv	cv	cv	cv	cv
Non-Economically Disadvantaged	cv	RV	19.74	RV	50.00	68.42	RV	RV	32.86	41.43	74.29	60.14	cv	cv	cv	cv	cv	cv
Students with Disabilities	cv	RV	RV	<5%	<5%	<5%	RV	RV	17.65	<5%	17.65	6.88	cv	cv	cv	cv	cv	cv
Students without Disabilities	cv	18.69	16.82	19.63	44.86	64.49	15.89	14.95	28.04	41.12	69.16	47.80	cv	cv	CV	cv	cv	cv
Students with the most significant cognitive	disabilities who take	e an alternate asses	sment: Number (Pe	rcent)		RV (RV %)						RV (RV %)						CV (CV 9
Current English Learners (EL)	cv	N<10	N<10	N<10	N<10	N<10	N<10	N<10	N<10	N<10	N<10	25.52	cv	cv	cv	cv	cv	cv
Non-English Learners (includes Former EL Monitored 1-4 years)	cv	21.43	16.96	18.75	42.86	61.61	19.83	16.38	26.72	37.07	63.79	44.95	cv	cv	cv	cv	cv	cv
Former English Learner (Monitored 1-4 years)	cv						N<10	N<10	N<10	N<10	N<10	61.01	cv	cv	cv	cv	cv	cv
Recently Arrived English Learners (RAEL) Exc	luded from Account	ability Indicators: N	umber (Percent)			RV (RV %)						RV (RV %)						(9
Homeless	cv	N<10	N<10	N<10	N<10	N<10	N<10	N<10	N<10	N<10	N<10	27.13	cv	cv	cv	cv	cv	cv
Children in Foster Care	cv	N<10	N<10	N<10	N<10	N<10							cv	cv	cv	cv	cv	cv
Children with Parent that is Military Connected	cv												cv	cv	cv	cv	cv	cv
Gifted and Talented	cv	RV	RV	5.26	94.74	>95%	RV	RV	28.00	68.00	>95%	86.43	cv	cv	cv	cv	cv	cv
Female Students	cv	RV	RV	21.82	47.27	69.09	RV	RV	29.23	47.69	76.92	50.91	cv	cv	cv	cv	cv	cv
Male Students	cv	33.87	RV	RV	35.48	50.00	28.81	25.42	23.73	22.03	45.76	35.32	CV	cv	cv	cv	cv	CV
Migrant	cv												cv	cv	CV	cv	cv	CV

N<10 is shown instead of a value if there are fewer than ten students is a subgroup. RV is Restricted Value. RV is used instead of a value so that information identifiable for individual students will not be shown.





MODULE: Achievement													,					
															2019	9-2020		
	% Tested 2019-2020	In Need of Support	Close	Ready	Exceeding	Ready or Exceeding	In Need of Support	Close	Ready	Exceeding	Ready or Exceeding	State Avg Ready or Exceeding	In Need of Support	Close	Ready	Exceeding	Ready or Exceeding	State Avg Ready or Exceeding
9th Grade Mathematics																		
All Students Percentage of Students	cv	23.93	27.35	23.08	25.64	48.72	28.23	18.55	29.84	23.39	53.23	35.64	cv	cv	cv	cv	cv	cv
All Students Number of Students		28	32	27	30	57	35	23	37	29	66		cv	cv	cv	cv	cv	
African American	cv	N<10	N<10	N<10	N<10	N<10	N<10	N<10	N<10	N<10	N<10	13.59	cv	cv	cv	cv	cv	cv
Hispanic	cv	N<10	N<10	N<10	N<10	N<10	RV	RV	18.18	9.09	27.27	26.79	cv	cv	cv	cv	cv	cv
Caucasian	cv	20.95	27.62	23.81	27.62	51.43	25.00	19.44	30.56	25.00	55.56	43.96	cv	cv	cv	cv	cv	cv
Economically Disadvantaged	cv	31.71	41.46	RV	RV	26.83	44.44	RV	33.33	RV	40.74	24.74	cv	cv	cv	cv	cv	cv
Non-Economically Disadvantaged	cv	19.74	19.74	31.58	28.95	60.53	15.71	21.43	27.14	35.71	62.86	52.59	cv	cv	cv	cv	cv	cv
Students with Disabilities	cv	RV	RV	<5%	<5%	<5%	RV	RV	11.76	5.88	17.65	6.30	cv	cv	cv	cv	cv	cv
Students without Disabilities	cv	19.63	27.10	25.23	28.04	53.27	21.50	19.63	32.71	26.17	58.88	39.57	cv	cv	cv	cv	cv	cv
Students with the most significant cognitive	disabilities who tak	e an alternate asse	ssment: Number (Pe	ercent)		RV (RV %)						RV (RV %)						CV (CV %)
Current English Learners (EL)	cv	N<10	N<10	N<10	N<10	N<10	N<10	N<10	N<10	N<10	N<10	20.23	cv	cv	cv	cv	cv	cv
Non-English Learners (includes Former EL Monitored 1-4 years)	cv	21.43	27.68	24.11	26.79	50.89	26.72	18.97	30.17	24.14	54.31	37.40	cv	cv	cv	cv	cv	cv
Former English Learner (Monitored 1-4 years)	cv						N<10	N<10	N<10	N<10	N<10	46.79	cv	cv	cv	cv	cv	cv
Recently Arrived English Learners (RAEL) Ex	cluded from Accoun	ntability Indicators: N	lumber (Percent)			RV (RV %)						RV (RV %)						(%)
Homeless	cv	N<10	N<10	N<10	N<10	N<10	N<10	N<10	N<10	N<10	N<10	19.76	cv	cv	cv	cv	cv	cv
Children in Foster Care	cv	N<10	N<10	N<10	N<10	N<10							cv	cv	cv	cv	cv	cv
Children with Parent that is Military Connected	cv												cv	cv	cv	cv	cv	cv
Gifted and Talented	cv	RV	RV	31.58	68.42	>95%	RV	RV	20.00	64.00	84.00	77.90	cv	cv	cv	cv	cv	cv
Female Students	cv	23.64	23.64	23.64	29.09	52.73	RV	RV	44.62	24.62	69.23	36.69	cv	cv	cv	cv	cv	cv
Male Students	cv	24.19	30.65	22.58	22.58	45.16	37.29	27.12	RV	RV	35.59	34.63	cv	cv	cv	cv	cv	cv
Migrant	CV												CV	cv	CV	CV	CV	cv

N<10 is shown instead of a value if there are fewer than ten students is a subgroup. RV is Restricted Value. RV is used instead of a value so that information identifiable for individual students will not be shown.




															2019			
	% Tested 2019-2020	In Need of Support	Close	Ready	Exceeding	Ready or Exceeding	In Need of Support	Close	Ready	Exceeding	Ready or Exceeding	State Avg Ready or Exceeding	In Need of Support	Close	Ready	Exceeding	Ready or Exceeding	State Avg Ready or Exceeding
9th Grade Science																		
All Students Percentage of Students	cv	26.50	20.51	24.79	28.21	52.99	22.58	27.42	31.45	18.55	50.00	34.87	cv	cv	cv	cv	cv	cv
All Students Number of Students		31	24	29	33	62	28	34	39	23	62		cv	cv	cv	cv	cv	
African American	cv	N<10	N<10	N<10	N<10	N<10	N<10	N<10	N<10	N<10	N<10	13.73	cv	cv	cv	cv	cv	cv
Hispanic	cv	N<10	N<10	N<10	N<10	N<10	RV	RV	18.18	9.09	27.27	25.23	cv	cv	cv	cv	cv	cv
Caucasian	cv	22.86	21.90	26.67	28.57	55.24	20.37	26.85	33.33	19.44	52.78	43.18	cv	cv	cv	cv	cv	cv
Economically Disadvantaged	cv	43.90	RV	RV	17.07	36.59	37.04	RV	29.63	RV	37.04	24.62	cv	cv	cv	cv	cv	cv
Non-Economically Disadvantaged	cv	17.11	21.05	27.63	34.21	61.84	RV	28.57	32.86	RV	60.00	50.81	cv	cv	cv	cv	cv	cv
Students with Disabilities	cv	RV	RV	<5%	<5%	<5%	RV	RV	11.76	5.88	17.65	6.77	cv	cv	cv	cv	cv	cv
Students without Disabilities	cv	20.56	21.50	27.10	30.84	57.94	16.82	28.04	34.58	20.56	55.14	38.63	cv	cv	cv	cv	cv	cv
Students with the most significant cognitive	disabilities who take	an alternate asses	sment: Number (Pe	rcent)		RV (RV %)						RV (RV %)						CV (CV %
Current English Learners (EL)	cv	N<10	N<10	N<10	N<10	N<10	N<10	N<10	N<10	N<10	N<10	18.29	cv	cv	cv	cv	cv	cv
Non-English Learners (includes Former EL Monitored 1-4 years)	cv	24.11	20.54	25.89	29.46	55.36	20.69	27.59	32.76	18.97	51.72	36.76	cv	cv	cv	cv	cv	cv
Former English Learner (Monitored 1-4 years)	cv						N<10	N<10	N<10	N<10	N<10	43.10	cv	cv	cv	cv	cv	cv
Recently Arrived English Learners (RAEL) Exc	luded from Account	ability Indicators: N	umber (Percent)			RV (RV %)						RV (RV %)						(%
Homeless	cv	N<10	N<10	N<10	N<10	N<10	N<10	N<10	N<10	N<10	N<10	20.34	cv	cv	cv	cv	cv	cv
Children in Foster Care	cv	N<10	N<10	N<10	N<10	N<10							cv	cv	cv	cv	cv	cv
Children with Parent that is Military Connected	cv												cv	cv	cv	cv	cv	cv
Gifted and Talented	cv	RV	RV	21.05	73.68	94.74	RV	RV	32.00	56.00	88.00	76.96	cv	cv	cv	cv	cv	cv
Female Students	cv	18.18	20.00	29.09	32.73	61.82	18.46	23.08	43.08	15.38	58.46	36.73	cv	cv	cv	cv	cv	cv
Male Students	cv	33.87	20.97	20.97	24.19	45.16	27.12	32.20	18.64	22.03	40.68	33.08	CV	cv	cv	cv	cv	cv
Migrant	cv												cv	cv	cv	cv	cv	cv

N<10 is shown instead of a value if there are fewer than ten students is a subgroup. RV is Restricted Value. RV is used instead of a value so that information identifiable for individual students will not be shown.



MODULE: Achievement													*					
															2019			
	% Tested 2019-2020	In Need of Support	Close	Ready	Exceeding	Ready or Exceeding	In Need of Support	Close	Ready	Exceeding	Ready or Exceeding	State Avg Ready or Exceeding	In Need of Support	Close	Ready	Exceeding	Ready or Exceeding	State Avg Ready or Exceeding
10th Grade English Language	e Arts (ELA	.)																
All Students Percentage of Students	cv	18.40	17.60	24.00	40.00	64.00	21.05	19.30	24.56	35.09	59.65	41.51	cv	cv	cv	cv	cv	cv
All Students Number of Students		23	22	30	50	80	24	22	28	40	68		cv	cv	cv	cv	cv	
African American	cv	N<10	N<10	N<10	N<10	N<10	N<10	N<10	N<10	N<10	N<10	19.99	cv	cv	cv	cv	cv	cv
Hispanic	cv	N<10	N<10	N<10	N<10	N<10	N<10	N<10	N<10	N<10	N<10	32.94	cv	cv	cv	cv	cv	cv
Caucasian	cv	18.97	16.38	21.55	43.10	64.66	19.42	17.48	26.21	36.89	63.11	49.66	cv	cv	cv	cv	cv	cv
Economically Disadvantaged	cv	31.25	RV	29.17	RV	52.08	32.50	RV	RV	27.50	42.50	30.80	cv	cv	cv	cv	cv	cv
Non-Economically Disadvantaged	cv	RV	RV	20.78	50.65	71.43	14.86	16.22	29.73	39.19	68.92	57.25	cv	cv	cv	cv	cv	cv
Students with Disabilities	cv	RV	RV	7.14	<5%	7.14	RV	RV	7.69	<5%	7.69	8.74	cv	cv	cv	cv	cv	cv
Students without Disabilities	cv	10.81	18.02	26.13	45.05	71.17	13.86	19.80	26.73	39.60	66.34	46.19	cv	cv	CV	CV	cv	cv
Students with the most significant cognitive di	isabilities who tak	e an alternate asses	ssment: Number (Pe	rcent)		RV (RV %)						RV (RV %)						CV (CV %)
Current English Learners (EL)	cv	N<10	N<10	N<10	N<10	N<10	N<10	N<10	N<10	N<10	N<10	22.99	cv	cv	cv	cv	cv	cv
Non-English Learners (includes Former EL Monitored 1-4 years)	cv	18.18	16.53	23.97	41.32	65.29	19.27	19.27	24.77	36.70	61.47	43.55	cv	cv	cv	cv	cv	cv
Former English Learner (Monitored 1-4 years)	cv	N<10	N<10	N<10	N<10	N<10	N<10	N<10	N<10	N<10	N<10	66.08	cv	cv	cv	cv	cv	cv
Recently Arrived English Learners (RAEL) Exclu	uded from Account	tability Indicators: N	umber (Percent)			RV (RV %)						RV (RV %)						(%)
Homeless	cv	N<10	N<10	N<10	N<10	N<10	N<10	N<10	N<10	N<10	N<10	26.18	cv	cv	cv	cv	cv	cv
Children in Foster Care	cv	N<10	N<10	N<10	N<10	N<10	N<10	N<10	N<10	N<10	N<10	24.16	cv	cv	cv	cv	cv	cv
Children with Parent that is Military Connected	cv	N<10	N<10	N<10	N<10	N<10	N<10	N<10	N<10	N<10	N<10	54.91	cv	cv	cv	cv	cv	cv
Gifted and Talented	cv	RV	RV	9.09	86.36	>95%	RV	RV	11.76	82.35	94.12	83.35	cv	cv	cv	cv	cv	cv
Female Students	cv	RV	RV	28.00	54.00	82.00	RV	RV	27.45	47.06	74.51	49.46	cv	cv	cv	cv	cv	cv
Male Students	cv	28.00	20.00	21.33	30.67	52.00	30.16	22.22	22.22	25.40	47.62	34.00	cv	cv	cv	cv	cv	cv
Migrant	cv	N<10	N<10	N<10	N<10	N<10	N<10	N<10	N<10	N<10	N<10	17.70	cv	cv	cv	cv	cv	cv

N<10 is shown instead of a value if there are fewer than ten students is a subgroup. RV is Restricted Value. RV is used instead of a value so that information identifiable for individual students will not be shown.





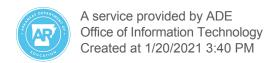
MODULE: Achievement		,											1					
									2018						2019	9-2020		
	% Tested 2019-2020	In Need of Support	Close	Ready	Exceeding	Ready or Exceeding	In Need of Support	Close	Ready	Exceeding	Ready or Exceeding	State Avg Ready or Exceeding	In Need of Support	Close	Ready	Exceeding	Ready or Exceeding	State Avg Ready or Exceeding
10th Grade Mathematics																		
All Students Percentage of Students	cv	38.40	22.40	21.60	17.60	39.20	27.19	29.82	23.68	19.30	42.98	28.89	cv	cv	cv	cv	cv	cv
All Students Number of Students		48	28	27	22	49	31	34	27	22	49		cv	cv	cv	cv	cv	
African American	cv	N<10	N<10	N<10	N<10	N<10	N<10	N<10	N<10	N<10	N<10	9.22	cv	cv	cv	cv	cv	cv
Hispanic	cv	N<10	N<10	N<10	N<10	N<10	N<10	N<10	N<10	N<10	N<10	21.30	cv	cv	cv	cv	cv	cv
Caucasian	cv	36.21	22.41	22.41	18.97	41.38	22.33	32.04	25.24	20.39	45.63	36.09	cv	cv	cv	cv	cv	cv
Economically Disadvantaged	cv	50.00	RV	25.00	RV	27.08	40.00	27.50	RV	RV	32.50	18.95	cv	cv	cv	cv	cv	cv
Non-Economically Disadvantaged	cv	31.17	22.08	19.48	27.27	46.75	20.27	31.08	28.38	20.27	48.65	43.54	cv	cv	cv	cv	cv	cv
Students with Disabilities	cv	RV	RV	7.14	<5%	7.14	RV	RV	7.69	<5%	7.69	6.19	cv	cv	cv	cv	cv	cv
Students without Disabilities	cv	32.43	24.32	23.42	19.82	43.24	21.78	30.69	25.74	21.78	47.52	32.14	cv	cv	cv	cv	cv	cv
Students with the most significant cognitive of	disabilities who tak	e an alternate asses	ssment: Number (Pe	ercent)		RV (RV %)						RV (RV %)						CV (CV %)
Current English Learners (EL)	cv	N<10	N<10	N<10	N<10	N<10	N<10	N<10	N<10	N<10	N<10	15.24	cv	cv	cv	cv	cv	cv
Non-English Learners (includes Former EL Monitored 1-4 years)	cv	37.19	22.31	22.31	18.18	40.50	23.85	31.19	24.77	20.18	44.95	30.40	cv	cv	cv	cv	cv	cv
Former English Learner (Monitored 1-4 years)	cv	N<10	N<10	N<10	N<10	N<10	N<10	N<10	N<10	N<10	N<10	45.86	cv	cv	cv	cv	cv	cv
Recently Arrived English Learners (RAEL) Exc	luded from Account	tability Indicators: N	lumber (Percent)			RV (RV %)						RV (RV %)						(%)
Homeless	cv	N<10	N<10	N<10	N<10	N<10	N<10	N<10	N<10	N<10	N<10	15.77	cv	cv	cv	cv	cv	cv
Children in Foster Care	cv	N<10	N<10	N<10	N<10	N<10	N<10	N<10	N<10	N<10	N<10	6.67	cv	cv	cv	cv	cv	cv
Children with Parent that is Military Connected	cv	N<10	N<10	N<10	N<10	N<10	N<10	N<10	N<10	N<10	N<10	40.17	cv	cv	cv	cv	cv	cv
Gifted and Talented	cv	RV	RV	31.82	50.00	81.82	RV	RV	41.18	52.94	94.12	69.66	cv	cv	cv	cv	cv	cv
Female Students	cv	28.00	22.00	26.00	24.00	50.00	25.49	33.33	RV	RV	41.18	29.43	cv	cv	cv	cv	cv	cv
Male Students	cv	45.33	22.67	18.67	13.33	32.00	28.57	26.98	23.81	20.63	44.44	28.38	cv	cv	cv	cv	cv	cv
Migrant	cv	N<10	N<10	N<10	N<10	N<10	N<10	N<10	N<10	N<10	N<10	9.57	cv	cv	cv	cv	cv	cv

N<10 is shown instead of a value if there are fewer than ten students is a subgroup. RV is Restricted Value. RV is used instead of a value so that information identifiable for individual students will not be shown.



MODULE: Achievement		le constitue de la constitue d											,					
															2019			
	% Tested 2019-2020	In Need of Support	Close	Ready	Exceeding	Ready or Exceeding	In Need of Support	Close	Ready	Exceeding	Ready or Exceeding	State Avg Ready or Exceeding	In Need of Support	Close	Ready	Exceeding	Ready or Exceeding	State Avg Ready or Exceeding
10th Grade Science																		
All Students Percentage of Students	cv	23.02	26.98	23.81	26.19	50.00	20.35	30.09	19.47	30.09	49.56	32.84	cv	cv	cv	cv	cv	cv
All Students Number of Students		29	34	30	33	63	23	34	22	34	56		cv	cv	cv	cv	cv	
African American	cv	N<10	N<10	N<10	N<10	N<10	N<10	N<10	N<10	N<10	N<10	12.02	cv	cv	cv	cv	cv	cv
Hispanic	cv	N<10	N<10	N<10	N<10	N<10	N<10	N<10	N<10	N<10	N<10	23.20	cv	cv	cv	cv	cv	cv
Caucasian	cv	22.22	24.79	24.79	28.21	52.99	17.65	28.43	21.57	32.35	53.92	40.93	cv	cv	cv	cv	cv	cv
Economically Disadvantaged	cv	34.69	30.61	RV	RV	34.69	38.46	28.21	RV	RV	33.33	22.48	cv	cv	cv	cv	cv	cv
Non-Economically Disadvantaged	cv	15.58	24.68	22.08	37.66	59.74	RV	31.08	RV	37.84	58.11	47.96	cv	cv	cv	cv	cv	cv
Students with Disabilities	cv	RV	RV	6.67	<5%	6.67	RV	RV	<5%	<5%	<5%	6.38	cv	cv	cv	cv	cv	cv
Students without Disabilities	cv	16.22	27.93	26.13	29.73	55.86	13.86	30.69	21.78	33.66	55.45	36.27	cv	CV	cv	cv	cv	cv
Students with the most significant cognitive	disabilities who tak	e an alternate asses	ssment: Number (Pe	ercent)		RV (RV %)						RV (RV %)						CV (CV %)
Current English Learners (EL)	cv	N<10	N<10	N<10	N<10	N<10	N<10	N<10	N<10	N<10	N<10	16.08	cv	cv	cv	cv	cv	cv
Non-English Learners (includes Former EL Monitored 1-4 years)	cv	22.95	26.23	23.77	27.05	50.82	17.59	30.56	20.37	31.48	51.85	34.71	cv	cv	cv	cv	cv	cv
Former English Learner (Monitored 1-4 years)	cv	N<10	N<10	N<10	N<10	N<10	N<10	N<10	N<10	N<10	N<10	46.20	cv	cv	cv	cv	cv	cv
Recently Arrived English Learners (RAEL) Exc	luded from Accoun	tability Indicators: N	lumber (Percent)			RV (RV %)						RV (RV %)						(%)
Homeless	cv	N<10	N<10	N<10	N<10	N<10	N<10	N<10	N<10	N<10	N<10	17.76	cv	cv	cv	cv	cv	cv
Children in Foster Care	cv	N<10	N<10	N<10	N<10	N<10	N<10	N<10	N<10	N<10	N<10	10.79	cv	cv	cv	cv	cv	cv
Children with Parent that is Military Connected	cv	N<10	N<10	N<10	N<10	N<10	N<10	N<10	N<10	N<10	N<10	45.80	cv	cv	cv	cv	cv	cv
Gifted and Talented	cv	RV	RV	31.82	63.64	>95%	RV	RV	5.88	88.24	94.12	73.34	cv	cv	cv	cv	cv	cv
Female Students	cv	RV	28.00	RV	34.00	54.00	RV	31.37	RV	31.37	47.06	34.40	cv	cv	cv	cv	cv	cv
Male Students	cv	26.32	26.32	26.32	21.05	47.37	19.35	29.03	22.58	29.03	51.61	31.36	cv	cv	cv	cv	cv	cv
Migrant	cv	N<10	N<10	N<10	N<10	N<10	N<10	N<10	N<10	N<10	N<10	11.54	cv	cv	cv	cv	cv	CV

N<10 is shown instead of a value if there are fewer than ten students is a subgroup. RV is Restricted Value. RV is used instead of a value so that information identifiable for individual students will not be shown.





															2019-	2020		
	English Language Arts (ELA)	Math	Average ELA + Math (Content)	Science	ELP*	Content** with ELP	English Language Arts (ELA)	Math	Average ELA + Math (Content)	Science	ELP*	Content** with ELP	English Language Arts (ELA)	Math	Average ELA + Math (Content)	Science	ELP*	Content** with ELP
Kindergarten																		
All Students	N/A	N/A	N/A	N/A	N<10	N/A	N/A	N/A	N/A	N/A	N<10	N/A	N/A	N/A	N/A	N/A	cv	N/A
African-American	N/A	N/A	N/A	N/A		N/A	N/A	N/A	N/A	N/A		N/A	N/A	N/A	N/A	N/A	cv	N/A
Hispanic	N/A	N/A	N/A	N/A	N<10	N/A	N/A	N/A	N/A	N/A	N<10	N/A	N/A	N/A	N/A	N/A	cv	N/A
Caucasian	N/A	N/A	N/A	N/A		N/A	N/A	N/A	N/A	N/A		N/A	N/A	N/A	N/A	N/A	cv	N/A
Economically Disadvantaged	N/A	N/A	N/A	N/A	N<10	N/A	N/A	N/A	N/A	N/A	N<10	N/A	N/A	N/A	N/A	N/A	cv	N/A
Non-Economically Disadvantaged	N/A	N/A	N/A	N/A		N/A	N/A	N/A	N/A	N/A		N/A	N/A	N/A	N/A	N/A	cv	N/A
Students with Disabilities	N/A	N/A	N/A	N/A	N<10	N/A	N/A	N/A	N/A	N/A		N/A	N/A	N/A	N/A	N/A	cv	N/A
Students without Disabilities	N/A	N/A	N/A	N/A		N/A	N/A	N/A	N/A	N/A	N<10	N/A	N/A	N/A	N/A	N/A	cv	N/A
Current English Learners (EL)	N/A	N/A	N/A	N/A	N<10	N/A	N/A	N/A	N/A	N/A	N<10	N/A	N/A	N/A	N/A	N/A	cv	N/A
Non-English Learners (includes Former EL Monitored 1-4 years)	N/A	N/A	N/A	N/A		N/A	N/A	N/A	N/A	N/A		N/A	N/A	N/A	N/A	N/A	cv	N/A
Former English Learner (Monitored 1-4 years)	N/A	N/A	N/A	N/A		N/A	N/A	N/A	N/A	N/A		N/A	N/A	N/A	N/A	N/A	cv	N/A
Homeless	N/A	N/A	N/A	N/A		N/A	N/A	N/A	N/A	N/A		N/A	N/A	N/A	N/A	N/A	cv	N/A
Children in Foster Care	N/A	N/A	N/A	N/A		N/A	N/A	N/A	N/A	N/A		N/A	N/A	N/A	N/A	N/A	cv	N/A
Children with Parent that is Military Connected	N/A	N/A	N/A	N/A		N/A	N/A	N/A	N/A	N/A		N/A	N/A	N/A	N/A	N/A	cv	N/A
Gifted and Talented	N/A	N/A	N/A	N/A		N/A	N/A	N/A	N/A	N/A		N/A	N/A	N/A	N/A	N/A	cv	N/A
Female Students	N/A	N/A	N/A	N/A		N/A	N/A	N/A	N/A	N/A		N/A	N/A	N/A	N/A	N/A	cv	N/A
Male Students	N/A	N/A	N/A	N/A	N<10	N/A	N/A	N/A	N/A	N/A	N<10	N/A	N/A	N/A	N/A	N/A	cv	N/A
Migrant	N/A	N/A	N/A	N/A		N/A	N/A	N/A	N/A	N/A		N/A	N/A	N/A	N/A	N/A	cv	N/A

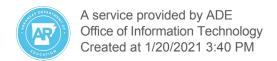
CV is shown instead of a value because the ACT Aspire assessment was not given in school year 2019-2020 due to the COVID-19 outbreak.

^{*}ELP is English Learner Progress toward English language proficiency from ELPA21. Content with ELP is the school growth score. ELP is proportionately weighted in school growth depending on the percentage of students with ELP growth. Schools without a tested grade get growth from their paired school.

															2019-	2020		
	English Language Arts (ELA)	Math	Average ELA + Math (Content)	Science	ELP*	Content** with ELP	English Language Arts (ELA)	Math	Average ELA + Math (Content)	Science	ELP*	Content** with ELP	English Language Arts (ELA)	Math	Average ELA + Math (Content)	Science	ELP*	Content** with ELP
Grade 1																		
All Students	N/A	N/A	N/A	N/A	N<10	N/A	N/A	N/A	N/A	N/A	N<10	N/A	N/A	N/A	N/A	N/A	cv	N/A
African-American	N/A	N/A	N/A	N/A		N/A	N/A	N/A	N/A	N/A		N/A	N/A	N/A	N/A	N/A	cv	N/A
Hispanic	N/A	N/A	N/A	N/A	N<10	N/A	N/A	N/A	N/A	N/A	N<10	N/A	N/A	N/A	N/A	N/A	cv	N/A
Caucasian	N/A	N/A	N/A	N/A	N<10	N/A	N/A	N/A	N/A	N/A		N/A	N/A	N/A	N/A	N/A	cv	N/A
Economically Disadvantaged	N/A	N/A	N/A	N/A	N<10	N/A	N/A	N/A	N/A	N/A	N<10	N/A	N/A	N/A	N/A	N/A	cv	N/A
Non-Economically Disadvantaged	N/A	N/A	N/A	N/A	N<10	N/A	N/A	N/A	N/A	N/A		N/A	N/A	N/A	N/A	N/A	cv	N/A
Students with Disabilities	N/A	N/A	N/A	N/A	N<10	N/A	N/A	N/A	N/A	N/A	N<10	N/A	N/A	N/A	N/A	N/A	cv	N/A
Students without Disabilities	N/A	N/A	N/A	N/A	N<10	N/A	N/A	N/A	N/A	N/A		N/A	N/A	N/A	N/A	N/A	cv	N/A
Current English Learners (EL)	N/A	N/A	N/A	N/A	N<10	N/A	N/A	N/A	N/A	N/A	N<10	N/A	N/A	N/A	N/A	N/A	cv	N/A
Non-English Learners (includes Former EL Monitored 1-4 years)	N/A	N/A	N/A	N/A		N/A	N/A	N/A	N/A	N/A		N/A	N/A	N/A	N/A	N/A	cv	N/A
Former English Learner (Monitored 1-4 years)	N/A	N/A	N/A	N/A		N/A	N/A	N/A	N/A	N/A		N/A	N/A	N/A	N/A	N/A	cv	N/A
Homeless	N/A	N/A	N/A	N/A		N/A	N/A	N/A	N/A	N/A	N<10	N/A	N/A	N/A	N/A	N/A	cv	N/A
Children in Foster Care	N/A	N/A	N/A	N/A		N/A	N/A	N/A	N/A	N/A		N/A	N/A	N/A	N/A	N/A	cv	N/A
Children with Parent that is Military Connected	N/A	N/A	N/A	N/A		N/A	N/A	N/A	N/A	N/A		N/A	N/A	N/A	N/A	N/A	cv	N/A
Gifted and Talented	N/A	N/A	N/A	N/A		N/A	N/A	N/A	N/A	N/A		N/A	N/A	N/A	N/A	N/A	cv	N/A
Female Students	N/A	N/A	N/A	N/A	N<10	N/A	N/A	N/A	N/A	N/A		N/A	N/A	N/A	N/A	N/A	cv	N/A
Male Students	N/A	N/A	N/A	N/A	N<10	N/A	N/A	N/A	N/A	N/A	N<10	N/A	N/A	N/A	N/A	N/A	cv	N/A
Migrant	N/A	N/A	N/A	N/A		N/A	N/A	N/A	N/A	N/A		N/A	N/A	N/A	N/A	N/A	cv	N/A

CV is shown instead of a value because the ACT Aspire assessment was not given in school year 2019-2020 due to the COVID-19 outbreak.

^{*}ELP is English Learner Progress toward English language proficiency from ELPA21. Content with ELP is the school growth score. ELP is proportionately weighted in school growth depending on the percentage of students with ELP growth. Schools without a tested grade get growth from their paired school.





MODULE: Growth																		
															2019-	2020		
	English Language Arts (ELA)	Math	Average ELA + Math (Content)	Science	ELP*	Content** with ELP	English Language Arts (ELA)	Math	Average ELA + Math (Content)	Science	ELP*	Content** with ELP	English Language Arts (ELA)	Math	Average ELA + Math (Content)	Science	ELP*	Content** with ELP
Grade 2																		
All Students	N/A	N/A	N/A	N/A	N<10	N/A	N/A	N/A	N/A	N/A	N<10	N/A	N/A	N/A	N/A	N/A	cv	N/A
African-American	N/A	N/A	N/A	N/A		N/A	N/A	N/A	N/A	N/A		N/A	N/A	N/A	N/A	N/A	cv	N/A
Hispanic	N/A	N/A	N/A	N/A	N<10	N/A	N/A	N/A	N/A	N/A	N<10	N/A	N/A	N/A	N/A	N/A	cv	N/A
Caucasian	N/A	N/A	N/A	N/A	N<10	N/A	N/A	N/A	N/A	N/A	N<10	N/A	N/A	N/A	N/A	N/A	cv	N/A
Economically Disadvantaged	N/A	N/A	N/A	N/A	N<10	N/A	N/A	N/A	N/A	N/A	N<10	N/A	N/A	N/A	N/A	N/A	cv	N/A
Non-Economically Disadvantaged	N/A	N/A	N/A	N/A		N/A	N/A	N/A	N/A	N/A	N<10	N/A	N/A	N/A	N/A	N/A	cv	N/A
Students with Disabilities	N/A	N/A	N/A	N/A	N<10	N/A	N/A	N/A	N/A	N/A	N<10	N/A	N/A	N/A	N/A	N/A	cv	N/A
Students without Disabilities	N/A	N/A	N/A	N/A	N<10	N/A	N/A	N/A	N/A	N/A	N<10	N/A	N/A	N/A	N/A	N/A	cv	N/A
Current English Learners (EL)	N/A	N/A	N/A	N/A	N<10	N/A	N/A	N/A	N/A	N/A	N<10	N/A	N/A	N/A	N/A	N/A	cv	N/A
Non-English Learners (includes Former EL Monitored 1-4 years)	N/A	N/A	N/A	N/A		N/A	N/A	N/A	N/A	N/A		N/A	N/A	N/A	N/A	N/A	cv	N/A
Former English Learner (Monitored 1-4 years)	N/A	N/A	N/A	N/A		N/A	N/A	N/A	N/A	N/A		N/A	N/A	N/A	N/A	N/A	cv	N/A
Homeless	N/A	N/A	N/A	N/A	N<10	N/A	N/A	N/A	N/A	N/A		N/A	N/A	N/A	N/A	N/A	cv	N/A
Children in Foster Care	N/A	N/A	N/A	N/A		N/A	N/A	N/A	N/A	N/A		N/A	N/A	N/A	N/A	N/A	cv	N/A
Children with Parent that is Military Connected	N/A	N/A	N/A	N/A		N/A	N/A	N/A	N/A	N/A		N/A	N/A	N/A	N/A	N/A	cv	N/A
Gifted and Talented	N/A	N/A	N/A	N/A		N/A	N/A	N/A	N/A	N/A		N/A	N/A	N/A	N/A	N/A	cv	N/A
Female Students	N/A	N/A	N/A	N/A	N<10	N/A	N/A	N/A	N/A	N/A	N<10	N/A	N/A	N/A	N/A	N/A	cv	N/A
Male Students	N/A	N/A	N/A	N/A	N<10	N/A	N/A	N/A	N/A	N/A	N<10	N/A	N/A	N/A	N/A	N/A	cv	N/A
Migrant	N/A	N/A	N/A	N/A		N/A	N/A	N/A	N/A	N/A		N/A	N/A	N/A	N/A	N/A	cv	N/A

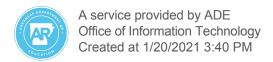
CV is shown instead of a value because the ACT Aspire assessment was not given in school year 2019-2020 due to the COVID-19 outbreak.

^{*}ELP is English Learner Progress toward English language proficiency from ELPA21. Content with ELP is the school growth score. ELP is proportionately weighted in school growth depending on the percentage of students with ELP growth. Schools without a tested grade get growth from their paired school.

															2019-	2020		
	English Language Arts (ELA)	Math	Average ELA + Math (Content)	Science	ELP*	Content** with ELP	English Language Arts (ELA)	Math	Average ELA + Math (Content)	Science	ELP*	Content** with ELP	English Language Arts (ELA)	Math	Average ELA + Math (Content)	Science	ELP*	Content** with ELP
Grade 3																		
All Students	84.4208	88.5770	86.4989	N/A	81.4135	86.0492	86.0895	90.9177	88.5036	N/A	N<10	88.4147	cv	cv	cv	N/A	cv	cv
African-American	N<10	N<10	N<10	N/A	N<10					N/A			cv	cv	cv	N/A	cv	cv
Hispanic	90.3356	88.4280	89.3818	N/A	79.8285	85.4012	88.8477	100.0282	94.4380	N/A	N<10	91.3786	cv	cv	cv	N/A	cv	cv
Caucasian	84.2111	88.0248	86.1179	N/A	N<10	86.1791	85.8860	90.1656	88.0258	N/A	N<10	88.0123	cv	cv	cv	N/A	cv	cv
Economically Disadvantaged	85.6161	87.9056	86.7609	N/A	81.4988	86.0180	83.2019	87.9859	85.5939	N/A	N<10	85.7660	cv	cv	cv	N/A	cv	cv
Non-Economically Disadvantaged	82.9904	89.3806	86.1855	N/A	N<10	86.0920	88.4308	93.2948	90.8628	N/A	N<10	90.7809	cv	cv	cv	N/A	cv	cv
Students with Disabilities	80.3334	77.6807	79.0071	N/A	N<10		74.1074	76.0123	75.0598	N/A	N<10	75.6153	cv	cv	cv	N/A	cv	cv
Students without Disabilities	85.2677	90.8348	88.0513	N/A	81.4135	87.3554	88.1916	93.5327	90.8622	N/A	N<10	90.7613	cv	cv	cv	N/A	cv	cv
Current English Learners (EL)	95.3131	95.8581	95.5856	N/A	81.4135	88.4996	N<10	N<10	N<10	N/A	N<10	89.2638	cv	cv	cv	N/A	cv	cv
Non-English Learners (includes Former EL Monitored 1-4 years)	83.2506	87.7948	85.5227	N/A	N<10		86.1647	90.4642	88.3144	N/A	N<10		cv	cv	cv	N/A	cv	cv
Former English Learner (Monitored 1-4 years)				N/A			N<10	N<10	N<10	N/A	N<10		cv	cv	cv	N/A	cv	cv
Homeless	79.3904	86.7559	83.0732	N/A	N<10	82.6611	N<10	N<10	N<10	N/A	N<10	N<10	cv	cv	cv	N/A	cv	cv
Children in Foster Care				N/A						N/A			cv	cv	cv	N/A	cv	cv
Children with Parent that is Military Connected				N/A						N/A			cv	cv	cv	N/A	cv	cv
Gifted and Talented				N/A						N/A			cv	cv	cv	N/A	cv	cv
Female Students	84.7809	89.5752	87.1781	N/A	N<10	86.7433	87.5001	92.4821	89.9911	N/A	N<10	89.8548	cv	cv	cv	N/A	cv	cv
Male Students	84.1199	87.7430	85.9314	N/A	N<10	85.4517	84.7607	89.4440	87.1023	N/A	N<10	86.9747	cv	cv	cv	N/A	cv	cv
Migrant				N/A						N/A			cv	cv	cv	N/A	cv	cv

CV is shown instead of a value because the ACT Aspire assessment was not given in school year 2019-2020 due to the COVID-19 outbreak.

^{*}ELP is English Learner Progress toward English language proficiency from ELPA21. Content with ELP is the school growth score. ELP is proportionately weighted in school growth depending on the percentage of students with ELP growth. Schools without a tested grade get growth from their paired school.





MODULE: Growth																		
															2019-	2020		
	English Language Arts (ELA)	Math	Average ELA + Math (Content)	Science	ELP*	Content** with ELP	English Language Arts (ELA)	Math	Average ELA + Math (Content)	Science	ELP*	Content** with ELP	English Language Arts (ELA)	Math	Average ELA + Math (Content)	Science	ELP*	Content** with ELP
Grade 4																		
All Students	80.4038	90.4075	85.4057	82.3838	N<10	85.2220	81.3255	87.7815	84.5535	79.9445	N<10	84.5866	cv	cv	cv	cv	cv	cv
African-American							N<10	N<10	N<10	N<10	N<10		cv	cv	cv	cv	cv	cv
Hispanic	82.6517	95.4693	89.0605	83.2228	N<10	86.6446	80.1606	88.8691	84.5148	78.2712	N<10	84.7580	cv	cv	cv	cv	cv	cv
Caucasian	80.1523	90.2263	85.1893	82.5348	N<10	85.1784	81.5288	87.2876	84.4082	80.2719	N<10		cv	cv	cv	cv	cv	cv
Economically Disadvantaged	80.4125	88.7896	84.6010	80.8994	N<10	84.1508	80.5140	85.1374	82.8257	77.7629	N<10	82.6571	cv	cv	cv	cv	cv	cv
Non-Economically Disadvantaged	80.3975	91.5860	85.9917	83.4467	N<10	86.0581	82.0369	90.0997	86.0683	81.8571	N<10	86.3874	cv	cv	cv	cv	cv	cv
Students with Disabilities	78.5499	89.3297	83.9398	80.8924	N<10	83.4534	74.0490	78.4474	76.2482	75.8768	N<10	75.7571	cv	cv	cv	cv	cv	cv
Students without Disabilities	80.8266	90.6533	85.7400	82.7270	N<10	85.6794	83.1115	90.0726	86.5921	80.9429	N<10	86.6996	cv	cv	cv	cv	cv	cv
Current English Learners (EL)	N<10	N<10	N<10	N<10	N<10	84.5246	N<10	N<10	N<10	N<10	N<10	85.5603	cv	cv	cv	cv	cv	cv
Non-English Learners (includes Former EL Monitored 1-4 years)	80.3931	90.1759	85.2845	82.5958	N<10		81.2306	87.7178	84.4742	80.1329	N<10		cv	cv	cv	cv	cv	cv
Former English Learner (Monitored 1-4 years)							N<10	N<10	N<10	N<10	N<10		cv	cv	cv	cv	cv	cv
Homeless	N<10	N<10	N<10	N<10	N<10	N<10	82.6279	88.6314	85.6297	79.1496	N<10	85.1155	cv	cv	cv	cv	cv	cv
Children in Foster Care													cv	cv	cv	cv	cv	cv
Children with Parent that is Military Connected	N<10	N<10	N<10	N<10	N<10								cv	cv	cv	cv	cv	cv
Gifted and Talented	80.1885	92.8093	86.4989	83.9318	N<10		N<10	N<10	N<10	N<10	N<10		cv	cv	cv	cv	cv	cv
Female Students	80.6195	90.7906	85.7051	81.7817	N<10	85.7794	83.3218	86.8944	85.1081	80.7003	N<10	84.5144	cv	cv	cv	cv	cv	cv
Male Students	80.1477	89.9526	85.0501	83.1102	N<10	84.6000	79.4147	88.6307	84.0227	79.2210	N<10	84.6577	cv	cv	cv	cv	cv	cv
Migrant	N<10	N<10	N<10	N<10	N<10	N<10							cv	cv	cv	cv	cv	cv


CV is shown instead of a value because the ACT Aspire assessment was not given in school year 2019-2020 due to the COVID-19 outbreak.

^{*}ELP is English Learner Progress toward English language proficiency from ELPA21. Content with ELP is the school growth score. ELP is proportionately weighted in school growth depending on the percentage of students with ELP growth. Schools without a tested grade get growth from their paired school.

															2019-	2020		
	English Language Arts (ELA)	Math	Average ELA + Math (Content)	Science	ELP*	Content** with ELP	English Language Arts (ELA)	Math	Average ELA + Math (Content)	Science	ELP*	Content** with ELP	English Language Arts (ELA)	Math	Average ELA + Math (Content)	Science	ELP*	Content** with ELP
Grade 5																		
All Students	85.0871	88.3247	86.7059	84.3020	N<10	86.7069	82.4359	84.7604	83.5982	82.9128	N<10	83.9422	cv	cv	cv	cv	cv	cv
African-American	N<10	N<10	N<10	N<10	N<10								cv	cv	cv	cv	cv	cv
Hispanic	86.7739	88.2716	87.5228	88.5576	N<10	87.0794	84.9894	83.2730	84.1312	81.8704	N<10	87.6668	cv	cv	cv	cv	cv	cv
Caucasian	85.0683	88.8623	86.9653	84.3945	N<10		82.4734	84.9530	83.7132	83.1633	N<10	83.7322	cv	cv	cv	cv	cv	cv
Economically Disadvantaged	85.4060	90.1832	87.7946	83.2013	N<10	87.6351	80.9883	82.9320	81.9602	80.2682	N<10	82.8427	cv	cv	cv	cv	cv	cv
Non-Economically Disadvantaged	84.8831	87.1353	86.0092	85.0160	N<10	86.0597	83.4606	86.0547	84.7576	84.7848	N<10		cv	cv	cv	cv	cv	cv
Students with Disabilities	84.3356	87.9520	86.1438	80.2741	N<10		78.5387	81.9920	80.2653	86.1905	N<10	82.3083	cv	cv	cv	cv	cv	cv
Students without Disabilities	85.2331	88.3970	86.8151	85.0450	N<10	86.8103	83.3159	85.3855	84.3507	82.1727	N<10		cv	cv	cv	cv	cv	cv
Current English Learners (EL)	N<10	N<10	N<10	N<10	N<10	88.7953	N<10	N<10	N<10	N<10	N<10	N<10	cv	cv	cv	cv	cv	cv
Non-English Learners (includes Former EL Monitored 1-4 years)	84.9539	88.1091	86.5315	83.9679	N<10		82.3673	84.6731	83.5202	83.0592	N<10		cv	cv	cv	cv	cv	cv
Former English Learner (Monitored 1-4 years)							N<10	N<10	N<10	N<10	N<10		cv	cv	cv	cv	cv	cv
Homeless	N<10	N<10	N<10	N<10	N<10		77.3408	83.1269	80.2338	80.5136	N<10		cv	cv	cv	cv	cv	cv
Children in Foster Care													cv	cv	cv	cv	cv	cv
Children with Parent that is Military Connected	N<10	N<10	N<10	N<10	N<10		N<10	N<10	N<10	N<10	N<10		cv	cv	cv	cv	cv	cv
Gifted and Talented	86.1420	95.6806	90.9113	84.3426	N<10	91.5822	85.4415	102.1281	93.7848	88.5811	N<10		cv	cv	cv	cv	cv	cv
Female Students	84.7497	89.7469	87.2483	83.9397	N<10	87.1827	82.9121	84.4913	83.7017	83.1119	N<10		cv	cv	cv	cv	cv	cv
Male Students	85.4415	86.8314	86.1364	84.6889	N<10	86.1929	81.8781	85.0756	83.4769	82.6796	N<10	84.2124	CV	cv	CV	CV	cv	CV
Migrant	N<10	N<10	N<10	N<10	N<10		N<10	N<10	N<10	N<10	N<10		cv	cv	cv	cv	cv	cv

CV is shown instead of a value because the ACT Aspire assessment was not given in school year 2019-2020 due to the COVID-19 outbreak.

^{*}ELP is English Learner Progress toward English language proficiency from ELPA21. Content with ELP is the school growth score. ELP is proportionately weighted in school growth depending on the percentage of students with ELP growth. Schools without a tested grade get growth from their paired school.





MODULE: Growth

MODULE: Growth																		
									2018-	2019					2019-	2020		
	English Language Arts (ELA)	Math	Average ELA + Math (Content)	Science	ELP*	Content** with ELP	English Language Arts (ELA)	Math	Average ELA + Math (Content)	Science	ELP*	Content** with ELP	English Language Arts (ELA)	Math	Average ELA + Math (Content)	Science	ELP*	Content** with ELP
Grade 6																		
All Students	86.8527	84.0980	85.4754	80.9438	N<10	85.3998	83.9872	77.8851	80.9362	81.6965	N<10	81.2063	cv	cv	cv	cv	cv	cv
African-American	N<10	N<10	N<10	N<10	N<10		N<10	N<10	N<10	N<10	N<10		cv	cv	cv	cv	cv	cv
Hispanic	N<10	N<10	N<10	N<10	N<10	N<10	87.6692	81.3740	84.5216	81.7285	N<10	85.6297	cv	cv	cv	cv	cv	cv
Caucasian	86.4315	83.6649	85.0482	80.6397	N<10		83.8276	78.1126	80.9701	81.9418	N<10		cv	CV	CV	CV	cv	cv
Economically Disadvantaged	87.5636	82.3078	84.9357	79.1472	N<10	84.7751	85.4444	76.5335	80.9889	82.5649	N<10	81.6829	cv	cv	cv	cv	cv	cv
Non-Economically Disadvantaged	86.3449	85.3767	85.8608	82.2271	N<10		83.1597	78.6528	80.9062	81.2034	N<10		cv	cv	cv	cv	cv	cv
Students with Disabilities	81.3332	82.5804	81.9568	77.5099	N<10	81.7830	81.2252	70.2421	75.7336	84.0834	N<10	75.8515	cv	cv	cv	cv	cv	cv
Students without Disabilities	87.7950	84.3571	86.0761	81.5301	N<10		84.4433	79.1473	81.7953	81.3024	N<10	82.1067	cv	cv	CV	CV	cv	cv
Current English Learners (EL)	N<10	N<10	N<10	N<10	N<10	N<10	N<10	N<10	N<10	N<10	N<10	N<10	cv	cv	CV	CV	cv	cv
Non-English Learners (includes Former EL Monitored 1-4 years)	86.7586	83.8451	85.3018	80.9082	N<10		83.8086	77.8626	80.8356	81.8997	N<10		cv	cv	cv	cv	cv	cv
Former English Learner (Monitored 1-4 years)							N<10	N<10	N<10	N<10	N<10		cv	cv	cv	cv	cv	cv
Homeless	N<10	N<10	N<10	N<10	N<10		N<10	N<10	N<10	N<10	N<10		cv	cv	cv	cv	cv	cv
Children in Foster Care													cv	cv	cv	CV	cv	cv
Children with Parent that is Military Connected	N<10	N<10	N<10	N<10	N<10		N<10	N<10	N<10	N<10	N<10		cv	cv	cv	cv	cv	cv
Gifted and Talented	84.7189	86.3111	85.5150	81.2615	N<10		84.1412	81.0872	82.6142	79.3517	N<10		cv	cv	cv	cv	cv	cv
Female Students	87.8775	85.9180	86.8978	82.8095	N<10	86.7919	83.7949	76.8301	80.3125	81.0308	N<10	80.4933	cv	cv	cv	cv	cv	cv
Male Students	85.8833	82.3764	84.1298	79.1790	N<10	84.0820	84.1766	78.9237	81.5501	82.3518	N<10	81.8980	cv	cv	CV	CV	cv	cv
Migrant	N<10	N<10	N<10	N<10	N<10		N<10	N<10	N<10	N<10	N<10		cv	cv	cv	cv	cv	cv

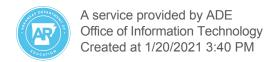
CV is shown instead of a value because the ACT Aspire assessment was not given in school year 2019-2020 due to the COVID-19 outbreak.

^{*}ELP is English Learner Progress toward English language proficiency from ELPA21. Content with ELP is the school growth score. ELP is proportionately weighted in school growth depending on the percentage of students with ELP growth. Schools without a tested grade get growth from their paired school.

													,					
				2018					2018-	2019					2019-	2020		
	English Language Arts (ELA)	Math	Average ELA + Math (Content)	Science	ELP*	Content** with ELP	English Language Arts (ELA)	Math	Average ELA + Math (Content)	Science	ELP*	Content** with ELP	English Language Arts (ELA)	Math	Average ELA + Math (Content)	Science	ELP*	Content** with ELP
Grade 7																		
All Students	77.2371	73.8584	75.5477	77.9806	N<10	75.6586	78.7208	72.5073	75.6141	81.7252	N<10	75.7284	cv	cv	cv	cv	cv	cv
African-American	N<10	N<10	N<10	N<10	N<10		N<10	N<10	N<10	N<10	N<10		cv	cv	cv	cv	cv	cv
Hispanic	78.9527	71.0920	75.0224	79.1397	N<10	76.1680	N<10	N<10	N<10	N<10	N<10	N<10	cv	cv	cv	cv	cv	cv
Caucasian	77.1156	74.0568	75.5862	77.9936	N<10		78.6239	72.6032	75.6136	81.2113	N<10		cv	cv	cv	cv	cv	cv
Economically Disadvantaged	76.7743	71.6129	74.1936	77.0792	N<10	74.5132	79.6568	72.2651	75.9610	81.6621	N<10	76.2196	cv	cv	cv	cv	cv	cv
Non-Economically Disadvantaged	77.4929	75.1001	76.2965	78.4790	N<10	76.3246	78.0161	72.6896	75.3529	81.7727	N<10		cv	cv	cv	cv	cv	cv
Students with Disabilities	72.0448	78.3550	75.1999	75.5092	N<10	75.7495	82.2247	73.2940	77.7594	81.6117	N<10	78.4741	cv	cv	cv	cv	cv	cv
Students without Disabilities	78.1642	73.0555	75.6099	78.4219	N<10	75.6401	78.1776	72.3853	75.2815	81.7428	N<10		cv	cv	cv	cv	cv	cv
Current English Learners (EL)	N<10	N<10	N<10	N<10	N<10	N<10	N<10	N<10	N<10	N<10	N<10	N<10	cv	cv	cv	cv	cv	cv
Non-English Learners (includes Former EL Monitored 1-4 years)	77.2207	73.9302	75.5755	77.9786	N<10		78.5819	72.4998	75.5409	81.5849	N<10		cv	cv	cv	cv	cv	cv
Former English Learner (Monitored 1-4 years)	N<10	N<10	N<10	N<10	N<10								cv	cv	cv	cv	cv	cv
Homeless	N<10	N<10	N<10	N<10	N<10		N<10	N<10	N<10	N<10	N<10		cv	cv	cv	cv	cv	cv
Children in Foster Care	N<10	N<10	N<10	N<10	N<10								cv	cv	cv	cv	cv	cv
Children with Parent that is Military Connected	N<10	N<10	N<10	N<10	N<10		N<10	N<10	N<10	N<10	N<10		cv	cv	cv	cv	cv	cv
Gifted and Talented	79.8348	76.3996	78.1172	77.6102	N<10		76.0046	70.2701	73.1374	80.3370	N<10		cv	cv	cv	cv	cv	cv
Female Students	79.0883	73.5940	76.3412	78.3155	N<10	76.4516	80.7990	74.1929	77.4960	82.5312	N<10		cv	cv	cv	cv	cv	cv
Male Students	75.9951	74.0358	75.0154	77.7559	N<10	75.1035	76.8292	70.9729	73.9011	80.9915	N<10	74.1399	cv	cv	cv	cv	cv	cv
Migrant							N<10	N<10	N<10	N<10	N<10		cv	cv	cv	cv	cv	cv

CV is shown instead of a value because the ACT Aspire assessment was not given in school year 2019-2020 due to the COVID-19 outbreak.

*ELP is English Learner Progress toward English language proficiency from ELPA21. Content with ELP is the school growth score. ELP is proportionately weighted in school growth depending on the percentage of students with ELP growth. Schools without a tested grade get growth from their paired school.





Math 74.4952 N<10	Average ELA + Math (Content)	2018 Science	ELP*	Content** with ELP	English		2018-	2019					2019-	2020		
74.4952	ELA + Math (Content)	Science	ELP*	Content**	English											
				WIGH ELF	Language Arts (ELA)	Math	Average ELA + Math (Content)	Science	ELP*	Content** with ELP	English Language Arts (ELA)	Math	Average ELA + Math (Content)	Science	ELP*	Content** with ELP
N -10	77.0377	77.4077	N<10	77.2533	80.4613	75.5841	78.0227	81.5460	N<10	78.3510	cv	cv	cv	cv	cv	cv
IN< TO	N<10	N<10	N<10		N<10	N<10	N<10	N<10	N<10		cv	cv	cv	cv	cv	cv
N<10	N<10	N<10	N<10	80.7414	84.6564	77.6397	81.1481	80.9131	N<10	83.1371	cv	cv	cv	cv	cv	cv
73.8999	76.5941	76.9305	N<10		79.8875	75.0384	77.4630	81.4423	N<10		cv	cv	cv	cv	cv	cv
74.6480	78.2227	77.0451	N<10	78.5498	81.7775	75.1534	78.4654	80.9817	N<10	78.5676	cv	cv	cv	cv	cv	cv
74.3774	76.1236	77.6874	N<10		79.7957	75.8019	77.7988	81.8382	N<10	78.2391	cv	cv	cv	cv	cv	cv
75.5001	80.0279	73.8869	N<10	78.4761	82.5760	69.9726	76.2743	77.5812	N<10	77.8857	cv	cv	cv	cv	cv	cv
74.3776	76.6875	77.8201	N<10	77.0952	80.1460	76.4209	78.2834	82.1478	N<10	78.4273	cv	cv	cv	cv	cv	cv
N<10	N<10	N<10	N<10	81.8691	N<10	N<10	N<10	N<10	N<10	N<10	cv	cv	cv	cv	cv	cv
74.2556	76.7448	77.2771	N<10		80.2482	75.8393	78.0438	81.7426	N<10		cv	cv	cv	cv	cv	cv
N<10	N<10	N<10	N<10		N<10	N<10	N<10	N<10	N<10		cv	cv	cv	cv	cv	cv
N<10	N<10	N<10	N<10	N<10							cv	cv	cv	cv	cv	cv
											CV	cv	cv	cv	cv	cv
N<10	N<10	N<10	N<10		N<10	N<10	N<10	N<10	N<10		cv	cv	cv	cv	cv	cv
73.8584	76.7538	79.9015	N<10		80.5803	77.1233	78.8518	80.2027	N<10		cv	cv	cv	cv	cv	cv
76.0649	78.3345	78.9867	N<10	78.9773	81.8750	78.2052	80.0401	81.2890	N<10	80.6711	cv	cv	cv	cv	cv	cv
72.5260	75.4109	75.4268	N<10	75.0835	70 5000											
	, 5.4105	70.4208	IN<10	75.0835	79.5008	73.8030	76.6519	81.7141	N<10	76.7560	CV	cv	cv	cv	cv	cv
	74.3774 75.5001 74.3776 N<10 74.2556 N<10 N<10 N<10 73.8584 76.0649	74.3774 76.1236 75.5001 80.0279 74.3776 76.6875 N<10 N<10 74.2556 76.7448 N<10 N<10 N<10 N<10 N<10 N<10 N<10 N<10 N<10	74.3774 76.1236 77.6874 75.5001 80.0279 73.8869 74.3776 76.8875 77.8201 N-10 N-10 N-10 74.2556 76.7448 77.2771 N-10 73.8584 76.7538 79.9015 76.0649 78.3345 78.9867	74.3774 76.1236 77.6874 N<10 75.5001 80.0279 73.8869 N<10 74.3776 76.6875 77.8201 N<10	74.3774 76.1236 77.6874 N<10 79.7957 75.8019 77.7988 75.5001 80.0279 73.8869 N<10	74.3774 76.1236 77.6874 N<10	74.3774 76.1236 77.6874 N<10 79.7957 75.8019 77.7988 81.8382 N<10 75.5001 80.0279 73.8869 N<10	74.3774 76.1236 77.6874 N<10 79.7957 75.8019 77.7988 81.8382 N<10 78.2391 75.5001 80.0279 73.8869 N<10	74.3774 76.1236 77.6874 N<10 79.7957 75.8019 77.7988 81.8382 N<10 78.2391 CV 75.5001 80.0279 73.8869 N<10	74.3774 76.1236 77.6874 N<10	74.3774 76.1236 77.6874 N<10	74.3774 76.1236 77.6874 N-10 79.7957 75.8019 77.7988 81.8382 N-10 78.2391 CV <	74.3774 76.1236 77.6874 N<10 79.7957 75.8019 77.7988 81.8382 N<10 78.2391 CV <			


CV is shown instead of a value because the ACT Aspire assessment was not given in school year 2019-2020 due to the COVID-19 outbreak.

^{*}ELP is English Learner Progress toward English language proficiency from ELPA21. Content with ELP is the school growth score. ELP is proportionately weighted in school growth depending on the percentage of students with ELP growth. Schools without a tested grade get growth from their paired school.

													,					
									2018-	2019					2019-	2020		
	English Language Arts (ELA)	Math	Average ELA + Math (Content)	Science	ELP*	Content** with ELP	English Language Arts (ELA)	Math	Average ELA + Math (Content)	Science	ELP*	Content** with ELP	English Language Arts (ELA)	Math	Average ELA + Math (Content)	Science	ELP*	Content** with ELP
Grade 9																		
All Students	82.8942	83.0620	82.9781	83.6731	N<10	83.3946	82.4607	78.8548	80.6578	80.8631	N<10	81.2128	cv	cv	cv	cv	cv	cv
African-American	N<10	N<10	N<10	N<10	N<10		N<10	N<10	N<10	N<10	N<10		cv	cv	cv	cv	cv	cv
Hispanic	N<10	N<10	N<10	N<10	N<10	83.8346	84.5623	79.8494	82.2059	83.9134	N<10	85.3104	cv	cv	cv	cv	cv	cv
Caucasian	83.3548	83.7483	83.5515	83.8980	N<10		81.9211	78.8453	80.3832	80.2507	N<10		cv	cv	cv	cv	cv	cv
Economically Disadvantaged	81.9784	81.2244	81.6014	79.6321	N<10	82.0887	83.6118	78.8271	81.2194	80.5709	N<10	82.3379	cv	cv	cv	cv	cv	cv
Non-Economically Disadvantaged	83.3521	83.9808	83.6665	85.6937	N<10	84.0810	81.5636	78.8764	80.2200	81.0908	N<10		cv	cv	cv	cv	cv	cv
Students with Disabilities	82.5782	85.4020	83.9901	82.0524	N<10		88.5516	83.5802	86.0659	87.9069	N<10	85.2790	cv	cv	cv	cv	cv	cv
Students without Disabilities	82.9246	82.8371	82.8808	83.8290	N<10	83.3400	81.4651	78.0824	79.7737	79.7117	N<10	80.5040	cv	cv	cv	cv	cv	cv
Current English Learners (EL)	N<10	N<10	N<10	N<10	N<10	84.7254	N<10	N<10	N<10	N<10	N<10	88.3741	cv	cv	cv	cv	cv	cv
Non-English Learners (includes Former EL Monitored 1-4 years)	83.2257	83.3193	83.2725	83.8730	N<10		82.0825	78.5842	80.3333	80.8661	N<10		cv	cv	cv	cv	cv	cv
Former English Learner (Monitored 1-4 years)							N<10	N<10	N<10	N<10	N<10		cv	cv	cv	cv	cv	cv
Homeless	N<10	N<10	N<10	N<10	N<10	N<10	N<10	N<10	N<10	N<10	N<10		cv	cv	cv	cv	cv	cv
Children in Foster Care	N<10	N<10	N<10	N<10	N<10								cv	cv	cv	cv	cv	cv
Children with Parent that is Military Connected													cv	cv	cv	cv	cv	cv
Gifted and Talented	81.7117	84.0539	82.8828	86.9159	N<10		80.7154	78.4717	79.5935	81.2803	N<10		cv	cv	cv	cv	cv	cv
Female Students	81.7848	83.6508	82.7178	84.8502	N<10	83.0873	82.4082	78.4760	80.4421	78.3381	N<10	81.4456	cv	cv	cv	cv	cv	cv
Male Students	83.8247	82.5682	83.1965	82.6859	N<10	83.6499	82.5197	79.2801	80.8999	83.6982	N<10	80.9489	cv	cv	cv	cv	cv	cv
Migrant													cv	cv	cv	cv	cv	cv

CV is shown instead of a value because the ACT Aspire assessment was not given in school year 2019-2020 due to the COVID-19 outbreak.

^{*}ELP is English Learner Progress toward English language proficiency from ELPA21. Content with ELP is the school growth score. ELP is proportionately weighted in school growth depending on the percentage of students with ELP growth. Schools without a tested grade get growth from their paired school.





MODULE: Growth																		
															2019-	2020		
	English Language Arts (ELA)	Math	Average ELA + Math (Content)	Science	ELP*	Content** with ELP	English Language Arts (ELA)	Math	Average ELA + Math (Content)	Science	ELP*	Content** with ELP	English Language Arts (ELA)	Math	Average ELA + Math (Content)	Science	ELP*	Content** with ELP
Grade 10																		
All Students	83.3391	80.5272	81.9332	82.0185	N<10	82.0346	83.8165	84.6565	84.2365	84.9224	N<10	83.5817	cv	cv	cv	cv	cv	cv
African-American	N<10	N<10	N<10	N<10	N<10		N<10	N<10	N<10	N<10	N<10		cv	cv	cv	cv	cv	cv
Hispanic	N<10	N<10	N<10	N<10	N<10	81.3154	N<10	N<10	N<10	N<10	N<10	75.2203	cv	cv	cv	cv	cv	cv
Caucasian	83.2894	80.8986	82.0940	82.0199	N<10		83.6958	84.9952	84.3455	85.2462	N<10		cv	cv	cv	cv	cv	cv
Economically Disadvantaged	84.1573	80.0548	82.1060	81.3113	N<10	82.3505	86.0614	85.0671	85.5642	84.0402	N<10	84.4268	cv	cv	cv	cv	cv	cv
Non-Economically Disadvantaged	82.8290	80.8218	81.8254	82.4594	N<10		82.6171	84.4371	83.5271	85.3937	N<10	83.1020	cv	cv	cv	cv	cv	cv
Students with Disabilities	83.3974	78.5211	80.9592	84.0380	N<10	80.7857	93.3256	89.5311	91.4283	91.2199	N<10		cv	cv	cv	cv	cv	cv
Students without Disabilities	83.3317	80.7803	82.0560	81.7638	N<10	82.2004	82.6754	84.0715	83.3734	84.1667	N<10	82.6763	cv	cv	cv	cv	cv	cv
Current English Learners (EL)	N<10	N<10	N<10	N<10	N<10	N<10	N<10	N<10	N<10	N<10	N<10	N<10	cv	cv	cv	cv	cv	cv
Non-English Learners (includes Former EL Monitored 1-4 years)	83.2105	80.3634	81.7870	81.7363	N<10		83.6632	84.9610	84.3121	85.0236	N<10		cv	cv	cv	cv	cv	cv
Former English Learner (Monitored 1-4 years)	N<10	N<10	N<10	N<10	N<10		N<10	N<10	N<10	N<10	N<10		cv	cv	cv	cv	cv	cv
Homeless	N<10	N<10	N<10	N<10	N<10	N<10	N<10	N<10	N<10	N<10	N<10	N<10	cv	cv	cv	cv	cv	cv
Children in Foster Care	N<10	N<10	N<10	N<10	N<10		N<10	N<10	N<10	N<10	N<10		cv	cv	cv	cv	cv	cv
Children with Parent that is Military Connected	N<10	N<10	N<10	N<10	N<10		N<10	N<10	N<10	N<10	N<10		cv	cv	cv	cv	cv	cv
Gifted and Talented	81.8337	78.7762	80.3049	80.7390	N<10		77.5962	81.3915	79.4939	82.8078	N<10		cv	cv	cv	cv	cv	cv
Female Students	83.0524	82.9781	83.0153	82.2857	N<10	83.3712	82.9545	83.0611	83.0078	81.6545	N<10	83.0142	cv	cv	cv	cv	cv	cv
Male Students	83.5302	78.8933	81.2118	81.8404	N<10	81.1494	84.5372	85.9903	85.2637	87.6545	N<10	84.0428	cv	cv	cv	cv	cv	CV
Migrant	N<10	N<10	N<10	N<10	N<10		N<10	N<10	N<10	N<10	N<10		cv	cv	cv	cv	cv	cv


CV is shown instead of a value because the ACT Aspire assessment was not given in school year 2019-2020 due to the COVID-19 outbreak.

^{*}ELP is English Learner Progress toward English language proficiency from ELPA21. Content with ELP is the school growth score. ELP is proportionately weighted in school growth depending on the percentage of students with ELP growth. Schools without a tested grade get growth from their paired school.

															2019-	2020		CV						
	English Language Arts (ELA)	Math	Average ELA + Math (Content)	Science	ELP*	Content** with ELP	English Language Arts (ELA)	Math	Average ELA + Math (Content)	Science	ELP*	Content** with ELP	English Language Arts (ELA)	Math	Average ELA + Math (Content)	Science	ELP*	Content** with ELP						
Grade 11																								
All Students	N<10	N<10	N<10	N<10	N<10		N<10	N<10	N<10	N<10	N<10		cv	cv	cv	cv	cv	cv						
African-American													cv	cv	cv	cv	cv	cv						
Hispanic	N<10	N<10	N<10	N<10	N<10		N<10	N<10	N<10	N<10	N<10		cv	cv	cv	cv	cv	cv						
Caucasian													cv	cv	cv	cv	cv	cv						
Economically Disadvantaged	N<10	N<10	N<10	N<10	N<10		N<10	N<10	N<10	N<10	N<10		cv	cv	cv	cv	cv	cv						
Non-Economically Disadvantaged													cv	cv	cv	cv	cv	cv						
Students with Disabilities													cv	cv	cv	cv	cv	cv						
Students without Disabilities	N<10	N<10	N<10	N<10	N<10		N<10	N<10	N<10	N<10	N<10		CV	cv	cv	cv	cv	cv						
Current English Learners (EL)	N<10	N<10	N<10	N<10	N<10		N<10	N<10	N<10	N<10	N<10		cv	cv	cv	cv	cv	cv						
Non-English Learners (includes Former EL Monitored 1-4 years)													cv	cv	cv	cv	cv	cv						
Former English Learner (Monitored 1-4 years)													cv	cv	cv	cv	cv	cv						
Homeless													cv	cv	cv	cv	cv	cv						
Children in Foster Care													cv	cv	cv	cv	cv	cv						
Children with Parent that is Military Connected													cv	cv	cv	cv	cv	cv						
Gifted and Talented													cv	cv	cv	cv	cv	cv						
Female Students	N<10	N<10	N<10	N<10	N<10		N<10	N<10	N<10	N<10	N<10		cv	cv	cv	cv	cv	cv						
Male Students													CV	cv	cv	cv	cv	cv						
Migrant													cv	cv	cv	cv	cv	cv						

CV is shown instead of a value because the ACT Aspire assessment was not given in school year 2019-2020 due to the COVID-19 outbreak.

^{*}ELP is English Learner Progress toward English language proficiency from ELPA21. Content with ELP is the school growth score. ELP is proportionately weighted in school growth depending on the percentage of students with ELP growth. Schools without a tested grade get growth from their paired school.





MODULE: Growth																				
															2019-	2019-2020				
	English Language Arts (ELA)	Math	Average ELA + Math (Content)	Science	ELP*	Content** with ELP	English Language Arts (ELA)	Math	Average ELA + Math (Content)	Science	ELP*	Content** with ELP	English Language Arts (ELA)	Math	Average ELA + Math (Content)	Science	ELP*	Content** with ELP		
Grade 12																				
All Students	N/A	N/A	N/A	N/A	N<10		N/A	N/A	N/A	N/A	N<10		N/A	N/A	N/A	N/A	cv	N/A		
African-American	N/A	N/A	N/A	N/A			N/A	N/A	N/A	N/A			N/A	N/A	N/A	N/A	cv	N/A		
Hispanic	N/A	N/A	N/A	N/A	N<10		N/A	N/A	N/A	N/A	N<10		N/A	N/A	N/A	N/A	cv	N/A		
Caucasian	N/A	N/A	N/A	N/A			N/A	N/A	N/A	N/A			N/A	N/A	N/A	N/A	cv	N/A		
Economically Disadvantaged	N/A	N/A	N/A	N/A	N<10		N/A	N/A	N/A	N/A	N<10		N/A	N/A	N/A	N/A	cv	N/A		
Non-Economically Disadvantaged	N/A	N/A	N/A	N/A	N<10		N/A	N/A	N/A	N/A			N/A	N/A	N/A	N/A	cv	N/A		
Students with Disabilities	N/A	N/A	N/A	N/A			N/A	N/A	N/A	N/A			N/A	N/A	N/A	N/A	cv	N/A		
Students without Disabilities	N/A	N/A	N/A	N/A	N<10		N/A	N/A	N/A	N/A	N<10		N/A	N/A	N/A	N/A	cv	N/A		
Current English Learners (EL)	N/A	N/A	N/A	N/A	N<10		N/A	N/A	N/A	N/A	N<10		N/A	N/A	N/A	N/A	cv	N/A		
Non-English Learners (includes Former EL Monitored 1-4 years)	N/A	N/A	N/A	N/A			N/A	N/A	N/A	N/A			N/A	N/A	N/A	N/A	cv	N/A		
Former English Learner (Monitored 1-4 years)	N/A	N/A	N/A	N/A			N/A	N/A	N/A	N/A			N/A	N/A	N/A	N/A	cv	N/A		
Homeless	N/A	N/A	N/A	N/A			N/A	N/A	N/A	N/A			N/A	N/A	N/A	N/A	cv	N/A		
Children in Foster Care	N/A	N/A	N/A	N/A			N/A	N/A	N/A	N/A			N/A	N/A	N/A	N/A	cv	N/A		
Children with Parent that is Military Connected	N/A	N/A	N/A	N/A			N/A	N/A	N/A	N/A			N/A	N/A	N/A	N/A	cv	N/A		
Gifted and Talented	N/A	N/A	N/A	N/A			N/A	N/A	N/A	N/A			N/A	N/A	N/A	N/A	cv	N/A		
Female Students	N/A	N/A	N/A	N/A	N<10		N/A	N/A	N/A	N/A	N<10		N/A	N/A	N/A	N/A	cv	N/A		
Male Students	N/A	N/A	N/A	N/A	N<10		N/A	N/A	N/A	N/A			N/A	N/A	N/A	N/A	cv	N/A		
Migrant	N/A	N/A	N/A	N/A			N/A	N/A	N/A	N/A			N/A	N/A	N/A	N/A	cv	N/A		


CV is shown instead of a value because the ACT Aspire assessment was not given in school year 2019-2020 due to the COVID-19 outbreak.

^{*}ELP is English Learner Progress toward English language proficiency from ELPA21. Content with ELP is the school growth score. ELP is proportionately weighted in school growth depending on the percentage of students with ELP growth. Schools without a tested grade get growth from their paired school.

									2018-	2019					2019-	2020							
	English Language Arts (ELA)	Math	Average ELA + Math (Content)	Science	ELP*	Content** with ELP	English Language Arts (ELA)	Math	Average ELA + Math (Content)	Science	ELP*	Content** with ELP	English Language Arts (ELA)	Math	Average ELA + Math (Content)	Science	ELP*	Content** with ELP					
All Grades																							
All Students	82.5017	83.0329	82.7674	81.1946	82.8133	82.7701	82.3229	81.5730	81.9479	81.9017	87.0675	82.1823	cv	cv	cv	cv	cv	cv					
African-American	82.6604	78.8680	80.7642	76.6200	N<10		81.5355	80.0030	80.7693	83.7414	N<10		cv	cv	cv	cv	cv	cv					
Hispanic	84.4893	84.6406	84.5538	82.8429	82.5251	83.7239	84.5545	83.4060	83.9803	81.8956	86.6532	84.9409	cv	cv	cv	cv	cv	cv					
Caucasian	82.3593	82.9224	82.6408	81.1248	N<10	82.6373	82.1523	81.4562	81.8043	81.9084	N<10	81.8362	cv	cv	cv	cv	cv	cv					
Economically Disadvantaged	83.2043	82.5501	82.8767	79.7359	81.9895	82.7771	82.3598	80.6013	81.4805	80.8823	86.5290	81.9366	cv	cv	cv	cv	cv	cv					
Non-Economically Disadvantaged	82.0102	83.3715	82.6908	82.1360	N<10	82.7646	82.2976	82.2408	82.2692	82.5880	N<10	82.3657	cv	cv	cv	cv	cv	cv					
Students with Disabilities	80.3955	82.3427	81.3691	79.0560	76.7299	80.8882	80.6049	77.6674	79.1361	82.8466	87.6914	79.9625	cv	cv	cv	cv	cv	cv					
Students without Disabilities	82.8503	83.1471	82.9986	81.5332	85.0615	83.1001	82.6251	82.2599	82.4425	81.7350	86.7556	82.5988	cv	cv	cv	cv	cv	cv					
Current English Learners (EL)	87.3088	89.0263	88.1132	82.7867	82.8133	84.9333	86.9511	84.8511	85.9011	78.6440	87.0675	86.5849	cv	cv	cv	cv	cv	cv					
Non-English Learners (includes Former EL Monitored 1-4 years)	82.3034	82.7797	82.5415	81.1416	N<10		82.1607	81.4581	81.8094	82.0069	N<10		cv	cv	cv	cv	cv	cv					
Former English Learner (Monitored 1-4 years)	N<10	N<10	N<10	N<10	N<10		88.1136	87.0825	87.5980	87.8048	N<10		cv	cv	cv	cv	cv	cv					
Homeless	84.1977	84.3582	84.2780	80.6188	N<10	84.6307	79.4540	80.4542	79.9541	81.1336	N<10	79.9851	cv	cv	cv	cv	cv	cv					
Children in Foster Care	N<10	N<10	N<10	N<10	N<10		N<10	N<10	N<10	N<10	N<10		cv	cv	cv	cv	cv	cv					
Children with Parent that is Military Connected	N<10	N<10	N<10	N<10	N<10		N<10	N<10	N<10	N<10	N<10		cv	cv	cv	cv	cv	cv					
Gifted and Talented	81.7966	82.5873	82.1919	81.6378	N<10	82.3098	80.6665	82.4338	81.5502	82.4760	N<10		cv	cv	cv	cv	cv	cv					
Female Students	82.8913	84.3729	83.6319	81.8189	84.5139	83.6840	83.1954	81.9244	82.5599	81.3152	87.8440	82.7948	cv	cv	cv	CV	cv	cv					
Male Students	82.1473	81.8117	81.9795	80.6158	81.1658	81.9341	81.4998	81.2415	81.3707	82.4526	86.3773	81.6062	cv	cv	cv	CV	CV	CV					
Migrant	N<10	N<10	N<10	N<10	N<10	N<10	N<10	N<10	N<10	N<10	N<10		cv	cv	cv	cv	cv	cv					

CV is shown instead of a value because the ACT Aspire assessment was not given in school year 2019-2020 due to the COVID-19 outbreak.

^{*}ELP is English Learner Progress toward English language proficiency from ELPA21. Content with ELP is the school growth score. ELP is proportionately weighted in school growth depending on the percentage of students with ELP growth. Schools without a tested grade get growth from their paired school.





MODULE: English Language Proficiency of English Learners on English Language Proficiency Exam (ELPA21)

		2017-2018					2019-2020		
	Number ELs Tested	Number ELs Proficient	Percent ELs Proficient	Number ELs Tested	Number ELs Proficient	Percent ELs Proficient	Number ELs Tested	Number ELs Proficient	Percent ELs Proficient
Grade All	68	17	25.00 %	63	13	20.63 %	63	10	15.87 %
Grade K	N<10	N<10	N<10	RV	RV	<5%	N<10	N<10	N<10
Grade 01	N<10	N<10	N<10	N<10	N<10	N<10	14	1	7.14 %
Grade 02	N<10	N<10	N<10	N<10	N<10	N<10	N<10	N<10	N<10
Grade 03	13	8	61.54 %	N<10	N<10	N<10	N<10	N<10	N<10
Grade 04	N<10	N<10	N<10	N<10	N<10	N<10	N<10	N<10	N<10
Grade 05	N<10	N<10	N<10	N<10	N<10	N<10	N<10	N<10	N<10
Grade 06	N<10	N<10	N<10	N<10	N<10	N<10	N<10	N<10	N<10
Grade 07	N<10	N<10	N<10	N<10	N<10	N<10	N<10	N<10	N<10
Grade 08	N<10	N<10	N<10	N<10	N<10	N<10	N<10	N<10	N<10
Grade 09	N<10	N<10	N<10	N<10	N<10	N<10	N<10	N<10	N<10
Grade 10	N<10	N<10	N<10	N<10	N<10	N<10	N<10	N<10	N<10
Grade 11	N<10	N<10	N<10	N<10	N<10	N<10	N<10	N<10	N<10
Grade 12	N<10	N<10	N<10	N<10	N<10	N<10	N<10	N<10	N<10



MODULE: SQSS

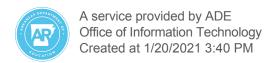
MODULE:	sqss																								
	2018-2019												2019-2020												
	Student Engagement	Science Achievement	Reading At Grade Level	Science Growth	ACT Composite >=19	Final GPA >=2.8	Community Service Learning	Computer Science Credits	On- Time Credits	ACT Readiness Benchmark	AP/IB/Concurrent Credit	Total	Student Engagement	Science Achievement	Reading At Grade Level	Science Growth	ACT Composite >=19	Final GPA >=2.8	Community Service Learning	Computer Science Credits	On- Time Credits	ACT Readiness Benchmark	AP/IB/Concurrent Credit	t Total	
Kindergart	ten																								
All Students	76.86	N<10	N<10	N<10	N<10	N<10	N<10	N<10	N<10	N<10	N<10	76.86	cv	N/A	N/A	N/A	N/A	N/A	N/A	N/A	N/A	N/A	N/A	cv	
African- American													cv	N/A	N/A	N/A	N/A	N/A	N/A	N/A	N/A	N/A	N/A	cv	
Hispanic	78.57	N<10	N<10	N<10	N<10	N<10	N<10	N<10	N<10	N<10	N<10	78.57	cv	N/A	N/A	N/A	N/A	N/A	N/A	N/A	N/A	N/A	N/A	CV	
Caucasian Economically	76.64	N<10	N<10	N<10	N<10	N<10	N<10	N<10	N<10	N<10	N<10	76.64	CV	N/A	N/A	N/A	N/A	N/A	N/A	N/A	N/A	N/A	N/A	cv	
Disadvantaged	71.70	N<10	N<10	N<10	N<10	N<10	N<10	N<10	N<10	N<10	N<10	71.70	cv	N/A	N/A	N/A	N/A	N/A	N/A	N/A	N/A	N/A	N/A	cv	
Non- Economically Disadvantaged	80.88	N<10	N<10	N<10	N<10	N<10	N<10	N<10	N<10	N<10	N<10	80.88	cv	N/A	N/A	N/A	N/A	N/A	N/A	N/A	N/A	N/A	N/A	cv	
Students with Disabilities	77.08	N<10	N<10	N<10	N<10	N<10	N<10	N<10	N<10	N<10	N<10	77.08	cv	N/A	N/A	N/A	N/A	N/A	N/A	N/A	N/A	N/A	N/A	cv	
Students without Disabilities	76.80	N<10	N<10	N<10	N<10	N<10	N<10	N<10	N<10	N<10	N<10	76.80	cv	N/A	N/A	N/A	N/A	N/A	N/A	N/A	N/A	N/A	N/A	cv	
Current English Learners (EL)	72.73	N<10	N<10	N<10	N<10	N<10	N<10	N<10	N<10	N<10	N<10	72.73	cv	N/A	N/A	N/A	N/A	N/A	N/A	N/A	N/A	N/A	N/A	cv	
Non-English Learners (includes Former EL Monitored 1-4 years)	77.27	N<10	N<10	N<10	N<10	N<10	N<10	N<10	N<10	N<10	N<10	77.27	cv	N/A	N/A	N/A	N/A	N/A	N/A	N/A	N/A	N/A	N/A	cv	
Former English Learner (Monitored 1-4													cv	N/A	N/A	N/A	N/A	N/A	N/A	N/A	N/A	N/A	N/A	cv	
years) Homeless	N<10	N<10	N<10	N<10	N<10	N<10	N<10	N<10	N<10	N<10	N<10	N<10	cv	N/A	N/A	N/A	N/A	N/A	N/A	N/A	N/A	N/A	N/A	cv	
Children in Foster Care													cv	N/A	N/A	N/A	N/A	N/A	N/A	N/A	N/A	N/A	N/A	cv	
Children with Parent that is Military Connected													cv	N/A	N/A	N/A	N/A	N/A	N/A	N/A	N/A	N/A	N/A	cv	
Gifted and Talented													cv	N/A	N/A	N/A	N/A	N/A	N/A	N/A	N/A	N/A	N/A	cv	
Female Students	77.36	N<10	N<10	N<10	N<10	N<10	N<10	N<10	N<10	N<10	N<10	77.36	cv	N/A	N/A	N/A	N/A	N/A	N/A	N/A	N/A	N/A	N/A	cv	
Male Students	76.47	N<10	N<10	N<10	N<10	N<10	N<10	N<10	N<10	N<10	N<10	76.47	cv	N/A	N/A	N/A	N/A	N/A	N/A	N/A	N/A	N/A	N/A	cv	
Migrant													cv	N/A	N/A	N/A	N/A	N/A	N/A	N/A	N/A	N/A	N/A	cv	
						20	18-2019											20	19-2020						
	Student Engagement	Science Achievement	Reading At Grade Level	Science Growth	ACT Composite >=19	Final GPA >=2.8	Community Service Learning	Computer Science Credits	On- Time Credits	ACT Readiness Benchmark	AP/IB/Concurrent Credit	Total	Student Engagement	Science Achievement	Reading At Grade Level	Science Growth	ACT Composite >=19	Final GPA >=2.8	Community Service Learning	Computer Science Credits	On- Time Credits	ACT Readiness Benchmark	AP/IB/Concurrent Credit	t Total	
Grade 1																									
All Students	77.74	N<10	N<10	N<10	N<10	N<10	N<10	N<10	N<10	N<10	N<10	77.74	cv	N/A	N/A	N/A	N/A	N/A	N/A	N/A	N/A	N/A	N/A	cv	
American	N<10	N<10	N<10	N<10	N<10	N<10	N<10	N<10	N<10	N<10	N<10	N<10	cv	N/A	N/A	N/A	N/A	N/A	N/A	N/A	N/A	N/A	N/A	cv	
Hispanic Caucasian	85.00 78.69	N<10	N<10	N<10	N<10	N<10	N<10	N<10	N<10	N<10	N<10	85.00	cv	N/A	N/A	N/A	N/A	N/A	N/A	N/A	N/A	N/A	N/A	CV CV	
Economically	78.69	N<10 N<10	N<10 N<10	N<10 N<10	N<10 N<10	N<10 N<10	N<10 N<10	N<10 N<10	N<10 N<10	N<10 N<10	N<10 N<10	78.69 71.64	cv	N/A N/A	N/A N/A	N/A N/A	N/A N/A	N/A N/A	N/A N/A	N/A N/A	N/A N/A	N/A N/A	N/A N/A	CV	
Non- Economically	83.57	N<10	N<10	N<10	N<10	N<10	N<10	N<10	N<10	N<10	N<10	83.57	cv	N/A	N/A	N/A	N/A	N/A	N/A	N/A	N/A	N/A	N/A	cv	
Disadvantaged Students with Disabilities	81.67	N<10	N<10	N<10	N<10	N<10	N<10	N<10	N<10	N<10	N<10	81.67	cv	N/A	N/A	N/A	N/A	N/A	N/A	N/A	N/A	N/A	N/A	cv	
Students without	76.64	N<10	N<10	N<10	N<10	N<10	N<10	N<10	N<10	N<10	N<10	76.64	cv	N/A	N/A	N/A	N/A	N/A	N/A	N/A	N/A	N/A	N/A	cv	
Disabilities Current English	N<10	N<10	N<10	N<10	N<10	N<10	N<10	N<10	N<10	N<10	N<10	N<10	cv	N/A	N/A	N/A	N/A	N/A	N/A	N/A	N/A	N/A	N/A	cv	
Non-English Learners (includes Former EL Monitored 1-4 years)	77.41	N<10	N<10	N<10	N<10	N<10	N<10	N<10	N<10	N<10	N<10	77.41		N/A	N/A	N/A	N/A	N/A	N/A	N/A	N/A	N/A	N/A	cv	
Former English Learner (Monitored 1-4 years)	N<10	N<10	N<10	N<10	N<10	N<10	N<10	N<10	N<10	N<10	N<10	N<10	cv	N/A	N/A	N/A	N/A	N/A	N/A	N/A	N/A	N/A	N/A	cv	
Homeless	N<10	N<10	N<10	N<10	N<10	N<10	N<10	N<10	N<10	N<10	N<10	N<10	cv	N/A	N/A	N/A	N/A	N/A	N/A	N/A	N/A	N/A	N/A	cv	
Children in Foster Care													cv	N/A	N/A	N/A	N/A	N/A	N/A	N/A	N/A	N/A	N/A	cv	

Children with Parent that is Military Connected													cv	N/A	N/A	N/A	N/A	N/A	N/A	N/A	N/A	N/A	N/A	cv
Gifted and Talented													cv	N/A	N/A	N/A	N/A	N/A	N/A	N/A	N/A	N/A	N/A	cv
Female Students	76.35	N<10	N<10	N<10	N<10	N<10	N<10	N<10	N<10	N<10	N<10	76.35	cv	N/A	N/A	N/A	N/A	N/A	N/A	N/A	N/A	N/A	N/A	cv
Male Students	79.37	N<10	N<10	N<10	N<10	N<10	N<10	N<10	N<10	N<10	N<10	79.37	cv	N/A	N/A	N/A	N/A	N/A	N/A	N/A	N/A	N/A	N/A	cv
	11.40	11.40								N. 40	11.40	11.40	61/	A174			A174	A174	A17A		A174	A174	11/4	614



MODULE: SQSS

MODULE:	SQSS																							
						20	18-2019											20	19-2020					
	Student Engagement	Science Achievement	Reading At Grade Level	Science Growth	ACT Composite >=19	Final GPA >=2.8	Community Service Learning	Computer Science Credits	On- Time Credits	ACT Readiness Benchmark	AP/IB/Concurrent Credit	Total	Student Engagement	Science Achievement	Reading At Grade Level	Science Growth	ACT Composite >=19	Final GPA >=2.8	Community Service Learning	Computer Science Credits	On- Time Credits	ACT Readiness Benchmark	AP/IB/Concurrent Credit	t Total
Grade 2																								
All Students African-	79.92	N<10	N<10	N<10	N<10	N<10	N<10	N<10	N<10	N<10	N<10	79.92	cv	N/A	N/A	N/A	N/A	N/A	N/A	N/A	N/A	N/A	N/A	cv
American	 N<10	N<10	 N<10	N<10	 N<10	 N<10	N<10	 N<10	N<10	N<10	 N<10	 N<10	cv	N/A	N/A	N/A	N/A	N/A	N/A	N/A	N/A	N/A	N/A	cv
Hispanic Caucasian	N<10 79.63	N<10 N<10	N<10 N<10	N<10 N<10	N<10 N<10	N<10 N<10	N<10 N<10	N<10 N<10	N<10 N<10	N<10 N<10	N<10 N<10	79.63	cv	N/A N/A	N/A N/A	N/A N/A	N/A N/A	N/A N/A	N/A N/A	N/A N/A	N/A N/A	N/A N/A	N/A N/A	CV
Economically Disadvantaged	78.18	N<10	N<10	N<10	N<10	N<10	N<10	N<10	N<10	N<10	N<10	78.18	cv	N/A	N/A	N/A	N/A	N/A	N/A	N/A	N/A	N/A	N/A	cv
Non- Economically Disadvantaged	81.34	N<10	N<10	N<10	N<10	N<10	N<10	N<10	N<10	N<10	N<10	81.34	cv	N/A	N/A	N/A	N/A	N/A	N/A	N/A	N/A	N/A	N/A	cv
Students with Disabilities	79.63	N<10	N<10	N<10	N<10	N<10	N<10	N<10	N<10	N<10	N<10	79.63	cv	N/A	N/A	N/A	N/A	N/A	N/A	N/A	N/A	N/A	N/A	cv
Students without Disabilities	80.00	N<10	N<10	N<10	N<10	N<10	N<10	N<10	N<10	N<10	N<10	80.00	cv	N/A	N/A	N/A	N/A	N/A	N/A	N/A	N/A	N/A	N/A	cv
Current English	N<10	N<10	N<10	N<10	N<10	N<10	N<10	N<10	N<10	N<10	N<10	N<10	cv	N/A	N/A	N/A	N/A	N/A	N/A	N/A	N/A	N/A	N/A	cv
Learners (EĽ) Non-English	11120	11120	11120	11120	11120		11120	11120	11120		11120	11120		1975	197	197	14/5	147	1474	1976	1975	1474	WA .	
Learners (includes Former EL Monitored 1-4 years)	79.91	N<10	N<10	N<10	N<10	N<10	N<10	N<10	N<10	N<10	N<10	79.91	cv	N/A	N/A	N/A	N/A	N/A	N/A	N/A	N/A	N/A	N/A	cv
Former English Learner (Monitored 1-4 years)	N<10	N<10	N<10	N<10	N<10	N<10	N<10	N<10	N<10	N<10	N<10	N<10	cv	N/A	N/A	N/A	N/A	N/A	N/A	N/A	N/A	N/A	N/A	cv
Homeless	N<10	N<10	N<10	N<10	N<10	N<10	N<10	N<10	N<10	N<10	N<10	N<10	cv	N/A	N/A	N/A	N/A	N/A	N/A	N/A	N/A	N/A	N/A	cv
Children in Foster Care	N<10	N<10	N<10	N<10	N<10	N<10	N<10	N<10	N<10	N<10	N<10	N<10	cv	N/A	N/A	N/A	N/A	N/A	N/A	N/A	N/A	N/A	N/A	cv
Children with Parent that is Military Connected													cv	N/A	N/A	N/A	N/A	N/A	N/A	N/A	N/A	N/A	N/A	cv
Gifted and Talented													cv	N/A	N/A	N/A	N/A	N/A	N/A	N/A	N/A	N/A	N/A	cv
Female	74.11	N<10	N<10	N<10	N<10	N<10	N<10	N<10	N<10	N<10	N<10	74.11	cv	N/A	N/A	N/A	N/A	N/A	N/A	N/A	N/A	N/A	N/A	cv
Students Male Students	84.85	N<10	N<10	N<10	N<10	N<10	N<10	N<10	N<10	N<10	N<10	84.85	CV	N/A	N/A	N/A	N/A	N/A	N/A	N/A	N/A	N/A	N/A	cv
Migrant													cv	N/A	N/A	N/A	N/A	N/A	N/A	N/A	N/A	N/A	N/A	cv
						20	18-2019											20	19-2020					
	Student Engagement	Science Achievement	Reading At Grade Level	Science Growth	ACT Composite >=19	Final GPA >=2.8	Community Service Learning	Computer Science Credits	On- Time Credits	ACT Readiness Benchmark	AP/IB/Concurrent Credit	Total	Student Engagement	Science Achievement	Reading At Grade Level	Science Growth	ACT Composite >=19	Final GPA >=2.8	Community Service Learning	Computer Science Credits	On- Time Credits	ACT Readiness Benchmark	AP/IB/Concurrent Credit	t Total
Grade 3																								
All Students	79.23	66.43	65.94	N<10	N<10	N<10	N<10	N<10	N<10	N<10	N<10	70.60	cv	cv	cv	N/A	N/A	N/A	N/A	N/A	N/A	N/A	N/A	cv
Atrican- American													cv	cv	cv	N/A	N/A	N/A	N/A	N/A	N/A	N/A	N/A	cv
Hispanic Caucasian	75.00 79.39	40.00 68.22	30.00 68.50	N<10 N<10	N<10 N<10	N<10 N<10	N<10 N<10	N<10 N<10	N<10 N<10	N<10 N<10	N<10 N<10	48.33 72.09	cv	cv	cv	N/A	N/A	N/A	N/A	N/A	N/A	N/A	N/A	CV CV
Economically	76.52	51.56	47.62	N<10 N<10	N<10 N<10	N<10	N<10 N<10	N<10 N<10	N<10	N<10 N<10	N<10 N<10	58.81	cv	cv	cv	N/A N/A	N/A N/A	N/A N/A	N/A N/A	N/A N/A	N/A N/A	N/A N/A	N/A N/A	CV
Non- Economically	81.58	78.95	81.33	N<10	N<10	N<10	N<10	N<10	N<10	N<10	N<10		cv	cv	cv	N/A	N/A	N/A	N/A	N/A	N/A	N/A	N/A	cv
Disadvantaged Students with	64.58	30.43	19.05	N<10	N<10	N<10	N<10	N<10	N<10	N<10	N<10	38.97	cv	cv	cv	N/A	N/A	N/A	N/A	N/A	N/A	N/A	N/A	cv
Disabilities Students without	82.20	73.50	74.36	N<10	N<10	N<10	N<10	N<10	N<10	N<10	N<10		cv	cv	cv	N/A	N/A	N/A	N/A	N/A	N/A	N/A	N/A	cv
Disabilities Current English																								
Non-English Learners (includes Former EL Monitored 1-4	N<10 80.00	N<10 69.92	N<10 69.47	N<10 N<10	N<10 N<10	N<10 N<10	N<10 N<10	N<10 N<10	N<10 N<10	N<10 N<10	N<10 N<10	N<10 73.18	cv	cv	cv	N/A	N/A	N/A	N/A	N/A	N/A	N/A	N/A	cv
years) Former English Learner (Monitored 1-4 years)	N<10	N<10	N<10	N<10	N<10	N<10	N<10	N<10	N<10	N<10	N<10	N<10	cv	cv	cv	N/A	N/A	N/A	N/A	N/A	N/A	N/A	N/A	cv
Homeless	N<10	N<10	N<10	N<10	N<10	N<10	N<10	N<10	N<10	N<10	N<10	N<10	cv	cv	cv	N/A	N/A	N/A	N/A	N/A	N/A	N/A	N/A	cv
Children in Foster Care													cv	cv	cv	N/A	N/A	N/A	N/A	N/A	N/A	N/A	N/A	cv





| Children with
Parent that is
Military | | | | | | | | | | | | | cv | cv | cv | N/A | cv |
|---|-------|-------|-------|------|------|------|------|------|------|------|------|-------|----|----|----|-----|-----|-----|-----|-----|-----|-----|-----|----|
| Connected
Gifted and
Talented | | | | | | | | | | | | | cv | cv | cv | N/A | cv |
| Female
Students | 78.68 | 72.06 | 69.12 | N<10 | 73.28 | cv | cv | cv | N/A | cv |
| Male Students | 79.73 | 61.11 | 62.86 | N<10 | 68.06 | cv | cv | cv | N/A | cv |
| Migrant | N<10 | N<10 | N<10 | N<10 | N<10 | N<10 | N<10 | N<10 | N<10 | N<10 | N<10 | N<10 | cv | cv | cv | N/A | cv |



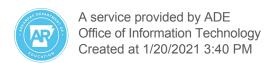
MODULE:	sqss																							
						20	18-2019											20	19-2020					
	Student Engagement	Science Achievement	Reading At Grade Level	Science Growth	ACT Composite >=19	Final GPA >=2.8	Community Service Learning	Computer Science Credits	On- Time Credits	ACT Readiness Benchmark	AP/IB/Concurrent Credit	Total	Student Engagement	Science Achievement	Reading At Grade Level	Science Growth	ACT Composite >=19	Final GPA >=2.8	Community Service Learning	Computer Science Credits	On- Time Credits	ACT Readiness Benchmark	AP/IB/Concurrent Credit	: Total
Grade 4																								
All Students African-	81.51	63.04	58.09	50.75	N<10	N<10	N<10	N<10	N<10	N<10	N<10		cv	cv	cv	cv	N/A	N/A	N/A	N/A	N/A	N/A	N/A	cv
American Hispanic	N<10 82.14	N<10 46.15	N<10 46.15	N<10 46.15	N<10 N<10	N<10 N<10	N<10 N<10	N<10 N<10	N<10 N<10	N<10 N<10	N<10 N<10	N<10 55.66	cv	CV	CV	CV	N/A N/A	N/A N/A	N/A N/A	N/A N/A	N/A N/A	N/A N/A	N/A N/A	cv
Caucasian	81.85	65.25	58.62	52.19	N<10	N<10	N<10	N<10	N<10	N<10	N<10	64.83	cv	cv	cv	cv	N/A	N/A	N/A	N/A	N/A	N/A	N/A	cv
Economically Disadvantaged	85.51	51.52	42.19	46.83	N<10	N<10	N<10	N<10	N<10	N<10	N<10	57.06	cv	cv	cv	cv	N/A	N/A	N/A	N/A	N/A	N/A	N/A	cv
Non- Economically Disadvantaged	77.92	73.61	72.22	54.23	N<10	N<10	N<10	N<10	N<10	N<10	N<10	69.69	cv	cv	cv	cv	N/A	N/A	N/A	N/A	N/A	N/A	N/A	cv
Students with Disabilities	79.03	31.03	18.52	38.46	N<10	N<10	N<10	N<10	N<10	N<10	N<10	42.92	cv	cv	cv	cv	N/A	N/A	N/A	N/A	N/A	N/A	N/A	cv
Students without Disabilities	82.17	71.56	67.89	53.70	N<10	N<10	N<10	N<10	N<10	N<10	N<10	69.05	cv	cv	cv	cv	N/A	N/A	N/A	N/A	N/A	N/A	N/A	cv
Current English Learners (EL)	N<10	N<10	N<10	N<10	N<10	N<10	N<10	N<10	N<10	N<10	N<10	N<10	cv	cv	cv	cv	N/A	N/A	N/A	N/A	N/A	N/A	N/A	cv
Non-English Learners (includes Former EL Monitored 1-4 vegrs)	81.16	64.89	59.69	51.18	N<10	N<10	N<10	N<10	N<10	N<10	N<10		cv	cv	cv	cv	N/A	N/A	N/A	N/A	N/A	N/A	N/A	cv
Former English Learner (Monitored 1-4	N<10	N<10	N<10	N<10	N<10	N<10	N<10	N<10	N<10	N<10	N<10	N<10	cv	cv	cv	cv	N/A	N/A	N/A	N/A	N/A	N/A	N/A	cv
years) Homeless	100.00	33.33	41.67	40.91	N<10	N<10	N<10	N<10	N<10	N<10	N<10	54.26	cv	cv	cv	cv	N/A	N/A	N/A	N/A	N/A	N/A	N/A	cv
Children in Foster Care													cv	cv	cv	cv	N/A	N/A	N/A	N/A	N/A	N/A	N/A	cv
Children with Parent that is Military Connected													cv	cv	cv	cv	N/A	N/A	N/A	N/A	N/A	N/A	N/A	cv
Gifted and Talented	N<10	N<10	N<10	N<10	N<10	N<10	N<10	N<10	N<10	N<10	N<10	N<10	cv	cv	cv	cv	N/A	N/A	N/A	N/A	N/A	N/A	N/A	cv
Female Students	83.57	60.61	62.12	52.31	N<10	N<10	N<10	N<10	N<10	N<10	N<10	64.98	cv	cv	cv	cv	N/A	N/A	N/A	N/A	N/A	N/A	N/A	cv
Male Students	79.61	65.28	54.29	49.28	N<10	N<10	N<10	N<10	N<10	N<10	N<10	62.54	cv	CV	cv	cv	N/A	N/A	N/A	N/A	N/A	N/A	N/A	cv
Migrant													cv	cv	cv	cv	N/A	N/A	N/A	N/A	N/A	N/A	N/A	cv
						20	18-2019											20	19-2020					
	Student Engagement	Science Achievement	Reading At Grade Level	Science Growth	ACT Composite >=19	Final GPA >=2.8	Community Service Learning	Computer Science Credits	On- Time Credits	ACT Readiness Benchmark	AP/IB/Concurrent Credit	Total	Student Engagement	Science Achievement	Reading At Grade Level	Science Growth	ACT Composite >=19	Final GPA >=2.8	Community Service Learning	Computer Science Credits	On- Time Credits	ACT Readiness Benchmark	AP/IB/Concurrent Credit	: Total
Grade 5							- 11 40					05.00												
All Students African-	83.65	60.00	59.46	57.24	N<10	N<10	N<10	N<10	N<10	N<10	N<10	65.36	cv	cv	cv	cv	N/A N/A	N/A N/A	N/A N/A	N/A N/A	N/A N/A	N/A N/A	N/A N/A	cv
American Hispanic	87.50	58.33	58.33	58.33	N<10	N<10	N<10	N<10	N<10	N<10	N<10	65.63	cv	cv	cv	cv	N/A	N/A	N/A	N/A	N/A	N/A	N/A	cv
Caucasian	83.45	60.29	59.70	57.63	N<10	N<10	N<10 N<10	N<10	N<10	N<10	N<10	65.56	CV	CV	cv	cv	N/A	N/A	N/A	N/A	N/A	N/A	N/A	cv
Economically Disadvantaged	78.03	45.00	46.67	52.59	N<10	N<10	N<10	N<10	N<10	N<10	N<10	56.15	cv	cv	cv	cv	N/A	N/A	N/A	N/A	N/A	N/A	N/A	cv
Non- Economically Disadvantaged	87.78	70.00	68.18	60.34	N<10	N<10	N<10	N<10	N<10	N<10	N<10	71.69	cv	cv	cv	cv	N/A	N/A	N/A	N/A	N/A	N/A	N/A	cv
Students with Disabilities	74.19	28.57	19.23	63.46	N<10	N<10	N<10	N<10	N<10	N<10	N<10	47.30	cv	cv	cv	cv	N/A	N/A	N/A	N/A	N/A	N/A	N/A	cv
Students without Disabilities	86.00	67.21	68.03	55.88	N<10	N<10	N<10	N<10	N<10	N<10	N<10	69.47	cv	cv	cv	cv	N/A	N/A	N/A	N/A	N/A	N/A	N/A	cv
Current English Learners (EL)	N<10	N<10	N<10	N<10	N<10	N<10	N<10	N<10	N<10	N<10	N<10	N<10	cv	cv	cv	cv	N/A	N/A	N/A	N/A	N/A	N/A	N/A	cv
Non-English Learners (includes Former EL Monitored 1-4 years)	84.09	60.81	60.27	57.34	N<10	N<10	N<10	N<10	N<10	N<10	N<10	65.91	cv	cv	cv	cv	N/A	N/A	N/A	N/A	N/A	N/A	N/A	cv
Former English Learner (Monitored 1-4 years)	N<10	N<10	N<10	N<10	N<10	N<10	N<10	N<10	N<10	N<10	N<10	N<10	cv	cv	cv	cv	N/A	N/A	N/A	N/A	N/A	N/A	N/A	cv
Homeless	N<10	N<10	N<10	N<10	N<10	N<10	N<10	N<10	N<10	N<10	N<10	N<10	cv	cv	cv	cv	N/A	N/A	N/A	N/A	N/A	N/A	N/A	cv
Children in Foster Care													cv	cv	cv	cv	N/A	N/A	N/A	N/A	N/A	N/A	N/A	cv



| Children with
Parent that is
Military
Connected | N<10 | N<10 | N<10 | N<10 | N<10 | N<10 | N<10 | N<10 | N<10 | N<10 | N<10 | N<10 | cv | cv | cv | cv | N/A | cv |
|--|-------|--------|--------|-------|------|------|------|------|------|------|------|-------|----|----|----|----|-----|-----|-----|-----|-----|-----|-----|----|
| Gifted and
Talented | 86.36 | 100.00 | 100.00 | 65.91 | N<10 | 88.07 | cv | cv | cv | cv | N/A | cv |
| Female
Students | 84.52 | 62.03 | 63.29 | 59.62 | N<10 | 67.66 | cv | cv | cv | cv | N/A | cv |
| Male Students | 82.64 | 57.75 | 55.07 | 54.48 | N<10 | 62.72 | cv | cv | cv | cv | N/A | cv |
| Migrant | N<10 | N<10 | N<10 | N<10 | N<10 | N<10 | N<10 | N<10 | N<10 | N<10 | N<10 | N<10 | cv | cv | cv | cv | N/A | cv |



MODULE:	sqss																							
						20	18-2019											20	19-2020					
	Student Engagement	Science Achievement	Reading At Grade Level	Science Growth	ACT Composite >=19	Final GPA >=2.8	Community Service Learning	Computer Science Credits	On- Time Credits	ACT Readiness Benchmark	AP/IB/Concurrent Credit	Total	Student Engagement	Science Achievement	Reading At Grade Level	Science Growth	ACT Composite >=19	Final GPA >=2.8	Community Service Learning	Computer Science Credits	On- Time Credits	ACT Readiness Benchmark	AP/IB/Concurrent Credit	Total
Grade 6																								
All Students African-	73.90	70.40	67.74 N :10	54.47	N<10	N<10	N<10	N<10	N<10	N<10	N<10		cv	cv	cv	cv	N/A	N/A	N/A	N/A	N/A	N/A	N/A N/A	cv
American Hispanic	N<10 73.08	N<10 60.00	N<10 80.00	N<10 50.00	N<10 N<10	N<10 N<10	N<10 N<10	N<10 N<10	N<10 N<10	N<10 N<10	N<10 N<10	N<10 65.91	cv	CV	cv	cv	N/A N/A	N/A N/A	N/A N/A	N/A N/A	N/A N/A	N/A N/A	N/A	CV
Caucasian	74.35	73.15	67.29	55.71	N<10	N<10	N<10	N<10	N<10	N<10	N<10	67.82	cv	cv	cv	cv	N/A	N/A	N/A	N/A	N/A	N/A	N/A	cv
Economically Disadvantaged	76.47	69.57	57.78	57.78	N<10	N<10	N<10	N<10	N<10	N<10	N<10	65.78	cv	cv	cv	cv	N/A	N/A	N/A	N/A	N/A	N/A	N/A	cv
Non- Economically Disadvantaged	72.35	70.89	73.42	52.56	N<10	N<10	N<10	N<10	N<10	N<10	N<10	67.45	cv	cv	cv	cv	N/A	N/A	N/A	N/A	N/A	N/A	N/A	cv
Students with Disabilities	85.71	31.58	22.22	63.89	N<10	N<10	N<10	N<10	N<10	N<10	N<10	51.97	cv	cv	cv	cv	N/A	N/A	N/A	N/A	N/A	N/A	N/A	cv
Students without Disabilities	71.74	77.36	75.47	52.86	N<10	N<10	N<10	N<10	N<10	N<10	N<10	69.44	cv	cv	cv	cv	N/A	N/A	N/A	N/A	N/A	N/A	N/A	cv
Current English Learners (EL)	N<10	N<10	N<10	N<10	N<10	N<10	N<10	N<10	N<10	N<10	N<10	N<10	cv	cv	cv	cv	N/A	N/A	N/A	N/A	N/A	N/A	N/A	cv
Non-English Learners (includes Former EL Monitored 1-4 years)	73.66	71.54	68.03	55.04	N<10	N<10	N<10	N<10	N<10	N<10	N<10	67.27	cv	cv	cv	cv	N/A	N/A	N/A	N/A	N/A	N/A	N/A	cv
Former English Learner (Monitored 1-4	N<10	N<10	N<10	N<10	N<10	N<10	N<10	N<10	N<10	N<10	N<10	N<10	cv	cv	cv	cv	N/A	N/A	N/A	N/A	N/A	N/A	N/A	cv
years) Homeless	N<10	N<10	N<10	N<10	N<10	N<10	N<10	N<10	N<10	N<10	N<10	N<10	cv	cv	cv	cv	N/A	N/A	N/A	N/A	N/A	N/A	N/A	cv
Children in Foster Care													cv	cv	cv	cv	N/A	N/A	N/A	N/A	N/A	N/A	N/A	cv
Children with Parent that is Military Connected	N<10	N<10	N<10	N<10	N<10	N<10	N<10	N<10	N<10	N<10	N<10	N<10	cv	cv	cv	cv	N/A	N/A	N/A	N/A	N/A	N/A	N/A	cv
Gifted and Talented	75.00	100.00	94.74	44.74	N<10	N<10	N<10	N<10	N<10	N<10	N<10	78.67	cv	cv	cv	cv	N/A	N/A	N/A	N/A	N/A	N/A	N/A	cv
Female Students	73.13	74.19	59.68	51.61	N<10	N<10	N<10	N<10	N<10	N<10	N<10	64.82	cv	cv	cv	cv	N/A	N/A	N/A	N/A	N/A	N/A	N/A	cv
Male Students	74.64	66.67	75.81	57.38	N<10	N<10	N<10	N<10	N<10	N<10	N<10	68.82	cv	cv	cv	cv	N/A	N/A	N/A	N/A	N/A	N/A	N/A	cv
Migrant	N<10	N<10	N<10	N<10	N<10	N<10	N<10	N<10	N<10	N<10	N<10	N<10	cv	cv	cv	cv	N/A	N/A	N/A	N/A	N/A	N/A	N/A	cv
						20	18-2019											20	19-2020					
	Student Engagement	Science Achievement	Reading At Grade Level	Science Growth	ACT Composite >=19	Final GPA >=2.8	Community Service Learning	Computer Science Credits	On- Time Credits	ACT Readiness Benchmark	AP/IB/Concurrent Credit	Total	Student Engagement	Science Achievement	Reading At Grade Level	Science Growth	ACT Composite >=19	Final GPA >=2.8	Community Service Learning	Computer Science Credits	On- Time Credits	ACT Readiness Benchmark	AP/IB/Concurrent Credit	Total
Grade 7 All Students	81.76	61.90	50.68	55.52	N<10	N<10	N<10	N<10	N<10	N<10	N<10	62.90	cv	cv	cv	cv	N/A	N/A	N/A	N/A	N/A	N/A	N/A	cv
African-	N<10	N<10	N<10	N<10	N<10 N<10	N<10	N<10	N<10	N<10	N<10	N<10	N<10	cv	cv	cv	cv	N/A	N/A	N/A	N/A	N/A	N/A	N/A	cv
American Hispanic	N<10	N<10	N<10	N<10	N<10	N<10	N<10	N<10	N<10	N<10	N<10	N<10	cv	cv	cv	cv	N/A	N/A	N/A	N/A	N/A	N/A	N/A	cv
Caucasian	81.60	62.69	51.13	54.17	N<10	N<10	N<10	N<10	N<10	N<10	N<10	62.80	CV	CV	cv	cv	N/A	N/A	N/A	N/A	N/A	N/A	N/A	cv
Economically Disadvantaged	77.61	49.18	43.33	55.00	N<10	N<10	N<10	N<10	N<10	N<10	N<10	56.85	cv	cv	cv	cv	N/A	N/A	N/A	N/A	N/A	N/A	N/A	cv
Non- Economically Disadvantaged	84.78	70.93	55.81	55.88	N<10	N<10	N<10	N<10	N<10	N<10	N<10	67.19	cv	cv	cv	cv	N/A	N/A	N/A	N/A	N/A	N/A	N/A	cv
Students with Disabilities	78.26	10.00	5.26	57.89	N<10	N<10	N<10	N<10	N<10	N<10	N<10	39.51	cv	cv	cv	cv	N/A	N/A	N/A	N/A	N/A	N/A	N/A	cv
Students without Disabilities	82.35	70.08	57.48	55.16	N<10	N<10	N<10	N<10	N<10	N<10	N<10	66.57	cv	cv	cv	cv	N/A	N/A	N/A	N/A	N/A	N/A	N/A	cv
Current English Learners (EL)	N<10	N<10	N<10	N<10	N<10	N<10	N<10	N<10	N<10	N<10	N<10	N<10	cv	cv	cv	cv	N/A	N/A	N/A	N/A	N/A	N/A	N/A	cv
Non-English Learners (includes Former EL Monitored 1-4 years)	81.85	62.33	51.03	55.21	N<10	N<10	N<10	N<10	N<10	N<10	N<10	63.01	cv	cv	cv	cv	N/A	N/A	N/A	N/A	N/A	N/A	N/A	cv
Former English Learner (Monitored 1-4 years)													cv	cv	cv	cv	N/A	N/A	N/A	N/A	N/A	N/A	N/A	cv
Homeless	N<10	N<10	N<10	N<10	N<10	N<10	N<10	N<10	N<10	N<10	N<10	N<10	cv	CV	cv	cv	N/A	N/A	N/A	N/A	N/A	N/A	N/A	cv
Children in Foster Care													cv	cv	cv	cv	N/A	N/A	N/A	N/A	N/A	N/A	N/A	cv

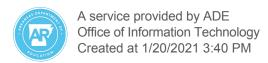




| Children with
Parent that is
Military
Connected | N<10 | N<10 | N<10 | N<10 | N<10 | N<10 | N<10 | N<10 | N<10 | N<10 | N<10 | N<10 | cv | cv | cv | cv | N/A | cv |
|--|-------|--------|-------|-------|------|------|------|------|------|------|------|-------|----|----|----|----|-----|-----|-----|-----|-----|-----|-----|----|
| Gifted and
Talented | 88.89 | 100.00 | 84.62 | 46.15 | N<10 | 80.00 | cv | cv | cv | cv | N/A | cv |
| Female
Students | 81.17 | 68.66 | 68.66 | 61.19 | N<10 | 70.32 | cv | cv | cv | cv | N/A | cv |
| Male Students | 82.32 | 56.25 | 35.44 | 50.64 | N<10 | 56.43 | cv | cv | cv | cv | N/A | cv |
| Migrant | N<10 | N<10 | N<10 | N<10 | N<10 | N<10 | N<10 | N<10 | N<10 | N<10 | N<10 | N<10 | CV | cv | cv | cv | N/A | cv |



MODULE:	soss																							
						20	18-2019											20	19-2020					
	Student Engagement	Science Achievement	Reading At Grade Level	Science Growth	ACT Composite >=19	Final GPA >=2.8	Community Service Learning	Computer Science Credits	On- Time Credits	ACT Readiness Benchmark	AP/IB/Concurrent Credit	Total	Student Engagement	Science Achievement	Reading At Grade Level	Science Growth	ACT Composite >=19	Final GPA >=2.8	Community Service Learning	Computer Science Credits	On- Time Credits	ACT Readiness Benchmark	AP/IB/Concurrent Credit	Total
Grade 8							- 1. 40					05.04	a.,											
All Students African-	80.74 N<10	64.52 N<10	63.71 N<10	52.03 N<10	N<10 N<10	N<10 N<10	N<10 N<10	N<10 N<10	N<10 N<10	N<10 N<10	N<10 N<10	65.61 N<10	cv	cv	cv	cv	N/A N/A	N/A N/A	N/A N/A	N/A N/A	N/A N/A	N/A N/A	N/A N/A	cv
American Hispanic	80.77	63.64	72.73	62.50	N<10	N<10	N<10	N<10	N<10	N<10	N<10	70.21	CV	CV	CV	cv	N/A	N/A	N/A	N/A	N/A	N/A	N/A	cv
Caucasian	80.83	65.18	63.39	50.45	N<10	N<10	N<10	N<10	N<10	N<10	N<10	65.31	cv	cv	cv	cv	N/A	N/A	N/A	N/A	N/A	N/A	N/A	cv
Economically Disadvantaged	64.89	55.00	60.00	51.25	N<10	N<10	N<10	N<10	N<10	N<10	N<10	58.08	cv	cv	cv	cv	N/A	N/A	N/A	N/A	N/A	N/A	N/A	cv
Non- Economically Disadvantaged	89.20	69.05	65.48	52.41	N<10	N<10	N<10	N<10	N<10	N<10	N<10	69.32	cv	cv	cv	cv	N/A	N/A	N/A	N/A	N/A	N/A	N/A	cv
Students with Disabilities	52.78	23.53	17.65	41.18	N<10	N<10	N<10	N<10	N<10	N<10	N<10	34.06	cv	cv	cv	cv	N/A	N/A	N/A	N/A	N/A	N/A	N/A	cv
Students without Disabilities	85.04	71.03	71.03	53.77	N<10	N<10	N<10	N<10	N<10	N<10	N<10	70.59	cv	cv	cv	cv	N/A	N/A	N/A	N/A	N/A	N/A	N/A	cv
Current English Learners (EL)	N<10	N<10	N<10	N<10	N<10	N<10	N<10	N<10	N<10	N<10	N<10	N<10	cv	cv	cv	cv	N/A	N/A	N/A	N/A	N/A	N/A	N/A	cv
Non-English Learners (includes Former EL Monitored 1-4 years)	81.30	65.57	63.93	52.08	N<10	N<10	N<10	N<10	N<10	N<10	N<10	66.06	cv	cv	cv	cv	N/A	N/A	N/A	N/A	N/A	N/A	N/A	cv
Former English Learner (Monitored 1-4	N<10	N<10	N<10	N<10	N<10	N<10	N<10	N<10	N<10	N<10	N<10	N<10	cv	cv	cv	cv	N/A	N/A	N/A	N/A	N/A	N/A	N/A	cv
years) Homeless	N<10	N<10	N<10	N<10	N<10	N<10	N<10	N<10	N<10	N<10	N<10	N<10	cv	cv	cv	cv	N/A	N/A	N/A	N/A	N/A	N/A	N/A	cv
Children in Foster Care													cv	cv	cv	cv	N/A	N/A	N/A	N/A	N/A	N/A	N/A	cv
Children with Parent that is Military Connected	N<10	N<10	N<10	N<10	N<10	N<10	N<10	N<10	N<10	N<10	N<10	N<10	cv	cv	cv	cv	N/A	N/A	N/A	N/A	N/A	N/A	N/A	cv
Gifted and Talented	89.58	91.67	100.00	43.75	N<10	N<10	N<10	N<10	N<10	N<10	N<10	81.25	cv	cv	cv	cv	N/A	N/A	N/A	N/A	N/A	N/A	N/A	cv
Female Students	80.19	64.58	79.17	50.00	N<10	N<10	N<10	N<10	N<10	N<10	N<10	68.78	cv	cv	cv	cv	N/A	N/A	N/A	N/A	N/A	N/A	N/A	cv
Male Students	81.10	64.47	53.95	53.33	N<10	N<10	N<10	N<10	N<10	N<10	N<10	63.59	CV	CV	CV	CV	N/A	N/A	N/A	N/A	N/A	N/A	N/A	cv
Migrant													cv	cv	cv	cv	N/A	N/A	N/A	N/A	N/A	N/A	N/A	cv
						20	18-2019											20:	19-2020					
	Student Engagement	Science Achievement	Reading At Grade Level	Science Growth	ACT Composite >=19	Final GPA >=2.8	Community Service Learning	Computer Science Credits	On- Time Credits	ACT Readiness Benchmark	AP/IB/Concurrent Credit	Total	Student Engagement	Science Achievement	Reading At Grade Level	Science Growth	ACT Composite >=19	Final GPA >=2.8	Community Service Learning	Computer Science Credits	On- Time Credits	ACT Readiness Benchmark	AP/IB/Concurrent Credit	Total
Grade 9	83.59	F0.41	FC 01	F2 F0	N -10	N -10	N<10	N<10	100.00	N<10	N<10	68.93	cv	CV	cv	cv	NI/A	N/A	NI/A	NI/A	100.00	N/A	NI/A	CV
All Students African-	N<10	50.41 N<10	56.91 N<10	52.50 N<10	N<10 N<10	N<10 N<10	N<10 N<10	N<10	N<10	N<10 N<10	N<10 N<10	N<10	cv	cv	cv	cv	N/A N/A	N/A N/A	N/A N/A	N/A N/A	100.00 N<10	N/A N/A	N/A N/A	cv
American Hispanic	65.00	30.00	30.00	60.00	N<10	N<10	N<10	N<10	100.00	N<10	N<10	57.00	CV	cv	cv	cv	N/A	N/A	N/A	N/A	100.00	N/A	N/A	cv
Caucasian	84.51	52.78	59.26	50.95	N<10	N<10	N<10	N<10	100.00	N<10	N<10	69.80	cv	cv	cv	cv	N/A	N/A	N/A	N/A	100.00	N/A	N/A	cv
Economically Disadvantaged	79.63	37.74	47.17	54.81	N<10	N<10	N<10	N<10	100.00	N<10	N<10	63.96	cv	cv	cv	cv	N/A	N/A	N/A	N/A	100.00	N/A	N/A	cv
Non- Economically Disadvantaged	86.49	60.00	64.29	50.74	N<10	N<10	N<10	N<10	100.00	N<10	N<10	72.66	cv	cv	cv	cv	N/A	N/A	N/A	N/A	100.00	N/A	N/A	cv
Students with Disabilities	58.82	17.65	23.53	73.53	N<10	N<10	N<10	N<10	100.00	N<10	N<10	54.71	cv	cv	cv	cv	N/A	N/A	N/A	N/A	100.00	N/A	N/A	cv
Students without Disabilities	87.39	55.66	62.26	49.03	N<10	N<10	N<10	N<10	100.00	N<10	N<10	71.20	cv	cv	cv	cv	N/A	N/A	N/A	N/A	100.00	N/A	N/A	cv
Current English Learners (EL)	N<10	N<10	N<10	N<10	N<10	N<10	N<10	N<10	N<10	N<10	N<10	N<10	cv	cv	cv	cv	N/A	N/A	N/A	N/A	N<10	N/A	N/A	cv
Non-English Learners (includes Former EL Monitored 1-4 years)	84.71	52.59	58.62	52.65	N<10	N<10	N<10	N<10	100.00	N<10	N<10	69.98	cv	cv	cv	cv	N/A	N/A	N/A	N/A	100.00	N/A	N/A	cv
Former English Learner (Monitored 1-4 years)	N<10	N<10	N<10	N<10	N<10	N<10	N<10	N<10	N<10	N<10	N<10	N<10	cv	cv	cv	cv	N/A	N/A	N/A	N/A	N<10	N/A	N/A	cv
Homeless	N<10	N<10	N<10	N<10	N<10	N<10	N<10	N<10	N<10	N<10	N<10	N<10	cv	cv	cv	cv	N/A	N/A	N/A	N/A	N<10	N/A	N/A	cv
Children in Foster Care													cv	cv	cv	cv	N/A	N/A	N/A	N/A		N/A	N/A	cv

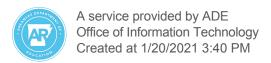




Children with Parent that is Military Connected													cv	cv	cv	cv	N/A	N/A	N/A	N/A	N<10	N/A	N/A	cv
Gifted and Talented	90.00	88.00	80.00	50.00	N<10	N<10	N<10	N<10	100.00	N<10	N<10	81.60	cv	cv	cv	cv	N/A	N/A	N/A	N/A	100.00	N/A	N/A	cv
Female Students	84.85	58.46	69.23	44.53	N<10	N<10	N<10	N<10	100.00	N<10	N<10	71.54	cv	cv	cv	cv	N/A	N/A	N/A	N/A	100.00	N/A	N/A	cv
Male Students	82.26	41.38	43.10	61.61	N<10	N<10	N<10	N<10	100.00	N<10	N<10	66.04	cv	cv	cv	cv	N/A	N/A	N/A	N/A	100.00	N/A	N/A	cv
Migrant													cv	cv	cv	CV	N/A	N/A	N/A	N/A	N<10	N/A	N/A	cv



MODULE:	sqss																							
						20	18-2019											20:	L9-2020					
	Student Engagement	Science Achievement	Reading At Grade Level	Science Growth	ACT Composite >=19	Final GPA >=2.8	Community Service Learning	Computer Science Credits	On- Time Credits	ACT Readiness Benchmark	AP/IB/Concurrent Credit	Total	Student Engagement	Science Achievement	Reading At Grade Level	Science Growth	ACT Composite >=19	Final GPA >=2.8	Community Service Learning	Computer Science Credits	On- Time Credits	ACT Readiness Benchmark	AP/IB/Concurrent Credit	Total
Grade 10																								
All Students African-	86.40 N<10	50.00 N<10	52.73 N<10	65.60 N<10	N<10 N<10	N<10 N<10	N<10 N<10	N<10 N<10	99.08 N<10	N<10 N<10	N<10 N<10	70.83 N<10	cv	cv	cv	cv	N/A N/A	N/A N/A	N/A N/A	N/A N/A	100.00 N<10	N/A N/A	N/A N/A	cv
American Hispanic	N<10 N<10	N<10 N<10	N<10 N<10	N<10 N<10	N<10 N<10	N<10 N<10	N<10 N<10	N<10 N<10	N<10 N<10	N<10 N<10	N<10 N<10	N<10 N<10	cv	cv	cv	cv	N/A N/A	N/A N/A	N/A N/A	N/A N/A	100.00	N/A N/A	N/A	cv
Caucasian	85.78	54.00	56.00	66.67	N<10	N<10	N<10	N<10	98.99	N<10	N<10	72.30	cv	cv	cv	cv	N/A	N/A	N/A	N/A	100.00	N/A	N/A	cv
Economically Disadvantaged	75.64	34.21	36.84	60.53	N<10	N<10	N<10	N<10	97.37	N<10	N<10	60.99	cv	cv	cv	cv	N/A	N/A	N/A	N/A	100.00	N/A	N/A	cv
Non- Economically Disadvantaged	92.00	58.33	61.11	68.31	N<10	N<10	N<10	N<10	100.00	N<10	N<10	76.04	cv	cv	cv	cv	N/A	N/A	N/A	N/A	100.00	N/A	N/A	cv
Students with Disabilities	79.17	0.00	0.00	83.33	N<10	N<10	N<10	N<10	100.00	N<10	N<10	52.50	cv	cv	cv	cv	N/A	N/A	N/A	N/A	100.00	N/A	N/A	cv
Students without Disabilities	87.25	56.12	59.18	63.40	N<10	N<10	N<10	N<10	98.97	N<10	N<10	73.07	cv	cv	cv	cv	N/A	N/A	N/A	N/A	100.00	N/A	N/A	cv
Current English Learners (EL)	N<10	N<10	N<10	N<10	N<10	N<10	N<10	N<10	N<10	N<10	N<10	N<10	cv	cv	cv	cv	N/A	N/A	N/A	N/A	N<10	N/A	N/A	cv
Non-English Learners (includes Former EL Monitored 1-4 years)	85.91	51.89	54.72	66.19	N<10	N<10	N<10	N<10	99.05	N<10	N<10	71.62	cv	cv	cv	cv	N/A	N/A	N/A	N/A	100.00	N/A	N/A	cv
Former English Learner (Monitored 1-4	N<10	N<10	N<10	N<10	N<10	N<10	N<10	N<10	N<10	N<10	N<10	N<10	cv	cv	cv	cv	N/A	N/A	N/A	N/A	N<10	N/A	N/A	cv
years) Homeless	N<10	N<10	N<10	N<10	N<10	N<10	N<10	N<10	N<10	N<10	N<10	N<10	cv	cv	cv	cv	N/A	N/A	N/A	N/A	N<10	N/A	N/A	cv
Children in Foster Care	N<10	N<10	N<10	N<10	N<10	N<10	N<10	N<10	N<10	N<10	N<10	N<10	cv	cv	cv	cv	N/A	N/A	N/A	N/A		N/A	N/A	cv
Children with Parent that is Military Connected	N<10	N<10	N<10	N<10	N<10	N<10	N<10	N<10	N<10	N<10	N<10	N<10	cv	cv	cv	cv	N/A	N/A	N/A	N/A		N/A	N/A	cv
Gifted and Talented	97.06	94.12	88.24	64.71	N<10	N<10	N<10	N<10	100.00	N<10	N<10	88.82	cv	cv	cv	cv	N/A	N/A	N/A	N/A	100.00	N/A	N/A	cv
Female Students	85.29	48.98	65.31	59.18	N<10	N<10	N<10	N<10	100.00	N<10	N<10	71.86	cv	cv	cv	cv	N/A	N/A	N/A	N/A	100.00	N/A	N/A	cv
Male Students	87.30	50.82	42.62	70.83	N<10	N<10	N<10	N<10	98.33	N<10	N<10	70.00	CV	CV	cv	cv	N/A	N/A	N/A	N/A	100.00	N/A	N/A	cv
Migrant	N<10	N<10	N<10	N<10	N<10	N<10	N<10	N<10	N<10	N<10	N<10	N<10	cv	cv	cv	cv	N/A	N/A	N/A	N/A		N/A	N/A	cv
						20	18-2019											20:	19-2020					
	Student Engagement	Science Achievement	Reading At Grade Level	Science Growth	ACT Composite >=19	Final GPA >=2.8	Community Service Learning	Computer Science Credits	On- Time Credits	ACT Readiness Benchmark	AP/IB/Concurrent Credit	Total	Student Engagement	Science Achievement	Reading At Grade Level	Science Growth	ACT Composite >=19	Final GPA >=2.8	Community Service Learning	Computer Science Credits	On- Time Credits	ACT Readiness Benchmark	AP/IB/Concurrent Credit	Total
Grade 11	00.47						- N -10	N -10	00.20	N -10	N. 10	00.00	6 17	N/4	N/4	N/4	N/4	N1/4	11/4	N/A	400.00	11/4	N/A	614
All Students African-	80.17	N<10	N<10	N<10	N<10	N<10	N<10	N<10	98.28	N<10	N<10	89.03	cv	N/A N/A	N/A N/A	N/A N/A	N/A N/A	N/A N/A	N/A N/A	N/A N/A	100.00 N<10	N/A N/A	N/A N/A	cv
American Hispanic	N<10	N<10	N<10	N<10	N<10	N<10	N<10	N<10	N<10	N<10	N<10	N<10	cv	N/A N/A	N/A N/A	N/A	N/A	N/A	N/A N/A	N/A	N<10	N/A N/A	N/A	cv
Caucasian	80.43	N<10	N<10	N<10	N<10	N<10	N<10	N<10	98.18	N<10	N<10	89.11	cv	N/A	N/A	N/A	N/A	N/A	N/A	N/A	100.00	N/A	N/A	cv
Economically Disadvantaged	67.57	N<10	N<10	N<10	N<10	N<10	N<10	N<10	94.44	N<10	N<10	80.82	cv	N/A	N/A	N/A	N/A	N/A	N/A	N/A	100.00	N/A	N/A	cv
Non- Economically Disadvantaged	85.71	N<10	N<10	N<10	N<10	N<10	N<10	N<10	100.00	N<10	N<10	92.68	cv	N/A	N/A	N/A	N/A	N/A	N/A	N/A	100.00	N/A	N/A	cv
Students with Disabilities	62.50	N<10	N<10	N<10	N<10	N<10	N<10	N<10	90.91	N<10	N<10	76.09	cv	N/A	N/A	N/A	N/A	N/A	N/A	N/A	100.00	N/A	N/A	cv
Students without Disabilities	82.11	N<10	N<10	N<10	N<10	N<10	N<10	N<10	99.05	N<10	N<10	90.42	cv	N/A	N/A	N/A	N/A	N/A	N/A	N/A	100.00	N/A	N/A	cv
Current English Learners (EL)	N<10	N<10	N<10	N<10	N<10	N<10	N<10	N<10	N<10	N<10	N<10	N<10	cv	N/A	N/A	N/A	N/A	N/A	N/A	N/A	N<10	N/A	N/A	cv
Non-English Learners (includes Former EL Monitored 1-4 years)	80.00	N<10	N<10	N<10	N<10	N<10	N<10	N<10	98.26	N<10	N<10	88.94	cv	N/A	N/A	N/A	N/A	N/A	N/A	N/A	100.00	N/A	N/A	cv
Former English Learner (Monitored 1-4 years)	N<10	N<10	N<10	N<10	N<10	N<10	N<10	N<10	N<10	N<10	N<10	N<10	cv	N/A	N/A	N/A	N/A	N/A	N/A	N/A		N/A	N/A	cv
Homeless Children in Foster Care	N<10 N<10	N<10 N<10	N<10 N<10	N<10 N<10	N<10 N<10	N<10 N<10	N<10 N<10	N<10 N<10	N<10 N<10	N<10 N<10	N<10 N<10	N<10 N<10	cv cv	N/A N/A	N/A N/A	N/A N/A	N/A N/A	N/A N/A	N/A N/A	N/A N/A	N<10 	N/A N/A	N/A N/A	cv cv





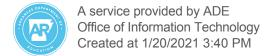
| Children with
Parent that is
Military
Connected | N<10 | N<10 | N<10 | N<10 | N<10 | N<10 | N<10 | N<10 | N<10 | N<10 | N<10 | N<10 | cv | N/A | N<10 | N/A | N/A | cv |
|--|-------|------|------|------|------|------|------|------|--------|------|------|-------|----|-----|-----|-----|-----|-----|-----|-----|--------|-----|-----|----|
| Gifted and
Talented | 95.45 | N<10 | 100.00 | N<10 | N<10 | 97.73 | cv | N/A | 100.00 | N/A | N/A | cv |
| Female
Students | 81.00 | N<10 | 100.00 | N<10 | N<10 | 90.40 | cv | N/A | 100.00 | N/A | N/A | cv |
| Male Students | 79.58 | N<10 | 97.01 | N<10 | N<10 | 88.04 | cv | N/A | 100.00 | N/A | N/A | cv |
| Migrant | | | | | | | | | | | | | CV | N/A | N<10 | N/A | N/A | cv |



MODULE: SQSS

MODULE:	sqss																							
						20	18-2019											20	19-2020					
	Student Engagement	Science Achievement	Reading At Grade Level	Science Growth	ACT Composite >=19	Final GPA >=2.8	Community Service Learning	Computer Science Credits	On- Time Credits	ACT Readiness Benchmark	AP/IB/Concurrent Credit	Total	Student Engagement	Science Achievement	Reading At Grade Level	Science Growth	ACT Composite >=19	Final GPA >=2.8	Community Service Learning	Computer Science Credits	On- Time Credits	ACT Readiness Benchmark	AP/IB/Concurrent Credit	Total
Grade 12																								
All Students	N<10	N<10	N<10	N<10	58.40	76.58	0.80	4.00	N<10	52.40	58.40	41.10	cv	N/A	N/A	N/A	61.54	79.49	0.00	12.82	N/A	57.26	75.21	cv
African- American	N<10	N<10	N<10	N<10	N<10	N<10	N<10	N<10	N<10	N<10	N<10	N<10	cv	N/A	N/A	N/A					N/A			cv
Hispanic Caucasian	N<10 N<10	N<10	N<10 N<10	N<10	N<10 57.89	N<10	N<10 0.88	N<10	N<10	N<10	N<10	N<10	CV	N/A	N/A	N/A	N<10	N<10	N<10	N<10	N/A	N<10	N<10	cv
Economically	N<10 N<10	N<10 N<10	N<10 N<10	N<10 N<10	34.29	75.00 64.00	2.86	0.00	N<10 N<10	52.63 24.29	60.53 48.57	41.19 27.25	cv	N/A N/A	N/A N/A	N/A N/A	62.16 29.73	78.38 62.16	0.00	12.61 8.11	N/A N/A	60.36 16.22	76.58 67.57	cv
Disadvantaged Non-	INCIO	INCIO	INCIO	INCIO	34.25	64.00	2.00	0.00	14<10	24.25	40.57	27.25		N/A	N/A	N/A	29.73	02.10	0.00	0.11	N/A	10.22	67.57	
Economically Disadvantaged	N<10	N<10	N<10	N<10	67.78	80.23	0.00	5.56	N<10	63.33	62.22	46.27	cv	N/A	N/A	N/A	76.25	87.50	0.00	15.00	N/A	76.25	78.75	cv
Students with Disabilities	N<10	N<10	N<10	N<10	N<10	N<10	N<10	N<10	N<10	N<10	N<10	N<10	cv	N/A	N/A	N/A	9.09	63.64	0.00	9.09	N/A	9.09	81.82	cv
Students without Disabilities	N<10	N<10	N<10	N<10	59.50	76.64	0.83	4.13	N<10	53.72	58.68	41.57	cv	N/A	N/A	N/A	66.98	81.13	0.00	13.21	N/A	62.26	74.53	cv
Current English Learners (EL)	N<10	N<10	N<10	N<10	N<10	N<10	N<10	N<10	N<10	N<10	N<10	N<10	cv	N/A	N/A	N/A	N<10	N<10	N<10	N<10	N/A	N<10	N<10	cv
Non-English Learners (includes Former EL Monitored 1-4 years)	N<10	N<10	N<10	N<10	59.35	77.06	0.81	4.07	N<10	53.25	59.35	41.64	cv	N/A	N/A	N/A	61.21	79.31	0.00	12.93	N/A	57.76	75.86	cv
Former English Learner (Monitored 1-4 years)	N<10	N<10	N<10	N<10	N<10	N<10	N<10	N<10	N<10	N<10	N<10	N<10	cv	N/A	N/A	N/A	N<10	N<10	N<10	N<10	N/A	N<10	N<10	cv
Homeless	N<10	N<10	N<10	N<10	N<10	N<10	N<10	N<10	N<10	N<10	N<10	N<10	cv	N/A	N/A	N/A	N<10	N<10	N<10	N<10	N/A	N<10	N<10	cv
Children in Foster Care													cv	N/A	N/A	N/A	N<10	N<10	N<10	N<10	N/A	N<10	N<10	cv
Children with Parent that is Military Connected													cv	N/A	N/A	N/A	N<10	N<10	N<10	N<10	N/A	N<10	N<10	cv
Gifted and Talented	N<10	N<10	N<10	N<10	100.00	100.00	0.00	5.26	N<10	115.79	84.21	67.26	cv	N/A	N/A	N/A	95.24	100.00	0.00	9.52	N/A	130.95	100.00	cv
Female Students	N<10	N<10	N<10	N<10	64.41	82.69	1.69	3.39	N<10	57.63	61.02	44.38	cv	N/A	N/A	N/A	68.89	88.89	0.00	4.44	N/A	72.22	73.33	cv
Male Students	N<10	N<10	N<10	N<10	53.03	71.19	0.00	4.55	N<10	47.73	56.06	38.17	cv	N/A	N/A	N/A	56.94	73.61	0.00	18.06	N/A	47.92	76.39	cv
Migrant													cv	N/A	N/A	N/A					N/A			cv
						20	18-2019											20	19-2020					
	Student Engagement	Science Achievement	Reading At Grade Level	Science Growth	ACT Composite >=19	Final	Community	Computer Science Credits	On- Time Credits	ACT Readiness Benchmark	AP/IB/Concurrent Credit	Total	Student Engagement	Science Achievement	Reading At Grade Level	Science Growth	ACT Composite >=19	Final GPA >=2.8	Community Service Learning	Computer Science Credits	On- Time Credits	ACT Readiness Benchmark	AP/IB/Concurrent Credit	Total
All Grades	;																							
All Students	80.46	61.12	59.39	55.28	58.40	76.58	0.80	4.00	99.14	52.40	58.40	65.10	cv	cv	cv	cv	61.54	79.49	0.00	12.82	100.00	57.26	75.21	cv
African- American	81.82	18.75	25.00	59.38	N<10	N<10	N<10	N<10	N<10	N<10	N<10	53.09	cv	cv	cv	cv	N<10	N<10	N<10	N<10	N<10	N<10	N<10	cv
Hispanic	79.60	48.10	50.63	57.04	N<10	N<10	N<10	N<10	100.00	N<10	N<10	61.36	cv	cv	cv	cv	N<10	N<10	N<10	N<10	100.00	N<10	N<10	cv
Caucasian Economically	80.63	62.86	60.41	55.28	57.89	75.00	0.88	4.39	99.06	52.63	60.53	65.66	cv	cv	cv	cv	62.16	78.38	0.00	12.61	100.00	60.36	76.58	cv
Disadvantaged	75.86	49.30	47.28	53.65	34.29	64.00	2.86	0.00	97.64	24.29	48.57	58.48	cv	cv	cv	cv	29.73	62.16	0.00	8.11	100.00	16.22	67.57	cv
Economically Disadvantaged	83.72	69.16	67.57	56.35	67.78	80.23	0.00	5.56	100.00	63.33	62.22	69.27	cv	cv	cv	cv	76.25	87.50	0.00	15.00	100.00	76.25	78.75	cv
Students with Disabilities	74.07	23.64	16.56	58.15	N<10	N<10	N<10	N<10	97.50	N<10	N<10	49.18	cv	cv	cv	cv	9.09	63.64	0.00	9.09	100.00	9.09	81.82	cv
Students without Disabilities	81.74	68.05	66.93	54.78	59.50	76.64	0.83	4.13	99.35	53.72	58.68	67.67	cv	cv	cv	cv	66.98	81.13	0.00	13.21	100.00	62.26	74.53	cv
Current English Learners (EL)	75.86	9.38	18.75	48.21	N<10	N<10	N<10	N<10	100.00	N<10	N<10	45.69	cv	cv	cv	cv	N<10	N<10	N<10	N<10	100.00	N<10	N<10	cv
Non-English Learners (includes Former EL Monitored 1-4 years)	80.63	62.73	60.67	55.51	59.35	77.06	0.81	4.07	99.11	53.25	59.35	65.71	cv	cv	cv	cv	61.21	79.31	0.00	12.93	100.00	57.76	75.86	cv
Former English Learner (Monitored 1-4 years)	84.78	87.50	68.75	67.86	N<10	N<10	N<10	N<10	N<10	N<10	N<10	74.68	cv	cv	cv	cv	N<10	N<10	N<10	N<10	N<10	N<10	N<10	cv
Homeless	76.00	24.39	29.27	48.48	N<10	N<10	N<10	N<10	92.86	N<10	N<10	48.28	cv	cv	cv	cv	N<10	N<10	N<10	N<10	100.00	N<10	N<10	cv
Children in Foster Care	N<10	N<10	N<10	N<10	N<10	N<10	N<10	N<10	N<10	N<10	N<10	N<10	cv	cv	cv	cv	N<10	N<10	N<10	N<10	N<10	N<10	N<10	cv

Children with Parent that is Military Connected	N<10	N<10	N<10	N<10	N<10	N<10	N<10	N<10	N<10	N<10	N<10	N<10	cv	cv	cv	cv	N<10	N<10	N<10	N<10	N<10	N<10	N<10	cv
Gifted and Talented	88.72	95.77	91.55	53.17	100.00	100.00	0.00	5.26	100.00	115.79	84.21	81.75	cv	cv	cv	cv	95.24	100.00	0.00	9.52	100.00	130.95	100.00	cv
Female Students	80.10	64.09	66.67	54.27	64.41	82.69	1.69	3.39	100.00	57.63	61.02	67.17	cv	cv	cv	cv	68.89	88.89	0.00	4.44	100.00	72.22	73.33	cv
Male Students	80.78	58.41	52.66	56.22	53.03	71.19	0.00	4.55	98.39	47.73	56.06	63.22	cv	cv	cv	cv	56.94	73.61	0.00	18.06	100.00	47.92	76.39	cv
Migrant	N<10	N<10	N<10	N<10	N<10	N<10	N<10	N<10	N<10	N<10	N<10	N<10	cv	cv	cv	cv	N<10	N<10	N<10	N<10	N<10	N<10	N<10	cv



MODULE: Achievement - NAEP Results											
			State NAEP Results			National Public NAEP Results					
			2018-2019			2018-2019					
	Below Basic	Basic	Proficient	Advanced	Proficient & Advanced	Below Basic	Basic	Proficient	Advanced	Proficient & Advanced	
4th Grade Reading											
All Students	37.88%	30.93%	24.16%	7.03%	31.19%	34.78%	30.88%	25.74%	8.59%	34.33%	
African American	58.98%	25.80%	13.24%	1.98%	15.22%	52.51%	29.93%	15.03%	2.54%	17.57%	
Hispanic	43.90%	29.36%	20.51%	6.24%	26.75%	45.96%	31.45%	18.66%	3.93%	22.59%	
Caucasian	29.12%	33.40%	28.61%	8.87%	37.48%	24.22%	31.39%	32.47%	11.92%	44.39%	
Economically Disadvantaged	45.80%	30.54%	19.16%	4.52%	23.68%	47.54%	31.35%	17.73%	3.39%	21.12%	
Students with Disabilities	81.32%	11.00%	5.89%	1.79%	7.68%	73.56%	16.47%	8.12%	1.85%	9.97%	
English Learners	69.49%	23.23%	6.24%	1.05%	7.29%	65.41%	25.16%	8.30%	1.13%	9.43%	
4th Grade Mathematics											
All Students	24.88%	41.87%	28.72%	4.53%	33.25%	19.95%	39.61%	31.89%	8.55%	40.44%	
African American	44.70%	42.09%	12.67%	0.54%	13.21%	35.40%	44.51%	18.20%	1.89%	20.09%	
Hispanic	28.56%	45.77%	23.78%	1.88%	25.66%	27.46%	44.97%	24.21%	3.36%	27.57%	
Caucasian	17.35%	41.41%	35.00%	6.24%	41.24%	11.68%	36.45%	40.19%	11.68%	51.87%	
Economically Disadvantaged	31.30%	44.71%	22.28%	1.71%	23.99%	29.22%	45.07%	22.87%	2.85%	25.72%	
Students with Disabilities	70.25%	20.47%	7.52%	1.76%	9.28%	54.56%	31.41%	11.65%	2.38%	14.03%	

0.21%

9.43%

41.33%

4th Grade NAEP Participation Rates

9.22% Students with Disabilities (Literacy) = 88.67 English Learners (Literacy) = 96.80 Students with Disabilities (Mathematics) = 92.77 English Learners (Mathematics) = 96.63

46.85%

14.57% Students with Disabilities (Literacy) = 87.76 English Learners (Literacy) = 94.09 Students with Disabilities (Mathematics) = 88.77 English Learners (Mathematics) = 95.19

1.32%

15.89%



MODULE: Achievement - NAEP Results

	State NAEP Results					National Public NAEP Results				
			2018-2019			2018-2019				
	Below Basic	Basic	Proficient	Advanced	Proficient & Advanced	Below Basic	Basic	Proficient	Advanced	Proficient & Advanced
8th Grade Reading										
All Students	31.86%	38.62%	26.04%	3.48%	29.52%	28.50%	39.07%	28.54%	3.89%	32.43%
African American	54.77%	34.22%	10.63%	0.39%	11.02%	46.62%	38.71%	13.84%	0.84%	14.68%
Hispanic	33.01%	38.05%	26.65%	2.29%	28.94%	38.09%	40.48%	19.97%	1.46%	21.43%
Caucasian	24.37%	40.77%	30.64%	4.22%	34.86%	19.37%	39.34%	36.19%	5.10%	41.29%
Economically Disadvantaged	39.93%	39.42%	19.17%	1.48%	20.65%	40.02%	40.44%	18.31%	1.23%	19.54%
Students with Disabilities	79.21%	16.82%	3.74%	0.23%	3.97%	68.80%	24.71%	6.07%	0.42%	6.49%
English Learners	62.08%	33.98%	3.94%	0.00%	3.94%	72.56%	23.95%	3.38%	0.11%	3.49%
8th Grade Mathematics										
All Students	36.96%	35.73%	21.37%	5.94%	27.31%	31.96%	35.14%	23.15%	9.75%	32.90%
African American	66.43%	26.12%	7.02%	0.43%	7.45%	53.94%	32.71%	11.20%	2.15%	13.35%
Hispanic	41.48%	35.83%	19.82%	2.87%	22.69%	43.38%	37.15%	15.97%	3.50%	19.47%
Caucasian	26.30%	38.96%	26.54%	8.20%	34.74%	20.97%	36.05%	30.12%	12.86%	42.98%
Economically Disadvantaged	47.31%	36.00%	14.48%	2.21%	16.69%	45.63%	36.13%	14.92%	3.33%	18.25%
Students with Disabilities	85.86%	11.34%	2.43%	0.38%	2.81%	73.54%	20.35%	4.66%	1.45%	6.11%
English Learners	70.00%	25.13%	4.87%	0.00%	4.87%	73.06%	22.04%	4.20%	0.70%	4.90%

8th Grade NAEP Participation Rates

Students with Disabilities (Literacy) = 86.13 English Learners (Literacy) = 95.06 Students with Disabilities (Mathematics) = 88.08 English Learners (Mathematics) = 95.44 Students with Disabilities (Literacy) = 88.85 English Learners (Literacy) = 91.81 Students with Disabilities (Mathematics) = 90.60 English Learners (Mathematics) = 93.40



MODULE: Graduation Rates

	2017	-2018	2018-	-2019	2019	-2020
	District	State	District	State	District	State
Four-Year Graduation Rate						
Four-Year Graduation Rate All Students	92.4 %	89.2 %	>95%	87.6 %	>95%	88.8 %
Four-Year Graduation Rate African-American	N<10	85.6 %	N<10	83.4 %	N<10	84.5 %
Four-Year Graduation Rate Asian	N<10	94.7 %	N<10	93.9 %	N<10	93.6 %
Four-Year Graduation Rate Caucasian	92.2 %	91.2 %	>95%	89.6 %	>95%	90.9 %
Four-Year Graduation Rate Hawaiian/Pacific Islander	N<10	72.6 %	N<10	76.1 %	N<10	70.5 %
Four-Year Graduation Rate Hispanic	90.0 %	85.8 %	N<10	84.7 %	N<10	86.8 %
Four-Year Graduation Rate Native American	N<10	84.0 %	N<10	78.6 %	N<10	88.7 %
Four-Year Graduation Rate Two or More Races	N<10	89.9 %	N<10	87.1 %	N<10	85.8 %
Four-Year Graduation Rate Economically Disadvantaged	88.3 %	86.8 %	>95%	84.8 %	>95%	86.3 %
Four-Year Graduation Rate Non-Economically Disadvantaged	N/A	N/A	N/A	N/A	N/A	N/A
Four-Year Graduation Rate Students with Disabilities	N<10	84.6 %	>95%	82.6 %	93.3 %	84.1 %
Four-Year Graduation Rate Students without Disabilities	N/A	N/A	N/A	N/A	N/A	N/A
Four-Year Graduation Rate Current English Learners (EL)	N<10	82.7 %	N<10	82.8 %	N<10	84.5 %
Four-Year Graduation Rate Non-English Learners (includes Former EL Monitored 1-4 years)	N/A	N/A	N/A	N/A	N/A	N/A
Four-Year Graduation Rate Homeless	N<10	81.3 %	N<10	75.6 %	N<10	77.6 %
Four-Year Graduation Rate Children in Foster Care	N<10	73.5 %	N<10	68.0 %	N<10	64.6 %
Four-Year Graduation Rate Children with Parent that is Military Connected	N<10	94.3 %	N<10	95.3 %	N<10	94.9 %
Four-Year Graduation Rate Gifted and Talented	N<10	97.8 %	N<10	97.3 %	N<10	97.9 %
Four-Year Graduation Rate Female Students	96.9 %	92.0 %	98.4 %	90.0 %	100.0 %	91.3 %
Four-Year Graduation Rate Male Students	87.0 %	86.6 %	98.5 %	85.2 %	98.7 %	86.4 %
Four-Year Graduation Rate Migrant	N<10	82.8 %	N<10	82.6 %	N<10	81.1 %
	2017	-2018	2018-	-2019	2019	2020
	District	State	District	State	District	State
ive-Year Graduation Rate						
Fire Very Conduction Data All Chadrate	0.4.1.0/	00.7.0/	02.40/	00.2.0/	- OFW	00.00

	District	State	District	State	District	State
Five-Year Graduation Rate						
Five-Year Graduation Rate All Students	94.1 %	90.7 %	92.4 %	90.2 %	>95%	89.0 %
Five-Year Graduation Rate African-American	N<10	87.7 %	N<10	86.8 %	N<10	85.1 %
Five-Year Graduation Rate Asian	N<10	94.8 %	N<10	96.3 %	N<10	95.5 %
Five-Year Graduation Rate Caucasian	93.5 %	92.1 %	92.2 %	91.8 %	>95%	90.8 %
Five-Year Graduation Rate Hawaiian/Pacific Islander	N<10	76.4 %	N<10	77.1 %	N<10	79.2 %
Five-Year Graduation Rate Hispanic	>95%	89.2 %	90.9 %	87.5 %	N<10	86.8 %
Five-Year Graduation Rate Native American	N<10	91.6 %	N<10	85.7 %	N<10	82.7 %
Five-Year Graduation Rate Two or More Races	N<10	88.1 %	N<10	90.5 %	N<10	88.2 %
Five-Year Graduation Rate Economically Disadvantaged	89.1 %	88.0 %	88.3 %	87.9 %	>95%	86.4 %
Five-Year Graduation Rate Non-Economically Disadvantaged	N/A	N/A	N/A	N/A	N/A	N/A
Five-Year Graduation Rate Students with Disabilities	87.5 %	87.7 %	N<10	86.7 %	>95%	85.2 %
Five-Year Graduation Rate Students without Disabilities	N/A	N/A	N/A	N/A	N/A	N/A
Five-Year Graduation Rate Current English Learners (EL)	N<10	86.3 %	N<10	85.3 %	N<10	85.2 %
Five-Year Graduation Rate Non-English Learners (includes Former EL Monitored 1-4 years)	N/A	N/A	N/A	N/A	N/A	N/A
Five-Year Graduation Rate Homeless	N<10	88.5 %	N<10	82.7 %	N<10	77.9 %
Five-Year Graduation Rate Children in Foster Care	N<10	87.5 %	N<10	77.3 %	N<10	68.5 %
Five-Year Graduation Rate Children with Parent that is Military Connected	N<10	100.0 %	N<10	94.7 %	N<10	96.2 %
Five-Year Graduation Rate Gifted and Talented	N<10	100.0 %	N<10	97.8 %	N<10	97.6 %
Five-Year Graduation Rate Female Students	90.3 %	92.7 %	97.0 %	92.7 %	98.4 %	91.2 %
Five-Year Graduation Rate Male Students	97.3 %	88.8 %	86.8 %	87.8 %	98.5 %	86.9 %
Five-Year Graduation Rate Migrant	N<10	85.9 %	N<10	86.2 %	N<10	83.7 %



MODULE: College Readiness

	2	017-2018			2019-2020	
	Distric	t State	District	State	District	State
American College Test (ACT)						
Participation in Grade 11 Statewide ACT Administration	117	31,425	116	31,568	107	28,617
District Provided Remediation for Students Taking ACT					Υ	237
Number of Students Taking ACT in Grades 9-11	170	40,561	149	39,377	135	34,978
Number of Graduates that have taken ACT in High School	99	29,421	118	29,631	118	29,972
ACT Reading Average	22.46	20.32	21.27	20.18	22.68	20.01
ACT English Average	21.58	19.44	20.85	19.28	22.41	18.96
ACT Math Average	19.80	19.12	18.81	18.91	19.20	18.56
ACT Science Average	21.58	19.95	20.80	19.74	20.85	19.57
ACT Composite Average	21.51	19.86	20.62	19.68	21.45	19.42
he School Performance website at the following link has comparison of state and national ACT scores: http://	www.arkansased.gov/divisions/public	-school-accountabilit	y/school-performand	ce/report-card		
SAT® by College Board						
Number of Students Taking SAT College Admission Test	3	1,388		1,351	2	916
SAT Critical Reading Mean	670	589		591	685	592
SAT Math Mean	640	569		569	535	573
SAT Writing Mean						
Advanced Placement Courses (AP)						
Number of Students Taking Advanced Placement (AP) Courses	64	29,031	59	28,163	84	28,690
Number of AP Exams Taken	80	45,874	116	46,500	103	37,118
Number of AP Exams Scored 3, 4, or 5	35	15,869	45	16,863	58	16,885
nternational Baccalaureate Courses						
Number of Students Taking International Baccalaureate Courses		460		367	3	404
College Going Rates						
All Students	53.7 %	49.1 %	56.3 %	48.8 %	54.9 %	43.2 %
African-American	0.0 %	45.0 %	50.0 %	43.8 %	0.0 %	37.1 %
Hispanic	44.4 %	38.9 %	71.4 %	39.8 %	50.0 %	34.6 %
Caucasian	54.8 %	52.4 %	55.7 %	52.3 %	55.2 %	47.1 %
Economically Disadvantaged	35.7 %	41.3 %	35.1 %	41.2 %	35.9 %	35.6 %
Students with Disabilities	0.0 %	15.1 %	9.1 %	18.3 %	30.8 %	19.1 %
Current English Learners (EL)	50.0 %	24.0 %	0.0 %	25.9 %	100.0 %	21.6 %
Homeless	28.6 %	33.7 %	40.0 %	32.7 %	25.0 %	24.9 %
Children in Foster Care	0.0 %	40.9 %	0.0 %	40.5 %	0.0 %	28.7 %
Children with Parent that is Military Connected	0.0 %	58.9 %	100.0 %	54.1 %	100.0 %	50.4 %
Gifted and Talented	68.8 %	69.8 %	77.8 %	71.8 %	81.8 %	66.4 %
College Credit Accumulation Rates						
All Students	70.7 %	54.1 %	78.7 %	56.1 %	51.4 %	41.6 %
African-American	0.0 %	37.9 %	0.0 %	39.4 %	0.0 %	22.9 %
Hispanic	0.0 %	49.7 %	50.0 %	47.5 %	40.0 %	33.2 %
Caucasian	74.4 %	58.9 %	83.3 %	61.4 %	53.0 %	47.5 %
Economically Disadvantaged	46.7 %	42.9 %	31.3 %	44.9 %	26.7 %	31.4 %
Students with Disabilities	0.0 %	30.2 %	50.0 %	23.5 %	50.0 %	20.8 %
Current English Learners (EL)	0.0 %	32.5 %	0.0 %	38.1 %	0.0 %	17.1 %
Homeless	20.0 %	35.0 %	28.6 %	35.5 %	40.0 %	33.6 %
Children in Foster Care	0.0 %	51.6 %	0.0 %	42.0 %	0.0 %	41.4 %
Children with Parent that is Military Connected	0.0 %	60.8 %	0.0 %	60.8 %	100.0 %	53.5 %
Gifted and Talented	81.3 %	76.5 %	68.8 %	71.2 %	77.8 %	73.2 %

^{*} The College Credit Accumulation Rate definition from the U.S. Department of Education gives high school graduates two years at an institution of higher education to complete at least one year's worth of college credit that is applicable to a degree. Students graduating in the last school year listed have not yet had two years to complete a year of college credit. Only a basic level of suppression had been applied to CGR and CCAR datasets.



MODULE: School Performance

	2017-	-2018	2018-	-2019	2019-2020	
	District	State	District	State	District	State
School Performance Rating		N/A		N/A	CV	N/A
The following link has more information about school rating: http://www.ark	ansased.gov/divis	ions/public-school	-accountability/sch	nool-performance/	report-card	
Count of Schools with Rating = A	3	152	3	169	cv	cv
Count of Schools with Rating = B	1	313	1	311	cv	CV
Count of Schools with Rating = C	0	380	0	358	cv	cv
Count of Schools with Rating = D	0	145	0	150	cv	cv
Count of Schools with Rating = F	0	44	0	38	cv	cv
CV is shown instead of a value because Arkansas did not have a vear 2019-2020 due to the COVID-19 outbreak.	statewide sum	mative assessn	nent in school			
District Provides Textbooks or Digital Resources for	all Pupils					
District Provides Textbooks or Digital Resources for all Pupils	Υ	100 %	Υ	100 %	Υ	100 %
Annual Accreditation Status						
Accredited	4	1,046	4	1,053	4	1,045
Accredited Cited	0	5	0	0	0	1
Accredited Probationary	0	1	0	1	0	0
Attendance Rate						
Attendance Rate All Students	95.01 %	93.92 %	95.32 %	94.11 %	95.69 %	94.03 9
Attendance Rate African American	94 %	93.83 %	94.93 %	93.87 %	94.78 %	93.57 9
Attendance Rate Hispanic	95.17 %	93.95 %	94.82 %	94.25 %	96.54 %	94.33 9
Attendance Rate Caucasian	94.98 %	93.53 %	95.55 %	93.68 %	95.57 %	93.76 9
Attendance Rate Economically Disadvantaged	94.21 %	93.65 %	94.83 %	93.83 %	95.2 %	93.73 9
Attendance Rate Non-Economically Disadvantaged	96 %	93.63 %	95.82 %	93.67 %	96.27 %	93.72 9
Attendance Rate Students with Disabilities	94.47 %	93.8 %	94.75 %	93.91 %	95.21 %	93.8 %
Attendance Rate Students without Disabilities	95.11 %	93.93 %	95.41 %	94.16 %	95.8 %	94.06 9
Attendance Rate English Learners (EL)	94.54 %	94.79 %	93.65 %	94.72 %	96.31 %	94.42 9
Attendance Rate Non-EL (includes Former EL Monitored 1-4 years)	95.02 %	94.96 %	94.77 %	95.05 %	96.84 %	94.84 9
Attendance Rate Former EL (Monitored 1-4 years)	N<10	95.64 %	97.5 %	95.75 %	97.41 %	95.78 9
Attendance Rate Homeless	93.92 %	90.32 %	94.14 %	90.33 %	93.91 %	89.74 9
Attendance Rate Children in Foster Care	N<10	92.95 %	N<10	92.7 %	95.04 %	92.7 %
Attendance Rate Children with Parent on Active Military Duty	94.61 %	94.51 %	N<10	94.92 %	92.9 %	95.18 9
Attendance Rate Gifted and Talented	96.89 %	95.79 %	97.12 %	95.95 %	97.1 %	95.94 9
Attendance Rate Female Students	94.76 %	93.83 %	94.91 %	94.06 %	95.47 %	93.99 9
Attendance Rate Male Students	95.22 %	93.96 %	95.67 %	94.15 %	95.87 %	94.05 9
Attendance Rate Migrant	N<10	92.07 %	N<10	91.92 %	93.15 %	91.49 9
Dropout Rate						
Dropout Rate	0.90 %	2.36 %	0.26 %	2.00 %	0.00 %	1.31 %
College Remediation Rate						
College Remediation Rate	51.5 %	62.8 %	61.0 %	64.9 %	60.2 %	67.1 %
Enrollment						
October 1 Enrollment	1.746	479.258	1.714	478.318	1,729	479,43



MODULE: School Environment

	2017-2018		2018-2019		2019-2020	
	District	State	District	State	District	State
Discipline Policies Distributed to Parents	100 %	100 %	100 %	100 %	100 %	100 %
Discipline Training Provided to Staff	100 %	100 %	100 %	100 %	100 %	100 %
Parental Involvement Plan Adopted	100 %	100 %	100 %	100 %	100 %	100 %
District Alternative Learning Environment Compliance	Υ	100 %	Υ	100 %	Υ	100 %
Expulsions		979	1	926		617
Weapons Incidents		840		787		660
Staff Assaults		852		744		687
Student Assaults	2	3,339	1	2,761	1	3,112
Referrals to Law Enforcement		66		95		55
School-related Arrests		10		30		9

Civil Rights Data Collection (CRDC) 2016-2017

	Chronic Absences	In-School Suspensions	Out-of- School Suspensions	Expulsions	Incidents of Violence	Referrals to Law Enforcement	School- Related Arrests
All Students	142	163	38	RV	RV	RV	RV
African-American	RV	RV	RV	RV		RV	RV
Hispanic	10	14	RV	RV		RV	RV
Caucasian	123	141	30	RV		RV	RV
Economically Disadvantaged							
Students with Disabilities	24	23	RV	RV		RV	RV
English Learner	RV	RV	RV	RV		RV	RV
Male	64	120	33	RV		RV	RV
Female	78	43	RV	RV		RV	RV

Civil Rights Data Collection (CRDC) 2016-2017

	Pre-K Enrollment	Percentage in Pre-K	AP Enrollment	IB Enrollment	Concurrent Enrollment	Percentage in AP/IB/Concurrent
All Students	35	2.04 %	34	RV	82	6.76 %
African-American	RV	0.12 %	RV	RV	RV	0.06 %
Hispanic	RV	0.17 %	RV	RV	RV	0.06 %
Caucasian	30	1.75 %	33	RV	79	6.52 %
Economically Disadvantaged						
Students with Disabilities	RV	0.00 %	RV	RV	RV	0.52 %
English Learner	RV	0.00 %	RV	RV	RV	0.12 %
Male	15	0.87 %	25	RV	44	3.09 %
Female	20	1.16 %	RV	RV	38	3.67 %

Link for Civil Rights Data Collection: https://ocrdata.ed.gov

The CRDC is required by the Office for CWIR Tights. CRDC collects data on key education and civil rights issues in the nation's public schools. It collects a variety of information on enrollment, programs, and services, most of which is disaggregated into the subgroups of race/ethnicity, sex, limited English proficiency, and disability. The latest CRDS data is from year 2016-2017



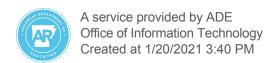
MODULE: Retention

	2017-	2017-2018		2019	2019-2020	
	District	State	District	State	District	State
Number of Students Retained at Grade 1	4	1,085	2	948	2	597
Percent of Students Retained at Grade 1	3.45 %	2.95 %	1.52 %	2.58 %	1.71 %	1.63 %
Number of Students Retained at Grade 2	1	369	0	338	0	239
Percent of Students Retained at Grade 2	0.72 %	1.00 %	0.00 %	0.94 %	0.00 %	0.66 %
Number of Students Retained at Grade 3	0	158	0	133	0	88
Percent of Students Retained at Grade 3	0.00 %	0.42 %	0.00 %	0.36 %	0.00 %	0.24 %
Number of Students Retained at Grade 4	0	86	0	59	0	35
Percent of Students Retained at Grade 4	0.00 %	0.22 %	0.00 %	0.16 %	0.00 %	0.10 %
Number of Students Retained at Grade 5	0	74	0	53	0	34
Percent of Students Retained at Grade 5	0.00 %	0.19 %	0.00 %	0.14 %	0.00 %	0.09 %
Number of Students Retained at Grade 6	0	139	0	129	0	59
Percent of Students Retained at Grade 6	0.00 %	0.38 %	0.00 %	0.33 %	0.00 %	0.15 %
Number of Students Retained at Grade 7	0	209	0	208	0	87
Percent of Students Retained at Grade 7	0.00 %	0.57 %	0.00 %	0.57 %	0.00 %	0.22 %
Number of Students Retained at Grade 8	0	222	1	169	0	110
Percent of Students Retained at Grade 8	0.00 %	0.61 %	0.75 %	0.46 %	0.00 %	0.30 %



MODULE: Teacher Quality

	2017-	2018	2018-	2019	2019	-2020
	District	State	District	State	District	State
Percentage of Teachers Certified (Licensed)	100.0 %	96.8 %	100.0 %	95.9 %	97.2 %	93.1 %
Percentage of Teachers having Bachelor's Degree as Highest Degree Awarded	59.0 %	53.0 %	58.0 %	52.0 %	58.0 %	51.0 %
Percentage of Teachers having Master's Degree as Highest Degree Awarded	41.0 %	42.0 %	42.0 %	43.0 %	42.0 %	44.0 %
Percentage of Teachers with Advanced Degree	0.0 %	1.0 %	0.0 %	1.0 %	0.0 %	1.0 %
	District	State	District	State	District	State
All Economic Levels (All Quartiles All Schools)						
Number of Teachers (Certified Teachers)	174	41,834	184	42,200	174	43,029
Number of Teachers Required to Receive a Summative Evaluation this year under Teacher Excellence and Support System	41	8,035	37	6,952	41	5,518
Number of Teachers Effective or Above under Teacher Excellence and Support System	41	7,845	37	6,731	41	5,859
Number Certified by National Board for Professional Teaching Standards	8	2,287	12	2,377	8	1,532
Number of Teachers Teaching with Emergency/Provisional Credentials	0	765	0	1,142	0	591
Percentage Teaching with Emergency/Provisional Credentials	0.0 %	1.8 %	0.0 %	2.7 %	0.0 %	1.4 %
Number of Teachers Teaching Out-of-field on Additional Licensure Plan (ALP)	4	1,459	2	867	4	2,063
Percentage of Teachers Teaching Out-of-field on Additional Licensure Plan (ALP)	2.3 %	3.5 %	1.1 %	2.1 %	2.3 %	4.8 %
Number of Inexperienced Teachers	48	7,134	16	7,348	48	13,902
Percentage of Teachers who are Inexperienced	27.6 %	17.1 %	8.7 %	17.4 %	27.6 %	32.3 %
Number of Teachers, Principals, and Assistant Principals	183	43,663	190	1,862	183	45,458
Number of Inexperienced Teachers, Principals, and Assistant Principals	48	N/A	N/A	N/A	N/A	N/A
Percentage of Teachers, Principals, and Assistant Principals who are Inexperienced AWL - Act 1240 Waive Licensure, CWL - Charter School Waive Licensure, SQI - Schools of Innovation	0.262295	N/A	N/A	N/A	N/A	N/A
	District	State	District	State	District	State
High Poverty (Highest Quartile of Schools Free and Reduced Lunch Percentage)						
Number of Teachers (Certified Teachers)		9,078		6,990		7,638
Number of Teachers Required to Receive a Summative Evaluation this year under Teacher Excellence and Support System		1,324		875		767
Number of Teachers Effective or Above under Teacher Excellence and Support System		1,262		819		814
Number Certified by National Board for Professional Teaching Standards		339		251		145
Number of Teachers Teaching with Emergency/Provisional Credentials		281		328		155
Percentage Teaching with Emergency/Provisional Credentials		3.1 %		4.7 %		2.0 %
Number of Teachers Teaching Out-of-field on Additional Licensure Plan (ALP)		380		162		367
Percentage of Teachers Teaching Out-of-field on Additional Licensure Plan (ALP)		4.2 %		2.3 %		4.8 %
Number of Inexperienced Teachers		1,747		1,367		3,424
Percentage of Teachers who are Inexperienced		19.2 %		19.6 %		44.8 %
Number of Teachers, Principals, and Assistant Principals		9,504		302		8,075
Number of Inexperienced Teachers, Principals, and Assistant Principals		N/A	N/A	N/A	N/A	N/A
Percentage of Teachers, Principals, and Assistant Principals who are Inexperienced		N/A	N/A	N/A	N/A	N/A
AWL - Act 1240 Waive Licensure, CWL - Charter School Waive Licensure, SOI - Schools of Innovation		14/	14/5	14/4	19/5	14/4
	District	State	District	State	District	State
Low Poverty (Lowest Quartile of Schools Free and Reduced Lunch Percentage) Number of Teachers (Certified Teachers)	143	12,453	184	14,212	174	14,407
Number of Teachers Required to Receive a Summative Evaluation this year under Teacher Excellence and Support System	10	2,507	37	2,466	41	1,876
Number of Teachers Effective or Above under Teacher Excellence and Support System	10	2,464	37	2,407	41	1,894
Number Certified by National Board for Professional Teaching Standards	8	877	12	1,085	8	711
Number of Teachers Teaching with Emergency/Provisional Credentials	0	154	0	261	0	133
Percentage Teaching with Emergency/Provisional Credentials	0.0 %	1.2 %	0.0 %	1.8 %	0.0 %	0.9 %
Number of Teachers Teaching Out-of-field on Additional Licensure Plan (ALP)	8	341	2	265	4	610
Percentage of Teachers Teaching Out-of-field on Additional Licensure Plan (ALP)	5.6 %	2.7 %	1.1 %	1.9 %	2.3 %	4.2 %
Number of Inexperienced Teachers	5.6 %	1,926	1.1 %	2,422	48	4,881
number of mexpenenced reachers	5.6 %	1,926	8.7 %	17.0 %	48 27.6 %	
·		10.070	0.7 70	17.0 90	27.0 70	33.9 %
Percentage of Teachers who are Inexperienced			100	C42	102	1E 107
Percentage of Teachers who are Inexperienced Number of Teachers, Principals, and Assistant Principals	148	12,978	190	643	183	15,187
Percentage of Teachers who are Inexperienced			190 N/A N/A	643 N/A N/A	183 N/A N/A	15,187 N/A N/A





	2017	'-2018	2018	3-2019	2019-2020		
	District		Di	strict	District		
School Board Training							
	School Board Member	Hours of Training	School Board Member	Hours of Training	School Board Member	Hours of Training	
	Jim Huffman	10.00	Jim Huffman	32.25			
	Clint Hull	48.25	Clint Hull	34.75			
	David Potts	11.00	David Potts	14.00			
	Tracy Taylor	11.00	Tracy Taylor	17.50			
	Kristie Teeter	26.50	Kristie Teeter	15.00			



MODULE: School Expenditures

	201	7-2018	201	8-2019	201	9-2020
	District	State	District	State	District	State
State and Local Expenditures						
State and Local Personnel Expenditures	\$10,476,478	\$2,960,908,776	\$10,636,683	\$3,000,419,199	\$10,694,753	\$3,057,685,304
State and Local Non-Personnel Expenditures	\$2,613,374	\$990,242,548	\$2,657,211	\$1,026,560,444	\$2,613,462	\$973,723,400
State and Local Grand Total Expenditures	\$13,089,852	\$3,951,151,324	\$13,293,894	\$4,026,979,643	\$13,308,215	\$4,031,408,703
State and Local Personnel Per-pupil Expenditures	\$6,082	\$6,231	\$6,215	\$6,316	\$6,203	\$6,419
State and Local Non-Personnel Per-pupil Expenditures	\$1,517	\$2,084	\$1,553	\$2,161	\$1,516	\$2,044
State and Local Per-pupil Expenditures	\$7,599	\$8,315	\$7,768	\$8,477	\$7,719	\$8,463
	District	State	District	State	District	State
Federal Expenditures						
Federal Personnel Expenditures	\$1,284,362	\$608,514,045	\$1,261,365	\$622,312,827	\$1,288,761	\$630,872,733
Federal Non-Personnel Expenditures	\$271,509	\$151,320,564	\$281,470	\$157,024,285	\$296,702	\$152,961,414
Federal Grand Total Expenditures	\$1,555,870	\$759,834,609	\$1,542,835	\$779,337,112	\$1,585,463	\$783,834,148
Federal Personnel Per-pupil Expenditures	\$746	\$1,281	\$737	\$1,310	\$748	\$1,324
Federal Non-Personnel Per-pupil Expenditures	\$158	\$318	\$164	\$331	\$172	\$321
Federal Per-pupil Expenditures	\$903	\$1,599	\$902	\$1,641	\$920	\$1,646
	District	State	District	State	District	State
Total Expenditures						
Total Personnel Expenditures	\$11,760,840	\$3,569,422,821	\$11,898,048	\$3,622,732,026	\$11,983,514	\$3,688,558,037
Total Non-Personnel Expenditures	\$2,884,882	\$1,141,563,112	\$2,938,682	\$1,183,584,728	\$2,910,165	\$1,126,684,814
Total Grand Total Expenditures	\$14,645,723	\$4,710,985,933	\$14,836,729	\$4,806,316,754	\$14,893,678	\$4,815,242,851
Total Personnel Per-pupil Expenditures	\$6,827	\$7,511	\$6,952	\$7,626	\$6,951	\$7,744
Total Non-Personnel Per-pupil Expenditures	\$1,675	\$2,402	\$1,717	\$2,491	\$1,688	\$2,365
Total Per-pupil Expenditures	\$8,502	\$9,914	\$8,669	\$10,117	\$8,639	\$10,109

^{*} Personnel Expenditures Salaries and Employee Benefits (Object Series 100 and 200)

** Non-Personnel Expenditures = Personnel Expenditures subtracted from Total Expenditures.

	201	7-2018	201	8-2019	201	9-2020
	District	State	District	State	District	State
Mills Voted	45.2	38.4	45.2	38.5	45.2	38.8
Average Teacher Salary	\$49,938	\$49,840	\$49,516	\$50,295	\$49,691	\$51,336
Extracurricular Expenditures	\$686,997	\$187,202,332	\$849,495	\$188,643,761	\$781,509	\$201,696,124
Capital Expenditures	\$236,450	\$573,071,733	\$1,258,786	\$728,022,446	\$1,089,814	\$728,645,955
Debt Service Expenditures	\$894,740	\$294,033,249	\$1,054,444	\$317,051,272	\$1,151,105	\$312,921,645
Free and Reduced Meals						
Percent of Students Eligible for Free and Reduced Meals	43.4 %	60.2 %	40.8 %	59.6 %	41.3 %	60.2 %
State Free and Reduced-Price Meal Rate††		60.6 %		59.7 %		61.0 %
National Free and Reduced-Price Meal Rate [†]		57.9 %		56.9 %		57.5 %

[†] Source: FNS National databank. †† State Free and Reduced Meal Rate includes preschool and adult education students.





MODULE: Alternatively Tested

		2017-2018		2018-2019			2019-2020		
	ELA	Math	Science	ELA	Math	Science	ELA	Math	Science
Grade 3	RV	RV	RV	RV	RV	RV	cv	CV	cv
Grade 4	RV	RV	RV	RV	RV	RV	cv	cv	cv
Grade 5	RV	RV	RV	RV	RV	RV	cv	cv	cv
Grade 6	RV	RV	RV	RV	RV	RV	cv	CV	CV
Grade 7	RV	RV	RV	RV	RV	RV	cv	cv	cv
Grade 8	RV	RV	RV	RV	RV	RV	cv	cv	cv
Grade 9	RV	RV	RV	RV	RV	RV	cv	cv	cv
Grade 10	RV	RV	RV	RV	RV	RV	CV	CV	cv

 $Dynamic\ Learning\ Maps\ assessments\ were\ not\ given\ in\ school\ year\ 2019-2020\ due\ to\ the\ COVID-19\ outbreak.$



			2019-2020		
	% Tested	% In Need of Support	% Close	% Ready	% Exceeds
Grade 3 English Language Arts (ELA)					
All	cv	cv	cv	cv	cv
Students with Disabilities	cv	cv	cv	CV	CV
Students without Disabilities	cv	cv	cv	cv	CV
English Learner	cv	cv	cv	cv	CV
Non-English Learner	cv	cv	CV	cv	CV
English Learner Students with Disabilities	CV	cv	CV	CV	CV
English Learner Students without Disabilities	cv	cv	cv	cv	CV
Non-English Learner Students with Disabilities	cv	cv	cv	cv	CV
Non-English Learner Students without Disabilities	cv	cv	cv	cv	cv
Female	CV	cv	CV	CV	CV
Female Students with Disabilities	cv	cv	cv	cv	CV
Female Students without Disabilities	cv	cv	cv	cv	cv
Female English Learner	CV	cv	CV	CV	CV
Female Non-English Learner	CV	cv	CV	CV	CV
Female English Learner with Disabilities	cv	cv	cv	cv	cv
Female English Learner without Disabilities	cv	cv	cv	cv	CV
Female Non-English Learner with Disabilities	cv	cv	CV	cv	CV
Female Non-English Learner without Disabilities	CV	cv	CV	CV	CV
Male	cv	cv	cv	cv	cv
Male Students with Disabilities	cv	cv	cv	cv	CV
Male Students without Disabilities	CV	cv	CV	cv	CV
Male English Learner	CV	cv	CV	CV	CV
Male Non-English Learner	cv	cv	cv	cv	CV
Male English Learner with Disabilities	cv	cv	cv	cv	CV
Male English Learner without Disabilities	CV	cv	CV	cv	CV
Male Non-English Learner with Disabilities	CV	cv	CV	CV	CV
Male Non-English Learner without Disabilities	cv	cv	cv	cv	cv
African-American	cv	cv	cv	cv	CV
African-American Students with Disabilities	CV	cv	CV	CV	CV
African-American Students without Disabilities	cv	cv	cv	CV	CV
African-American Non-English Learner	cv	cv	cv	cv	CV
African-American Non-English Learner with Disabilities	cv	cv	cv	cv	CV
African-American Non-English Learner without Disabilities	CV	cv	CV	CV	CV
African-American Female	cv	cv	cv	CV	CV
African-American Female with Disabilities	cv	cv	cv	cv	CV
African-American Female without Disabilities	cv	cv	CV	cv	CV
African-American Female Non-English Learner	CV	cv	CV	CV	CV
African-American Female Non-English Learner with Disabilities	cv	cv	cv	cv	CV
African-American Female Non-English Learner without Disabilities	cv	cv	cv	cv	cv
African-American Male	cv	cv	cv	cv	CV
African-American Male with Disabilities	CV	cv	CV	CV	CV
African-American Male without Disabilities	cv	cv	cv	cv	CV
African-American Male Non-English Learner	CV	CV	CV	CV	CV
African-American Male Non-English Learner with Disabilities	cv	cv	cv	CV	CV
African-American Male Non-English Learner without Disabilities	CV	cv	CV	CV	CV
Hispanic	cv	cv	CV	CV	CV
Hispanic Students with Disabilities	cv	cv	CV	CV	CV
Hispanic Students without Disabilities	CV	CV	CV	CV	CV
Hispanic English Learner	CV	cv	CV	CV	CV
Hispanic Non-English Learner	cv	cv	cv	cv	cv
Hispanic English Learner with Disabilities	cv	cv	cv	cv	cv
Hispanic English Learner without Disabilities	cv	cv	cv	cv	cv
Hispanic Non-English Learner with Disabilities	CV	cv	CV	CV	CV
Hispanic Non-English Learner without Disabilities	cv	cv	cv	CV	cv
Hispanic Female	cv	CV	cv	cv	cv

			2019-2020		
Hispanic Female with Disabilities	cv	cv	cv	cv	cv
Hispanic Female without Disabilities	cv	cv	CV	cv	CV
Hispanic Female English Learner	cv	cv	cv	cv	cv
Hispanic Female Non-English Learner	cv	cv	cv	cv	CV
Hispanic Female English Learner with Disabilities	cv	cv	cv	cv	cv
Hispanic Female English Learner without Disabilities	cv	cv	CV	cv	CV
Hispanic Female Non-English Learner with Disabilities	cv	cv	cv	cv	cv
Hispanic Female Non-English Learner without Disabilities	cv	cv	cv	cv	CV
Hispanic Male	cv	cv	CV	cv	cv
Hispanic Male with Disabilities	cv	cv	cv	cv	CV
Hispanic Male without Disabilities	cv	cv	cv	cv	cv
Hispanic Male English Learner	cv	cv	cv	cv	cv
Hispanic Male Non-English Learner	cv	cv	cv	CV	CV
Hispanic Male English Learner with Disabilities	cv	cv	cv	cv	CV
Hispanic Male English Learner without Disabilities	cv	cv	cv	cv	CV
Hispanic Male Non-English Learner with Disabilities	cv	CV	cv	CV	CV
Hispanic Male Non-English Learner without Disabilities	cv	CV	CV	CV	CV
Caucasian	cv	cv	cv	cv	CV
Caucasian Students with Disabilities	cv	cv	cv	cv	CV
Caucasian Students without Disabilities	cv	cv	cv	cv	CV
Caucasian English Learner	cv	CV	CV	CV	CV
Caucasian Non-English Learner	cv	cv	cv	cv	CV
Caucasian English Learner with Disabilities	cv	cv	cv	cv	CV
Caucasian English Learner without Disabilities	cv	CV	CV	CV	CV
Caucasian Non-English Learner with Disabilities	cv	CV	cv	CV	CV
Caucasian Non-English Learner without Disabilities	cv	cv	cv	CV	CV
Caucasian Female	cv	cv	cv	cv	CV
Caucasian Female with Disabilities	cv	cv	cv	cv	CV
Caucasian Female without Disabilities	cv	CV	cv	CV	CV
Caucasian Female English Learner	cv	cv	cv	CV	CV
Caucasian Female Non-English Learner	cv	cv	cv	cv	CV
Caucasian Female English Learner with Disabilities	cv	CV	cv	CV	CV
Caucasian Female Non-English Learner with Disabilities	cv	CV	CV	CV	CV
Caucasian Female Non-English Learner without Disabilities	cv	cv	cv	cv	CV
Caucasian Male	cv	cv	cv	cv	CV
Caucasian Male with Disabilities	cv	cv	cv	cv	CV
Caucasian Male without Disabilities	cv	CV	cv	CV	CV
Caucasian Male English Learner	cv	cv	cv	cv	cv
Caucasian Male Non-English Learner	CV	cv	cv	cv	CV
Caucasian Male English Learner with Disabilities	CV	CV	cv	CV	CV
Caucasian Male English Learner without Disabilities	CV	cv	cv	CV	CV
Caucasian Male Non-English Learner with Disabilities	cv	cv	cv	cv	cv
Caucasian Male Non-English Learner without Disabilities	cv	CV	cv	cv	CV



			2019-2020		
	% Tested	% In Need of Support	% Close	% Ready	% Exceeds
Grade 3 Mathematics					
All	CV	cv	CV	cv	CV
Students with Disabilities	CV	CV	cv	CV	cv
Students without Disabilities	CV	cv	cv	CV	cv
English Learner	CV	cv	cv	CV	cv
Non-English Learner	cv	cv	cv	CV	cv
English Learner Students with Disabilities	cv	cv	cv	CV	CV
English Learner Students without Disabilities	cv	cv	cv	cv	cv
Non-English Learner Students with Disabilities	cv	cv	cv	cv	cv
Non-English Learner Students without Disabilities	cv	cv	cv	cv	cv
Female	cv	cv	cv	cv	cv
Female Students with Disabilities	cv	cv	cv	cv	cv
Female Students without Disabilities	cv	cv	cv	cv	cv
Female English Learner	cv	cv	cv	cv	cv
Female Non-English Learner	cv	cv	cv	CV	CV
Female English Learner with Disabilities	cv	cv	cv	cv	cv
Female English Learner without Disabilities	cv	cv	cv	cv	cv
Female Non-English Learner with Disabilities	cv	cv	cv	CV	CV
Female Non-English Learner without Disabilities	cv	cv	cv	cv	CV
Male	cv	cv	cv	cv	cv
Male Students with Disabilities	cv	cv	cv	cv	cv
Male Students without Disabilities	cv	cv	cv	CV	cv
Male English Learner	cv	cv	cv	cv	CV
Male Non-English Learner	cv	cv	cv	cv	cv
Male English Learner with Disabilities	cv	cv	cv	cv	cv
Male English Learner without Disabilities	cv	cv	cv	cv	CV
Male Non-English Learner with Disabilities	cv	cv	cv	cv	CV
Male Non-English Learner without Disabilities	cv	cv	cv	cv	cv
African-American	cv	cv	cv	cv	cv
African-American Students with Disabilities	cv	cv	CV	cv	cv
African-American Students without Disabilities	cv	cv	cv	cv	cv
African-American Non-English Learner	cv	cv	cv	cv	cv
African-American Non-English Learner with Disabilities	cv	cv	cv	cv	cv
African-American Non-English Learner without Disabilities	CV	cv	CV	CV	CV
African-American Female	cv	cv	cv	cv	cv
African-American Female with Disabilities	cv	cv	cv	cv	cv
African-American Female without Disabilities	cv	cv	cv	cv	cv
African-American Female Non-English Learner	cv	cv	cv	CV	cv
African-American Female Non-English Learner with Disabilities	cv	cv	cv	cv	cv
African-American Female Non-English Learner without Disabilities	cv	cv	cv	cv	cv
African-American Male	cv	cv	cv	cv	cv
African-American Male with Disabilities	cv	cv	cv	cv	cv
African-American Male without Disabilities	cv	cv	cv	cv	cv
African-American Male Non-English Learner	cv	cv	cv	cv	cv
African-American Male Non-English Learner with Disabilities	cv	cv	cv	cv	cv
African-American Male Non-English Learner without Disabilities	cv	cv	cv	cv	cv
Hispanic	cv	cv	cv	cv	cv
Hispanic Students with Disabilities	cv	cv	cv	cv	cv
Hispanic Students without Disabilities	cv	cv	cv	cv	cv
Hispanic English Learner	cv	cv	cv	cv	cv
Hispanic Non-English Learner	cv	cv	cv	cv	cv
Hispanic English Learner with Disabilities	cv	cv	cv	cv	cv
Hispanic English Learner without Disabilities	CV	cv	CV	CV	cv
THE TAX BE RELEASED TO BE A SECOND TO SECOND T		617	C) /	CV	CV
Hispanic Non-English Learner with Disabilities	cv	cv	cv		
Hispanic Non-English Learner with Disabilities Hispanic Non-English Learner without Disabilities	CV CV	CV	CV	CV	CV

			2019-20	20	
Hispanic Female with Disabilities	cv	cv	cv	cv	cv
Hispanic Female without Disabilities	CV	cv	cv	cv	CV
Hispanic Female English Learner	cv	cv	cv	cv	cv
Hispanic Female Non-English Learner	CV	cv	cv	cv	CV
Hispanic Female English Learner with Disabilities	cv	cv	cv	cv	cv
Hispanic Female English Learner without Disabilities	cv	cv	cv	cv	cv
Hispanic Female Non-English Learner with Disabilities	cv	cv	cv	cv	cv
Hispanic Female Non-English Learner without Disabilities	cv	cv	cv	cv	cv
Hispanic Male	cv	cv	cv	cv	cv
Hispanic Male with Disabilities	cv	cv	cv	cv	cv
Hispanic Male without Disabilities	cv	cv	cv	cv	cv
Hispanic Male English Learner	cv	cv	cv	cv	cv
Hispanic Male Non-English Learner	cv	cv	cv	cv	cv
Hispanic Male English Learner with Disabilities	cv	cv	cv	cv	CV
Hispanic Male English Learner without Disabilities	cv	cv	cv	cv	cv
Hispanic Male Non-English Learner with Disabilities	cv	cv	cv	cv	cv
Hispanic Male Non-English Learner without Disabilities	cv	cv	cv	cv	cv
Caucasian	cv	cv	cv	cv	cv
Caucasian Students with Disabilities	cv	cv	cv	cv	cv
Caucasian Students without Disabilities	cv	cv	cv	cv	cv
Caucasian English Learner	CV	cv	cv	cv	CV
Caucasian Non-English Learner	cv	cv	cv	cv	cv
Caucasian English Learner with Disabilities	cv	cv	cv	cv	cv
Caucasian English Learner without Disabilities	cv	cv	cv	cv	cv
Caucasian Non-English Learner with Disabilities	CV	cv	cv	cv	CV
Caucasian Non-English Learner without Disabilities	CV	cv	cv	cv	CV
Caucasian Female	cv	cv	cv	cv	cv
Caucasian Female with Disabilities	cv	cv	cv	cv	cv
Caucasian Female without Disabilities	cv	cv	cv	cv	CV
Caucasian Female English Learner	cv	cv	cv	cv	CV
Caucasian Female Non-English Learner	cv	cv	cv	cv	cv
Caucasian Female English Learner with Disabilities	cv	cv	cv	cv	cv
Caucasian Female Non-English Learner with Disabilities	cv	cv	cv	cv	CV
Caucasian Female Non-English Learner without Disabilities	cv	cv	cv	cv	cv
Caucasian Male	cv	cv	cv	cv	cv
Caucasian Male with Disabilities	CV	cv	cv	cv	CV
Caucasian Male without Disabilities	CV	cv	cv	cv	cv
Caucasian Male English Learner	CV	cv	cv	cv	cv
Caucasian Male Non-English Learner	CV	cv	cv	cv	cv
Caucasian Male English Learner with Disabilities	CV	cv	cv	cv	CV
Caucasian Male English Learner without Disabilities	CV	cv	cv	cv	CV
Caucasian Male Non-English Learner with Disabilities	cv	cv	cv	cv	cv
Caucasian Male Non-English Learner without Disabilities	CV	cv	cv	cv	cv



	2019-2020				
	% Tested	% In Need of Support	% Close	% Ready	% Exceeds
Grade 3 Science					
All	cv	cv	cv	cv	cv
Students with Disabilities	cv	CV	CV	CV	CV
Students without Disabilities	cv	cv	cv	cv	CV
English Learner	cv	cv	cv	cv	cv
Non-English Learner	cv	cv	cv	CV	CV
English Learner Students with Disabilities	cv	cv	CV	CV	CV
English Learner Students without Disabilities	cv	cv	cv	cv	CV
Non-English Learner Students with Disabilities	CV	CV	CV	CV	CV
Non-English Learner Students without Disabilities	CV	CV	CV	CV	CV
Female	cv	cv	CV	CV	CV
Female Students with Disabilities	CV	cv	CV	CV	CV
Female Students without Disabilities	CV	cv	CV	CV	CV
Female English Learner	CV	CV	CV	CV	cv
Female Non-English Learner	cv	cv	cv	CV	CV
Female English Learner with Disabilities	CV	cv	CV	CV	CV
Female English Learner without Disabilities	CV	cv	CV	CV	CV
Female Non-English Learner with Disabilities	CV	CV	CV	CV	CV
Female Non-English Learner without Disabilities	CV	CV	CV	CV	CV
Male	CV	cv	CV	CV	cv
Male Students with Disabilities	CV	cv	CV	CV	CV
Male Students without Disabilities	CV	CV	CV	CV	CV
Male English Learner	cv	cv	CV	CV	CV
Male Non-English Learner	cv	cv	CV	CV	CV
Male English Learner with Disabilities	CV	cv	CV	CV	CV
Male English Learner without Disabilities	CV	CV	CV	CV	CV
Male Non-English Learner with Disabilities	CV	CV	CV	CV	CV
Male Non-English Learner without Disabilities	CV	cv	CV	CV	CV
African-American	CV	cv	CV	CV	cv
African-American Students with Disabilities	CV	cv	CV	CV	CV
African-American Students without Disabilities	cv	cv	cv	CV	CV
African-American Non-English Learner	CV	cv	CV	CV	CV
African-American Non-English Learner with Disabilities	CV	cv	CV	CV	CV
African-American Non-English Learner without Disabilities	CV	CV	CV	CV	CV
African-American Female	CV	CV	CV	CV	CV
African-American Female with Disabilities	cv	cv	CV	CV	CV
African-American Female without Disabilities	CV	cv	CV	CV	CV
African-American Female Non-English Learner	CV	CV	CV	CV	CV
African-American Female Non-English Learner with Disabilities	CV	CV	CV	CV	CV
African-American Female Non-English Learner without Disabilities	CV	cv	CV	CV	cv
African-American Male	CV	CV	CV	CV	cv
African-American Male with Disabilities	CV	CV	CV	CV	CV
African-American Male without Disabilities	CV	CV	CV	CV	CV
African-American Male Non-English Learner	CV	CV		CV	CV
African-American Male Non-English Learner with Disabilities	CV	CV	CV	CV	CV
African-American Male Non-English Learner without Disabilities	CV	CV	CV	CV	CV
Hispanic	CV	CV	CV	CV	CV
Hispanic Students with Disabilities	CV	CV	CV	CV	CV
Hispanic Students without Disabilities					CV
Hispanic English Learner	CV	CV	CV	CV	CV
Hispanic Non-English Learner	CV	CV	CV	CV	CV
Hispanic English Learner with Disabilities	CV	CV	CV	CV	CV
Hispanic English Learner without Disabilities	CV	CV	CV	CV	CV
Hispanic Non-English Learner with Disabilities	CV	CV	CV	CV	
Hispanic Non-English Learner without Disabilities	CV	CV	CV	CV	CV
Hispanic Female	cv	cv	cv	cv	cv

Hispanic Female with Disabilities CV CV CV CV CV CV Hispanic Female without Disabilities CV CV CV CV CV CV CV Hispanic Female English Learner CV CV CV CV CV CV CV CV Hispanic Female English Learner without Disabilities CV C				2010.20	20	
Hispanic Female without Disabilities				2019-20	120	
Hispanic Female English Learner	Hispanic Female with Disabilities	CV	cv	cv	CV	cv
Hispanic Female Non-English Learner with Disabilities CV CV CV CV CV CV CV CV Hispanic Female English Learner without Disabilities CV C	Hispanic Female without Disabilities	cv	cv	cv	CV	CV
Hispanic Female English Learner with Disabilities CV CV CV CV CV CV CV Hispanic Female English Learner without Disabilities CV C	Hispanic Female English Learner	cv	cv	cv	cv	cv
Hispanic Female English Learner with Disabilities CV CV CV CV CV CV CV Hispanic Female Non-English Learner without Disabilities CV Hispanic Mole Non-English Learner without Disabilities CV C	Hispanic Female Non-English Learner	cv	cv	cv	CV	cv
Hispanic Female Non-English Learner without Disabilities CV CV CV CV CV CV CV Hispanic Female Non-English Learner without Disabilities CV C	Hispanic Female English Learner with Disabilities	CV	cv	cv	CV	cv
Hispanic Female Non-English Learner without Disabilities CV CV CV CV CV CV Hispanic Male Hispanic Male with Disabilities CV CV CV CV CV CV CV Hispanic Male without Disabilities CV CV CV CV CV CV CV Hispanic Male without Disabilities CV CV CV CV CV CV CV CV Hispanic Male English Learner CV CV CV CV CV CV CV CV Hispanic Male English Learner CV CV CV CV CV CV CV Hispanic Male Non-English Learner without Disabilities CV CV CV CV CV CV CV CV CV Hispanic Male English Learner without Disabilities CV C	Hispanic Female English Learner without Disabilities	CV	cv	cv	CV	CV
Hispanic Male with Disabilities	Hispanic Female Non-English Learner with Disabilities	cv	cv	cv	cv	cv
Hispanic Male with Disabilities CV CV CV CV CV CV Hispanic Male without Disabilities CV CV CV CV CV CV CV Hispanic Male without Disabilities CV C	Hispanic Female Non-English Learner without Disabilities	cv	cv	cv	cv	cv
Hispanic Male without Disabilities	Hispanic Male	CV	cv	cv	CV	cv
Hispanic Male English Learner	Hispanic Male with Disabilities	CV	cv	cv	CV	CV
Hispanic Male Ron-English Learner with Disabilities CV CV CV CV CV CV CV Hispanic Male English Learner with Disabilities CV C	Hispanic Male without Disabilities	cv	cv	cv	cv	cv
Hispanic Male English Learner with Disabilities CV CV CV CV CV CV Hispanic Male English Learner without Disabilities CV C	Hispanic Male English Learner	cv	cv	cv	cv	cv
Hispanic Male English Learner with Disabilities CV CV CV CV CV CV Hispanic Male Non-English Learner with Disabilities CV CV CV CV CV CV Hispanic Male Non-English Learner without Disabilities CV CV CV CV CV CV Caucasian CV CV CV CV CV CV Caucasian Students with Disabilities CV CV CV CV CV CV Caucasian Students with Disabilities CV CV CV CV CV CV CV Caucasian English Learner CV CV CV CV CV CV CV Caucasian English Learner CV CV CV CV CV CV CV Caucasian English Learner CV CV CV CV CV CV CV Caucasian English Learner CV CV CV CV CV CV Caucasian English Learner CV CV CV CV CV CV Caucasian English Learner with Disabilities CV CV CV CV CV CV CV CV Caucasian English Learner without Disabilities CV Caucasian English Learner without Disabilities CV Caucasian Non-English Learner without Disabilities CV C	Hispanic Male Non-English Learner	CV	cv	CV	CV	CV
Hispanic Male Non-English Learner with Disabilities CV CV CV CV CV Hispanic Male Non-English Learner without Disabilities CV CV CV CV CV Caucasian CV CV CV CV CV Caucasian Students with Disabilities CV CV CV CV CV Caucasian Students with Disabilities CV CV CV CV CV Caucasian Students without Disabilities CV CV CV CV CV CV Caucasian English Learner CV CV CV CV CV CV Caucasian Non-English Learner CV CV CV CV CV CV Caucasian Non-English Learner CV CV CV CV CV CV CV Caucasian English Learner with Disabilities CV CV CV CV CV CV CV Caucasian English Learner with Disabilities CV CV CV CV CV CV CV Caucasian Non-English Learner with Disabilities CV CV CV CV CV CV CV Caucasian Non-English Learner without Disabilities CV CV CV CV CV CV CV CV CV Caucasian Female with Disabilities CV Caucasian Female CV CV CV CV CV CV CV CV Caucasian Female with Disabilities CV Caucasian Female with Disabilities CV C	Hispanic Male English Learner with Disabilities	cv	cv	cv	cv	cv
Hispanic Male Non-English Learner without Disabilities CV C	Hispanic Male English Learner without Disabilities	cv	cv	cv	cv	cv
Caucasian Students with Disabilities CV CU Cucasian Students without Disabilities CV CU CU Cucasian Students without Disabilities CV	Hispanic Male Non-English Learner with Disabilities	cv	cv	cv	cv	cv
Caucasian Students with Disabilities CV CV CV CV Caucasian Students without Disabilities CV CV CV CV CV Caucasian English Learner CV	Hispanic Male Non-English Learner without Disabilities	cv	cv	cv	CV	CV
Caucasian Students without Disabilities CV C	Caucasian	cv	cv	cv	cv	cv
Caucasian English Learner CV CV CV CV CV Caucasian Non-English Learner CV	Caucasian Students with Disabilities	cv	cv	cv	cv	cv
Caucasian Non-English Learner with Disabilities CV C	Caucasian Students without Disabilities	cv	cv	cv	cv	cv
Caucasian English Learner with Disabilities CV C	Caucasian English Learner	cv	cv	cv	CV	cv
Caucasian English Learner without Disabilities CV CV CV CV CV CV Caucasian Non-English Learner with Disabilities CV CV CV CV CV CV Caucasian Non-English Learner without Disabilities CV CV CV CV CV CV Caucasian Female CV CV CV CV CV CV Caucasian Female with Disabilities CV CV CV CV CV CV Caucasian Female with Disabilities CV CV CV CV CV CV Caucasian Female without Disabilities CV CV CV CV CV CV Caucasian Female English Learner CV CV CV CV CV CV Caucasian Female English Learner CV CV CV CV CV CV Caucasian Female English Learner CV CV CV CV CV CV Caucasian Female English Learner CV CV CV CV CV CV Caucasian Female Ron-English Learner with Disabilities CV CV CV CV CV CV Caucasian Female Ron-English Learner with Disabilities CV CV CV CV CV CV Caucasian Female Non-English Learner without Disabilities CV CV CV CV CV CV Caucasian Male CV CV CV CV CV CV Caucasian Male with Disabilities CV CV CV CV CV CV Caucasian Male with Disabilities CV CV CV CV CV CV Caucasian Male without Disabilities CV CV CV CV CV CV Caucasian Male without Disabilities CV CV CV CV CV CV Caucasian Male English Learner CV CV CV CV CV CV Caucasian Male English Learner CV CV CV CV CV CV Caucasian Male English Learner CV CV CV CV CV CV Caucasian Male English Learner CV CV CV CV CV CV Caucasian Male English Learner without Disabilities CV CV CV CV CV CV Caucasian Male English Learner without Disabilities CV CV CV CV CV CV Caucasian Male English Learner without Disabilities CV CV CV CV CV CV CV Caucasian Male English Learner without Disabilities CV CV CV CV CV CV CV Caucasian Male English Learner without Disabilities CV CV CV CV CV CV CV Caucasian Male English Learner without Disabilities CV CV CV CV CV CV CV Caucasian Male English Learner with Disabilities CV CV CV CV CV CV CV CV Caucasian Male Non-English Learner with Disabilities CV CV CV CV CV CV CV CV Caucasian Male Non-English Learner with Disabilities CV CV CV CV CV CV CV CV	Caucasian Non-English Learner	cv	cv	cv	cv	cv
Caucasian Non-English Learner with Disabilities CV CV CV CV CV CV Caucasian Non-English Learner without Disabilities CV CV CV CV CV CV Caucasian Female CV CV CV CV CV CV Caucasian Female with Disabilities CV CV CV CV CV CV Caucasian Female with Disabilities CV CV CV CV CV CV Caucasian Female without Disabilities CV CV CV CV CV CV Caucasian Female English Learner CV CV CV CV CV CV Caucasian Female English Learner CV CV CV CV CV CV CV Caucasian Female English Learner CV CV CV CV CV CV CV Caucasian Female Ron-English Learner with Disabilities CV CV CV CV CV CV Caucasian Female Non-English Learner with Disabilities CV CV CV CV CV CV Caucasian Female Non-English Learner with Disabilities CV CV CV CV CV CV Caucasian Female Non-English Learner without Disabilities CV CV CV CV CV CV Caucasian Male With Disabilities CV CV CV CV CV CV Caucasian Male with Disabilities CV CV CV CV CV CV Caucasian Male without Disabilities CV CV CV CV CV CV Caucasian Male without Disabilities CV CV CV CV CV CV Caucasian Male English Learner CV CV CV CV CV CV Caucasian Male English Learner CV CV CV CV CV CV Caucasian Male English Learner CV CV CV CV CV CV Caucasian Male English Learner with Disabilities CV CV CV CV CV CV Caucasian Male English Learner without Disabilities CV CV CV CV CV CV Caucasian Male English Learner without Disabilities CV CV CV CV CV CV Caucasian Male English Learner without Disabilities CV CV CV CV CV CV CV Caucasian Male English Learner without Disabilities CV CV CV CV CV CV CV Caucasian Male English Learner without Disabilities CV CV CV CV CV CV CV Caucasian Male English Learner without Disabilities CV CV CV CV CV CV CV Caucasian Male English Learner without Disabilities CV CV CV CV CV CV CV CV Caucasian Male English Learner without Disabilities CV CV CV CV CV CV CV CV Cucacasian Male English Learner with Disabilities CV CV CV CV CV CV CV CV CV	Caucasian English Learner with Disabilities	cv	cv	cv	cv	cv
Caucasian Non-English Learner without Disabilities CV C	Caucasian English Learner without Disabilities	cv	cv	cv	cv	cv
Caucasian Female CV CV CV CV CV Caucasian Female with Disabilities CV CV CV CV CV Caucasian Female without Disabilities CV CV CV CV CV CV Caucasian Female English Learner CV CV CV CV CV CV Caucasian Female English Learner CV CV CV CV CV CV Caucasian Female English Learner CV CV CV CV CV CV Caucasian Female English Learner CV CV CV CV CV CV Caucasian Female English Learner with Disabilities CV CV CV CV CV CV Caucasian Female Non-English Learner with Disabilities CV CV CV CV CV CV Caucasian Female Non-English Learner without Disabilities CV CV CV CV CV CV Caucasian Male CV CV CV CV CV CV Caucasian Male with Disabilities CV CV CV CV CV CV Caucasian Male English Learner CV CV CV CV CV CV Caucasian Male English Learner CV CV CV CV CV CV Caucasian Male English Learner CV CV CV CV CV CV Caucasian Male English Learner CV CV CV CV CV CV Caucasian Male English Learner CV CV CV CV CV CV Caucasian Male English Learner without Disabilities CV CV CV CV CV CV Caucasian Male English Learner without Disabilities CV CV CV CV CV CV Caucasian Male English Learner without Disabilities CV CV CV CV CV CV Caucasian Male English Learner without Disabilities CV CV CV CV CV CV CV Caucasian Male English Learner without Disabilities CV CV CV CV CV CV CV Caucasian Male English Learner without Disabilities CV CV CV CV CV CV CV Caucasian Male Non-English Learner with Disabilities CV CV CV CV CV CV CV Caucasian Male Non-English Learner with Disabilities CV CV CV CV CV CV CV	Caucasian Non-English Learner with Disabilities	CV	cv	CV	CV	CV
Caucasian Female with Disabilities CV CV CV CV CV CV Caucasian Female without Disabilities CV CV CV CV CV CV Caucasian Female English Learner CV CV CV CV CV CV Caucasian Female Braylish Learner CV CV CV CV CV CV Caucasian Female English Learner CV CV CV CV CV CV Caucasian Female English Learner with Disabilities CV CV CV CV CV CV Caucasian Female Non-English Learner with Disabilities CV CV CV CV CV CV Caucasian Female Non-English Learner with Disabilities CV CV CV CV CV CV Caucasian Male Non-English Learner without Disabilities CV CV CV CV CV CV Caucasian Male with Disabilities CV CV CV CV CV CV Caucasian Male with Disabilities CV CV CV CV CV CV Caucasian Male without Disabilities CV CV CV CV CV CV Caucasian Male English Learner CV CV CV CV CV CV Caucasian Male English Learner CV CV CV CV CV CV Caucasian Male English Learner CV CV CV CV CV CV Caucasian Male English Learner with Disabilities CV CV CV CV CV CV Caucasian Male English Learner with Disabilities CV CV CV CV CV CV Caucasian Male English Learner without Disabilities CV CV CV CV CV CV Caucasian Male English Learner without Disabilities CV CV CV CV CV CV Caucasian Male English Learner without Disabilities CV CV CV CV CV CV CV Caucasian Male English Learner without Disabilities CV CV CV CV CV CV CV Caucasian Male English Learner with Disabilities CV CV CV CV CV CV CV Caucasian Male English Learner without Disabilities CV CV CV CV CV CV CV Caucasian Male Non-English Learner with Disabilities CV CV CV CV CV CV CV CV	Caucasian Non-English Learner without Disabilities	cv	cv	cv	cv	cv
Caucasian Female without Disabilities CV CV CV CV CV Caucasian Female English Learner CV CV CV CV CV CV Caucasian Female Non-English Learner with Disabilities CV CV CV CV CV Caucasian Female English Learner with Disabilities CV CV CV CV CV Caucasian Female Non-English Learner without Disabilities CV CV CV CV CV Caucasian Male CV CV CV CV CV CV Caucasian Male with Disabilities CV CV CV CV CV Caucasian Male without Disabilities CV CV CV CV CV Caucasian Male English Learner CV CV CV CV CV Caucasian Male Non-English Learner with Disabilities CV CV CV CV CV Caucasian Male English Learner without Disabilities CV CV CV CV CV Caucasian Male English Learner without Disabilities CV CV CV CV CV	Caucasian Female	cv	cv	cv	cv	cv
Caucasian Female English Learner CV CV CV CV CV CV Caucasian Female English Learner CV CV CV CV CV CV Caucasian Female English Learner with Disabilities CV CV CV CV CV CV Caucasian Female Ron-English Learner with Disabilities CV CV CV CV CV CV Caucasian Female Non-English Learner with Disabilities CV CV CV CV CV CV Caucasian Female Non-English Learner without Disabilities CV CV CV CV CV CV Caucasian Male CV CV CV CV CV CV Caucasian Male without Disabilities CV CV CV CV CV CV Caucasian Male without Disabilities CV CV CV CV CV CV Caucasian Male English Learner CV CV CV CV CV CV Caucasian Male English Learner CV CV CV CV CV CV Caucasian Male English Learner CV CV CV CV CV CV Caucasian Male English Learner with Disabilities CV CV CV CV CV CV Caucasian Male English Learner without Disabilities CV CV CV CV CV CV Caucasian Male English Learner without Disabilities CV CV CV CV CV CV Caucasian Male English Learner without Disabilities CV CV CV CV CV CV Caucasian Male English Learner without Disabilities CV CV CV CV CV CV Caucasian Male English Learner without Disabilities CV CV CV CV CV CV Caucasian Male English Learner without Disabilities CV CV CV CV CV CV CV Caucasian Male English Learner without Disabilities CV CV CV CV CV CV CV	Caucasian Female with Disabilities	cv	cv	cv	CV	cv
Caucasian Female Non-English Learner CV CV CV CV CV Caucasian Female English Learner with Disabilities CV CV CV CV CV Caucasian Female Non-English Learner with Disabilities CV CV CV CV CV Caucasian Female Non-English Learner without Disabilities CV CV CV CV CV Caucasian Male CV CV CV CV CV Caucasian Male with Disabilities CV CV CV CV CV Caucasian Male without Disabilities CV CV CV CV CV Caucasian Male Non-English Learner CV CV CV CV CV Caucasian Male Non-English Learner with Disabilities CV CV CV CV CV Caucasian Male English Learner without Disabilities CV CV CV CV CV Caucasian Male English Learner without Disabilities CV CV CV CV CV Caucasian Male Non-English Learner without Disabilities CV CV CV CV CV	Caucasian Female without Disabilities	CV	cv	CV	CV	CV
Caucasian Female English Learner with Disabilities CV CV CV CV Caucasian Female Non-English Learner with Disabilities CV CV CV CV CV Caucasian Female Non-English Learner without Disabilities CV CV CV CV CV Caucasian Male CV CV CV CV CV Caucasian Male with Disabilities CV CV CV CV CV Caucasian Male without Disabilities CV CV CV CV CV Caucasian Male English Learner CV CV CV CV CV Caucasian Male Non-English Learner with Disabilities CV CV CV CV CV Caucasian Male English Learner without Disabilities CV CV CV CV CV Caucasian Male Non-English Learner with Disabilities CV CV CV CV CV	Caucasian Female English Learner	cv	cv	cv	cv	cv
Caucasian Female Non-English Learner with Disabilities CV CV CV CV CV Caucasian Female Non-English Learner without Disabilities CV CV CV CV CV Caucasian Male CV CV CV CV CV Caucasian Male with Disabilities CV CV CV CV CV Caucasian Male with Disabilities CV CV CV CV CV CV Caucasian Male without Disabilities CV CV CV CV CV CV Caucasian Male English Learner CV CV CV CV CV CV Caucasian Male English Learner CV CV CV CV CV CV Caucasian Male English Learner CV CV CV CV CV Caucasian Male English Learner with Disabilities CV CV CV CV CV CV Caucasian Male English Learner without Disabilities CV CV CV CV CV CV Caucasian Male English Learner without Disabilities CV CV CV CV CV Caucasian Male Non-English Learner with Disabilities CV CV CV CV CV Caucasian Male Non-English Learner with Disabilities CV CV CV CV CV Caucasian Male Non-English Learner with Disabilities CV CV CV CV CV CV CV CV	Caucasian Female Non-English Learner	cv	cv	cv	cv	cv
Caucasian Female Non-English Learner without Disabilities CV CV CV CV Caucasian Male CV CV CV CV CV Caucasian Male with Disabilities CV CV CV CV CV Caucasian Male without Disabilities CV CV CV CV CV Caucasian Male English Learner CV CV CV CV CV Caucasian Male Ron-English Learner with Disabilities CV CV CV CV CV Caucasian Male English Learner without Disabilities CV CV CV CV CV Caucasian Male Ron-English Learner with Disabilities CV CV CV CV CV	Caucasian Female English Learner with Disabilities	cv	cv	cv	cv	CV
Caucasian Male CV CV CV CV CV Caucasian Male with Disabilities CV CV CV CV CV Caucasian Male without Disabilities CV CV CV CV CV Caucasian Male English Learner CV CV CV CV CV CV Caucasian Male Non-English Learner CV CV CV CV CV CV Caucasian Male English Learner CV CV CV CV CV CV Caucasian Male English Learner CV CV CV CV CV CV Caucasian Male English Learner with Disabilities CV CV CV CV CV CV Caucasian Male English Learner without Disabilities CV CV CV CV CV CV Caucasian Male Non-English Learner with Disabilities CV CV CV CV CV CV CO CCV CV CV	Caucasian Female Non-English Learner with Disabilities	CV	cv	CV	CV	CV
Caucasian Male with Disabilities CV CV CV CV Caucasian Male without Disabilities CV CV CV CV Caucasian Male English Learner CV CV CV CV CV Caucasian Male Non-English Learner CV CV CV CV CV Caucasian Male English Learner with Disabilities CV CV CV CV CV Caucasian Male English Learner without Disabilities CV CV CV CV CV Caucasian Male Non-English Learner with Disabilities CV CV CV CV CV	Caucasian Female Non-English Learner without Disabilities	cv	cv	cv	cv	cv
Caucasian Male without Disabilities CV CV CV CV Caucasian Male English Learner CV CV CV CV Caucasian Male Non-English Learner CV CV CV CV CV Caucasian Male English Learner with Disabilities CV CV CV CV CV Caucasian Male English Learner without Disabilities CV CV CV CV CV Caucasian Male Non-English Learner with Disabilities CV CV CV CV CV	Caucasian Male	cv	cv	cv	CV	cv
Caucasian Male English Learner CV CV CV CV Caucasian Male Non-English Learner CV CV CV CV CV Caucasian Male English Learner with Disabilities CV CV CV CV CV Caucasian Male English Learner without Disabilities CV CV CV CV CV Caucasian Male Non-English Learner with Disabilities CV CV CV CV CV	Caucasian Male with Disabilities	CV	cv	cv	cv	cv
Caucasian Male Non-English Learner CV CV CV CV Caucasian Male English Learner with Disabilities CV CV CV CV Caucasian Male English Learner without Disabilities CV CV CV CV CV Caucasian Male Non-English Learner with Disabilities CV CV CV CV CV	Caucasian Male without Disabilities	CV	CV	CV	CV	CV
Caucasian Male English Learner with Disabilities CV CV CV CV Caucasian Male English Learner without Disabilities CV CV CV CV CV Caucasian Male Non-English Learner with Disabilities CV CV CV CV CV	Caucasian Male English Learner	cv	cv	cv	cv	
Caucasian Male English Learner without Disabilities CV CV CV CV CV CV CV CV CV CU Cucasian Male Non-English Learner with Disabilities CV CV CV CV CV CV	Caucasian Male Non-English Learner	cv	cv	cv	CV	cv
Caucasian Male Non-English Learner with Disabilities CV CV CV CV CV	Caucasian Male English Learner with Disabilities	CV	cv	cv	cv	cv
· · · · · · · · · · · · · · · · · · ·	Caucasian Male English Learner without Disabilities	cv	cv	cv	cv	CV
Caucasian Male Non-English Learner without Disabilities CV CV CV CV	Caucasian Male Non-English Learner with Disabilities	cv	cv	cv	cv	
	Caucasian Male Non-English Learner without Disabilities	cv	cv	cv	cv	CV



			2019-2020		
	% Tested	% In Need of Support	% Close	% Ready	% Exceeds
Grade 4 English Language Arts (ELA)					
All	cv	cv	cv	cv	cv
Students with Disabilities	cv	cv	CV	CV	CV
Students without Disabilities	cv	cv	cv	cv	CV
English Learner	cv	cv	CV	CV	CV
Non-English Learner	cv	CV	CV	cv	CV
English Learner Students with Disabilities	CV	CV	CV	cv	CV
English Learner Students without Disabilities	cv	cv	cv	cv	CV
Non-English Learner Students with Disabilities	cv	cv	cv	cv	cv
Non-English Learner Students without Disabilities	cv	cv	cv	cv	cv
Female	CV	CV	CV	cv	CV
Female Students with Disabilities	cv	cv	CV	cv	CV
Female Students without Disabilities	cv	cv	cv	cv	cv
Female English Learner	CV	CV	CV	cv	CV
Female Non-English Learner	CV	CV	CV	cv	CV
Female English Learner with Disabilities	cv	cv	cv	cv	cv
Female English Learner without Disabilities	cv	cv	cv	cv	CV
Female Non-English Learner with Disabilities	CV	CV	CV	cv	CV
Female Non-English Learner without Disabilities	CV	CV	CV	cv	CV
Male	cv	cv	cv	cv	cv
Male Students with Disabilities	cv	cv	cv	cv	CV
Male Students without Disabilities	CV	cv	CV	cv	CV
Male English Learner	CV	CV	CV	cv	CV
Male Non-English Learner	cv	cv	cv	cv	cv
Male English Learner with Disabilities	cv	cv	cv	cv	CV
Male English Learner without Disabilities	cv	cv	cv	cv	CV
Male Non-English Learner with Disabilities	CV	cv	CV	cv	CV
Male Non-English Learner without Disabilities	cv	cv	cv	cv	cv
African-American	cv	cv	cv	cv	CV
African-American Students with Disabilities	CV	CV	CV	cv	CV
African-American Students without Disabilities	cv	cv	cv	cv	CV
African-American Non-English Learner	cv	cv	cv	cv	cv
African-American Non-English Learner with Disabilities	cv	cv	cv	cv	CV
African-American Non-English Learner without Disabilities	CV	CV	CV	cv	CV
African-American Female	cv	cv	cv	cv	CV
African-American Female with Disabilities	cv	cv	cv	cv	CV
African-American Female without Disabilities	cv	cv	CV	cv	CV
African-American Female Non-English Learner	CV	CV	CV	cv	CV
African-American Female Non-English Learner with Disabilities	cv	cv	cv	cv	CV
African-American Female Non-English Learner without Disabilities	cv	cv	cv	cv	cv
African-American Male	cv	cv	cv	cv	CV
African-American Male with Disabilities	CV	CV	CV	cv	CV
African-American Male without Disabilities	cv	cv	cv	cv	CV
African-American Male Non-English Learner	cv	cv	cv	cv	cv
African-American Male Non-English Learner with Disabilities	cv	cv	cv	cv	CV
African-American Male Non-English Learner without Disabilities	CV	cv	CV	cv	CV
Hispanic	CV	CV	CV	cv	CV
Hispanic Students with Disabilities	cv	cv	CV	CV	CV
Hispanic Students without Disabilities	CV	cv	CV	CV	CV
Hispanic English Learner	CV	cv	CV	cv	CV
Hispanic Non-English Learner	cv	cv	cv	cv	cv
Hispanic English Learner with Disabilities	cv	cv	cv	cv	cv
Hispanic English Learner without Disabilities	cv	cv	cv	cv	cv
Hispanic Non-English Learner with Disabilities	CV	CV	CV	cv	CV
Hispanic Non-English Learner without Disabilities	cv	cv	cv	cv	cv
Hispanic Female	cv	cv	cv	cv	cv

			2019-2020		
Hispanic Female with Disabilities	cv	cv	cv	cv	cv
Hispanic Female without Disabilities	cv	cv	cv	cv	CV
Hispanic Female English Learner	cv	cv	cv	cv	cv
Hispanic Female Non-English Learner	cv	cv	CV	CV	CV
Hispanic Female English Learner with Disabilities	cv	cv	cv	cv	cv
Hispanic Female English Learner without Disabilities	cv	cv	cv	cv	CV
Hispanic Female Non-English Learner with Disabilities	cv	cv	cv	cv	cv
Hispanic Female Non-English Learner without Disabilities	cv	cv	CV	CV	CV
Hispanic Male	cv	cv	cv	cv	cv
Hispanic Male with Disabilities	cv	cv	cv	cv	CV
Hispanic Male without Disabilities	cv	cv	cv	CV	cv
Hispanic Male English Learner	cv	cv	cv	cv	cv
Hispanic Male Non-English Learner	CV	cv	CV	CV	CV
Hispanic Male English Learner with Disabilities	cv	cv	cv	CV	CV
Hispanic Male English Learner without Disabilities	cv	cv	cv	cv	CV
Hispanic Male Non-English Learner with Disabilities	CV	CV	CV	CV	CV
Hispanic Male Non-English Learner without Disabilities	CV	CV	CV	CV	CV
Caucasian	cv	cv	cv	cv	CV
Caucasian Students with Disabilities	cv	cv	cv	cv	CV
Caucasian Students without Disabilities	cv	cv	cv	cv	CV
Caucasian English Learner	CV	CV	CV	CV	CV
Caucasian Non-English Learner	cv	cv	cv	CV	CV
Caucasian English Learner with Disabilities	cv	cv	cv	cv	CV
Caucasian English Learner without Disabilities	CV	CV	CV	CV	CV
Caucasian Non-English Learner with Disabilities	CV	CV	CV	CV	CV
Caucasian Non-English Learner without Disabilities	cv	cv	cv	cv	CV
Caucasian Female	cv	cv	cv	cv	CV
Caucasian Female with Disabilities	cv	cv	cv	CV	CV
Caucasian Female without Disabilities	CV	CV	CV	CV	CV
Caucasian Female English Learner	cv	cv	cv	cv	CV
Caucasian Female Non-English Learner	cv	cv	cv	cv	CV
Caucasian Female English Learner with Disabilities	CV	CV	CV	CV	CV
Caucasian Female Non-English Learner with Disabilities	CV	CV	CV	CV	CV
Caucasian Female Non-English Learner without Disabilities	cv	cv	cv	cv	CV
Caucasian Male	cv	cv	cv	cv	CV
Caucasian Male with Disabilities	cv	cv	cv	CV	CV
Caucasian Male without Disabilities	CV	cv	CV	CV	CV
Caucasian Male English Learner	cv	cv	cv	cv	CV
Caucasian Male Non-English Learner	cv	cv	cv	cv	CV
Caucasian Male English Learner with Disabilities	cv	cv	cv	CV	CV
Caucasian Male English Learner without Disabilities	cv	cv	cv	CV	CV
Caucasian Male Non-English Learner with Disabilities	cv	cv	cv	cv	CV
Caucasian Male Non-English Learner without Disabilities	cv	cv	cv	cv	CV
					-



	2019-2020				
	% Tested	% In Need of Support	% Close	% Ready	% Exceeds
Grade 4 Mathematics					
All	cv	cv	CV	cv	cv
Students with Disabilities	cv	cv	cv	cv	cv
Students without Disabilities	cv	cv	cv	cv	CV
English Learner	cv	cv	cv	cv	cv
Non-English Learner	cv	cv	cv	cv	CV
English Learner Students with Disabilities	cv	cv	CV	cv	cv
English Learner Students without Disabilities	cv	cv	cv	cv	cv
Non-English Learner Students with Disabilities	CV	CV	CV	CV	CV
Non-English Learner Students without Disabilities	CV	CV	CV	CV	CV
Female	cv	cv	CV	CV	CV
Female Students with Disabilities	CV	cv	CV	CV	cv
Female Students without Disabilities	CV	cv	CV	CV	cv
Female English Learner	CV	CV	CV	CV	CV
Female Non-English Learner	cv	cv	CV	CV	CV
Female English Learner with Disabilities	CV	cv	CV	CV	cv
Female English Learner without Disabilities	CV	cv	CV	CV	CV
Female Non-English Learner with Disabilities	CV	CV	CV	CV	cv
Female Non-English Learner without Disabilities	CV	CV	CV	CV	CV
Male	CV	cv	CV	CV	cv
Male Students with Disabilities	CV	cv	CV	CV	CV
Male Students without Disabilities	CV	CV	CV	CV	CV
Male English Learner	CV	CV	CV	CV	cv
Male Non-English Learner	CV	cv	CV	CV	cv
Male English Learner with Disabilities	CV	cv	CV	CV	CV
Male English Learner without Disabilities	CV	CV	CV	CV	cv
Male Non-English Learner with Disabilities	CV	CV	CV	CV	cv
Male Non-English Learner without Disabilities	CV	CV	CV	CV	cv
African-American	CV	CV	CV	CV	CV
African-American Students with Disabilities	CV	CV	CV	CV	CV
African-American Students without Disabilities	CV	CV	CV	CV	cv
African-American Non-English Learner	CV	CV	CV	CV	CV
African-American Non-English Learner with Disabilities	CV	CV	CV	CV	CV
African-American Non-English Learner without Disabilities	CV	CV		CV	
African-American Female African-American Female with Disabilities	CV	CV	CV	CV	CV
	CV	CV	CV	CV	CV
African-American Female without Disabilities	CV	CV	CV	CV	CV
African-American Female Non-English Learner					
African-American Female Non-English Learner with Disabilities	CV	CV	CV	CV	CV
African-American Female Non-English Learner without Disabilities	CV	CV	CV	CV	CV
African-American Male African-American Male with Disabilities	CV	CV	CV	CV	CV
African-American Male with Disabilities African-American Male without Disabilities	CV	CV	CV	CV	CV
African-American Male Non-English Learner	CV	CV	CV	CV	CV
African-American Male Non-English Learner with Disabilities	CV	CV	CV	CV	CV
African-American Male Non-English Learner with Disabilities	CV	CV	CV	CV	CV
Hispanic	CV	CV	CV	CV	CV
Hispanic Students with Disabilities	CV	CV	CV	CV	CV
Hispanic Students with Disabilities	CV	CV	CV	CV	CV
Hispanic English Learner	CV	CV	CV	CV	CV
Hispanic Non-English Learner	cv	cv	CV	CV	CV
Hispanic English Learner with Disabilities	CV	CV	CV	CV	cv
Hispanic English Learner without Disabilities	cv	CV	CV	CV	CV
Hispanic Non-English Learner with Disabilities	CV	CV	CV	CV	CV
Hispanic Non-English Learner with Disabilities	CV	CV	CV	CV	CV
Hispanic Female	CV	CV	CV	CV	cv
- inspanie i cinaie				-•	

	2019-2020				
Hispanic Female with Disabilities	cv	cv	cv	cv	cv
Hispanic Female without Disabilities	cv	cv	cv	cv	CV
Hispanic Female English Learner	cv	cv	cv	cv	CV
Hispanic Female Non-English Learner	cv	cv	cv	cv	CV
Hispanic Female English Learner with Disabilities	cv	cv	cv	cv	CV
Hispanic Female English Learner without Disabilities	cv	cv	cv	cv	CV
Hispanic Female Non-English Learner with Disabilities	cv	cv	cv	cv	CV
Hispanic Female Non-English Learner without Disabilities	cv	cv	cv	cv	CV
Hispanic Male	CV	cv	cv	cv	CV
Hispanic Male with Disabilities	CV	cv	cv	cv	CV
Hispanic Male without Disabilities	cv	cv	cv	cv	CV
Hispanic Male English Learner	cv	cv	cv	cv	CV
Hispanic Male Non-English Learner	CV	cv	cv	cv	cv
Hispanic Male English Learner with Disabilities	cv	cv	cv	cv	cv
Hispanic Male English Learner without Disabilities	cv	cv	cv	cv	CV
Hispanic Male Non-English Learner with Disabilities	CV	cv	cv	cv	CV
Hispanic Male Non-English Learner without Disabilities	CV	cv	cv	cv	CV
Caucasian	cv	cv	cv	cv	cv
Caucasian Students with Disabilities	cv	cv	cv	cv	CV
Caucasian Students without Disabilities	CV	cv	cv	cv	cv
Caucasian English Learner	CV	cv	cv	cv	CV
Caucasian Non-English Learner	cv	cv	cv	cv	cv
Caucasian English Learner with Disabilities	cv	cv	cv	cv	CV
Caucasian English Learner without Disabilities	CV	cv	cv	cv	CV
Caucasian Non-English Learner with Disabilities	CV	cv	cv	CV	CV
Caucasian Non-English Learner without Disabilities	CV	cv	cv	cv	CV
Caucasian Female	cv	cv	cv	cv	CV
Caucasian Female with Disabilities	cv	CV	CV	cv	CV
Caucasian Female without Disabilities	CV	cv	cv	CV	CV
Caucasian Female English Learner	cv	cv	cv	cv	CV
Caucasian Female Non-English Learner	cv	cv	cv	cv	CV
Caucasian Female English Learner with Disabilities	CV	cv	cv	cv	CV
Caucasian Female Non-English Learner with Disabilities	CV	CV	cv	cv	CV
Caucasian Female Non-English Learner without Disabilities	cv	cv	cv	cv	CV
Caucasian Male	cv	cv	cv	cv	CV
Caucasian Male with Disabilities	cv	cv	cv	cv	CV
Caucasian Male without Disabilities	CV	CV	CV	CV	CV
Caucasian Male English Learner	cv	cv	cv	CV	CV
Caucasian Male Non-English Learner	cv	cv	cv	CV	CV
Caucasian Male English Learner with Disabilities	cv	cv	cv	cv	CV
Caucasian Male English Learner without Disabilities	cv	cv	cv	CV	CV
Caucasian Male Non-English Learner with Disabilities	cv	cv	cv	CV	CV
Caucasian Male Non-English Learner without Disabilities	cv	cv	cv	cv	cv



	2019-2020				
	% Tested	% In Need of Support	% Close	% Ready	% Exceeds
Grade 4 Science					
All	CV	cv	cv	cv	cv
Students with Disabilities	CV	cv	CV	CV	CV
Students without Disabilities	cv	cv	cv	cv	cv
English Learner	cv	cv	cv	cv	cv
Non-English Learner	cv	CV	cv	cv	CV
English Learner Students with Disabilities	CV	cv	cv	cv	CV
English Learner Students without Disabilities	cv	cv	cv	cv	cv
Non-English Learner Students with Disabilities	cv	cv	cv	cv	cv
Non-English Learner Students without Disabilities	cv	cv	cv	cv	cv
Female	cv	cv	cv	CV	cv
Female Students with Disabilities	cv	cv	cv	cv	cv
Female Students without Disabilities	cv	cv	cv	cv	cv
Female English Learner	CV	cv	cv	cv	cv
Female Non-English Learner	cv	cv	cv	cv	cv
Female English Learner with Disabilities	cv	cv	cv	cv	cv
Female English Learner without Disabilities	cv	cv	cv	cv	cv
Female Non-English Learner with Disabilities	cv	cv	cv	cv	cv
Female Non-English Learner without Disabilities	cv	cv	cv	cv	CV
Male	cv	cv	cv	cv	cv
Male Students with Disabilities	cv	cv	cv	cv	cv
Male Students without Disabilities	cv	cv	cv	cv	cv
Male English Learner	cv	cv	cv	cv	CV
Male Non-English Learner	cv	cv	cv	cv	cv
Male English Learner with Disabilities	cv	cv	cv	cv	cv
Male English Learner without Disabilities	cv	cv	cv	cv	cv
Male Non-English Learner with Disabilities	cv	cv	cv	cv	CV
Male Non-English Learner without Disabilities	cv	cv	cv	cv	cv
African-American	cv	cv	cv	cv	cv
African-American Students with Disabilities	cv	cv	cv	cv	CV
African-American Students without Disabilities	cv	cv	cv	cv	cv
African-American Non-English Learner	cv	cv	cv	cv	cv
African-American Non-English Learner with Disabilities	cv	cv	cv	cv	cv
African-American Non-English Learner without Disabilities	CV	cv	CV	CV	CV
African-American Female	cv	cv	cv	cv	cv
African-American Female with Disabilities	cv	cv	cv	cv	cv
African-American Female without Disabilities	cv	cv	cv	cv	cv
African-American Female Non-English Learner	CV	CV	CV	CV	CV
African-American Female Non-English Learner with Disabilities	cv	CV	CV	CV	CV
African-American Female Non-English Learner without Disabilities	cv	cv	CV	cv	cv
African-American Male	CV	CV	CV	CV	CV
African-American Male with Disabilities	CV	CV	CV	CV	CV
African-American Male without Disabilities	CV	CV	CV	CV	CV
African-American Male Non-English Learner	CV	CV	CV	CV	CV
African-American Male Non-English Learner with Disabilities	CV	CV	CV	CV	CV
African-American Male Non-English Learner without Disabilities	CV	CV	CV	CV	CV
Hispanic	CV	CV	CV	CV	CV
Hispanic Students with Disabilities	CV	CV	CV	CV	CV
Hispanic Students without Disabilities	cv	CV	CV	CV	CV
Hispanic English Learner	CV	CV	CV	CV	CV
Hispanic Non-English Learner	CV	CV	CV	CV	CV
Hispanic English Learner with Disabilities	CV	CV	CV	CV	CV
Hispanic English Learner without Disabilities	CV	CV	CV	CV	CV
Hispanic Non-English Learner with Disabilities	CV	CV	CV	CV	CV
Hispanic Non-English Learner without Disabilities	CV	CV	CV	CV	CV
Hispanic Female	cv	cv	cv	cv	cv



		2019-2020				
			2019-20	720		
Hispanic Female with Disabilities	cv	cv	cv	cv	cv	
Hispanic Female without Disabilities	cv	cv	cv	cv	CV	
Hispanic Female English Learner	cv	cv	cv	cv	cv	
Hispanic Female Non-English Learner	cv	cv	cv	cv	cv	
Hispanic Female English Learner with Disabilities	cv	CV	cv	cv	cv	
Hispanic Female English Learner without Disabilities	cv	cv	cv	CV	CV	
Hispanic Female Non-English Learner with Disabilities	cv	cv	cv	cv	cv	
Hispanic Female Non-English Learner without Disabilities	cv	cv	cv	cv	cv	
Hispanic Male	cv	cv	cv	CV	cv	
Hispanic Male with Disabilities	cv	cv	cv	cv	CV	
Hispanic Male without Disabilities	cv	cv	cv	cv	cv	
Hispanic Male English Learner	cv	cv	cv	cv	cv	
Hispanic Male Non-English Learner	cv	cv	CV	CV	CV	
Hispanic Male English Learner with Disabilities	cv	cv	cv	cv	CV	
Hispanic Male English Learner without Disabilities	cv	cv	cv	cv	cv	
Hispanic Male Non-English Learner with Disabilities	cv	cv	cv	cv	cv	
Hispanic Male Non-English Learner without Disabilities	cv	cv	cv	CV	CV	
Caucasian	cv	cv	cv	cv	cv	
Caucasian Students with Disabilities	cv	cv	cv	cv	cv	
Caucasian Students without Disabilities	cv	cv	cv	cv	cv	
Caucasian English Learner	cv	cv	CV	CV	CV	
Caucasian Non-English Learner	cv	cv	cv	cv	cv	
Caucasian English Learner with Disabilities	cv	cv	cv	cv	cv	
Caucasian English Learner without Disabilities	cv	cv	cv	cv	cv	
Caucasian Non-English Learner with Disabilities	cv	cv	CV	CV	CV	
Caucasian Non-English Learner without Disabilities	cv	cv	cv	cv	CV	
Caucasian Female	cv	cv	cv	cv	cv	
Caucasian Female with Disabilities	cv	cv	cv	CV	CV	
Caucasian Female without Disabilities	cv	cv	CV	CV	CV	
Caucasian Female English Learner	cv	cv	cv	cv	cv	
Caucasian Female Non-English Learner	cv	cv	cv	cv	cv	
Caucasian Female English Learner with Disabilities	cv	cv	cv	cv	cv	
Caucasian Female Non-English Learner with Disabilities	cv	cv	CV	CV	CV	
Caucasian Female Non-English Learner without Disabilities	cv	cv	cv	cv	cv	
Caucasian Male	cv	cv	cv	cv	cv	
Caucasian Male with Disabilities	cv	cv	cv	cv	cv	
Caucasian Male without Disabilities	cv	cv	CV	CV	CV	
Caucasian Male English Learner	cv	cv	cv	cv	CV	
Caucasian Male Non-English Learner	cv	cv	cv	cv	cv	
Caucasian Male English Learner with Disabilities	cv	cv	cv	cv	cv	
Caucasian Male English Learner without Disabilities	CV	cv	cv	cv	CV	
Caucasian Male Non-English Learner with Disabilities	cv	cv	cv	cv	cv	
Caucasian Male Non-English Learner without Disabilities	cv	cv	cv	cv	cv	



	2019-2020				
	% Tested	% In Need of Support	% Close	% Ready	% Exceeds
Grade 5 English Language Arts (ELA)					
All	cv	cv	cv	cv	cv
Students with Disabilities	cv	cv	CV	CV	CV
Students without Disabilities	cv	cv	cv	cv	CV
English Learner	cv	cv	cv	cv	CV
Non-English Learner	cv	cv	cv	cv	CV
English Learner Students with Disabilities	CV	cv	CV	CV	CV
English Learner Students without Disabilities	cv	cv	cv	cv	CV
Non-English Learner Students with Disabilities	cv	cv	cv	cv	cv
Non-English Learner Students without Disabilities	cv	cv	cv	cv	cv
Female	CV	cv	CV	CV	CV
Female Students with Disabilities	cv	cv	cv	cv	CV
Female Students without Disabilities	cv	cv	cv	cv	cv
Female English Learner	CV	cv	CV	cv	CV
Female Non-English Learner	CV	cv	cv	CV	CV
Female English Learner with Disabilities	cv	cv	cv	cv	cv
Female English Learner without Disabilities	cv	cv	cv	cv	CV
Female Non-English Learner with Disabilities	cv	cv	cv	cv	CV
Female Non-English Learner without Disabilities	CV	cv	CV	CV	CV
Male	cv	cv	cv	cv	cv
Male Students with Disabilities	cv	cv	cv	cv	CV
Male Students without Disabilities	cv	cv	cv	cv	CV
Male English Learner	CV	cv	cv	CV	CV
Male Non-English Learner	cv	cv	cv	cv	CV
Male English Learner with Disabilities	cv	cv	cv	cv	CV
Male English Learner without Disabilities	CV	cv	cv	cv	CV
Male Non-English Learner with Disabilities	CV	cv	cv	CV	CV
Male Non-English Learner without Disabilities	cv	cv	cv	cv	cv
African-American	cv	cv	cv	cv	CV
African-American Students with Disabilities	CV	cv	CV	CV	CV
African-American Students without Disabilities	cv	cv	cv	CV	CV
African-American Non-English Learner	cv	cv	cv	cv	CV
African-American Non-English Learner with Disabilities	cv	cv	cv	cv	CV
African-American Non-English Learner without Disabilities	CV	cv	cv	CV	CV
African-American Female	cv	cv	cv	CV	CV
African-American Female with Disabilities	cv	cv	cv	cv	CV
African-American Female without Disabilities	cv	cv	cv	cv	CV
African-American Female Non-English Learner	CV	cv	CV	CV	CV
African-American Female Non-English Learner with Disabilities	cv	cv	cv	CV	CV
African-American Female Non-English Learner without Disabilities	cv	cv	cv	cv	cv
African-American Male	cv	cv	cv	cv	CV
African-American Male with Disabilities	CV	cv	CV	CV	CV
African-American Male without Disabilities	cv	cv	cv	cv	CV
African-American Male Non-English Learner	CV	CV	CV	CV	CV
African-American Male Non-English Learner with Disabilities	cv	cv	cv	cv	CV
African-American Male Non-English Learner without Disabilities	CV	cv	CV	CV	CV
Hispanic	cv	cv	cv	CV	CV
Hispanic Students with Disabilities	cv	cv	cv	CV	CV
Hispanic Students without Disabilities	CV	CV	CV	CV	CV
Hispanic English Learner	CV	cv	CV	CV	CV
Hispanic Non-English Learner	cv	cv	cv	cv	cv
Hispanic English Learner with Disabilities	cv	cv	cv	cv	cv
Hispanic English Learner without Disabilities	cv	cv	cv	cv	cv
Hispanic Non-English Learner with Disabilities	CV	cv	CV	CV	CV
Hispanic Non-English Learner without Disabilities	cv	cv	cv	CV	cv
Hispanic Female	cv	CV	cv	cv	cv



			2019-2020		
Hispanic Female with Disabilities	cv	cv	cv	cv	cv
Hispanic Female without Disabilities	cv	cv	cv	cv	CV
Hispanic Female English Learner	cv	cv	cv	cv	cv
Hispanic Female Non-English Learner	cv	cv	CV	CV	CV
Hispanic Female English Learner with Disabilities	cv	cv	cv	cv	cv
Hispanic Female English Learner without Disabilities	cv	cv	cv	cv	CV
Hispanic Female Non-English Learner with Disabilities	cv	cv	cv	cv	cv
Hispanic Female Non-English Learner without Disabilities	cv	cv	CV	CV	CV
Hispanic Male	cv	cv	cv	cv	cv
Hispanic Male with Disabilities	cv	cv	cv	cv	CV
Hispanic Male without Disabilities	cv	cv	cv	CV	cv
Hispanic Male English Learner	cv	cv	cv	cv	cv
Hispanic Male Non-English Learner	CV	cv	cv	CV	CV
Hispanic Male English Learner with Disabilities	cv	cv	cv	CV	CV
Hispanic Male English Learner without Disabilities	cv	cv	cv	cv	CV
Hispanic Male Non-English Learner with Disabilities	CV	CV	CV	CV	CV
Hispanic Male Non-English Learner without Disabilities	CV	CV	CV	CV	CV
Caucasian	cv	cv	cv	cv	CV
Caucasian Students with Disabilities	cv	cv	cv	cv	CV
Caucasian Students without Disabilities	cv	cv	cv	CV	CV
Caucasian English Learner	CV	CV	CV	CV	CV
Caucasian Non-English Learner	cv	cv	cv	cv	CV
Caucasian English Learner with Disabilities	cv	cv	cv	cv	CV
Caucasian English Learner without Disabilities	CV	CV	CV	CV	CV
Caucasian Non-English Learner with Disabilities	CV	CV	CV	CV	CV
Caucasian Non-English Learner without Disabilities	cv	cv	cv	cv	CV
Caucasian Female	cv	cv	cv	cv	CV
Caucasian Female with Disabilities	cv	cv	cv	CV	CV
Caucasian Female without Disabilities	CV	CV	CV	CV	CV
Caucasian Female English Learner	cv	cv	cv	cv	CV
Caucasian Female Non-English Learner	cv	cv	cv	cv	CV
Caucasian Female English Learner with Disabilities	CV	CV	CV	CV	CV
Caucasian Female Non-English Learner with Disabilities	CV	CV	CV	CV	CV
Caucasian Female Non-English Learner without Disabilities	cv	cv	cv	cv	CV
Caucasian Male	cv	cv	cv	cv	CV
Caucasian Male with Disabilities	CV	CV	CV	CV	CV
Caucasian Male without Disabilities	CV	CV	CV	CV	CV
Caucasian Male English Learner	cv	cv	cv	cv	CV
Caucasian Male Non-English Learner	cv	cv	cv	cv	CV
Caucasian Male English Learner with Disabilities	cv	cv	cv	CV	CV
Caucasian Male English Learner without Disabilities	cv	cv	cv	CV	CV
Caucasian Male Non-English Learner with Disabilities	cv	cv	cv	cv	CV
Caucasian Male Non-English Learner without Disabilities	cv	cv	cv	cv	CV
					-



Part				2019-2020		
Students with Disabilities		% Tested	Need of	% Close	% Ready	% Exceeds
Students with Disabilities	Grade 5 Mathematics					
Students without Disabilities	All	cv	CV	CV	CV	cv
English Learner	Students with Disabilities	CV	CV	CV	CV	cv
Non-English Learner Students with Discibilities	Students without Disabilities	cv	cv	cv	cv	cv
English Learner Students with Disabilities	English Learner	cv	cv	cv	cv	cv
English Learner Students without Disabilities	Non-English Learner	CV	cv		cv	cv
Non-English Learner Students with Disobilities	· -					
Non-English Learner Students without Disabilities	· -					
Femole C	Non-English Learner Students with Disabilities					
Female Students with Disabilities						
Female Students without Disabilities						
Female English Learner						
Female Pons-English Learner with Disabilities						
Female English Learner with Disabilities						
Female English Learner without Disabilities						
Female Non-English Learner with Disabilities						
Female Non-English Learner without Disabilities						
Maile						
Male Students with Disabilities	Female Non-English Learner without Disabilities		cv			
Male Students without Disabilities						
Male English Learner						
Male Non-English Learner with Disabilities	Male Students without Disabilities					
Male English Learner with Disabilities CV CV CV CV Male English Learner with Disabilities CV	Male English Learner					
Male English Learner with Disabilities CV CV CV CV Male Non-English Learner with Disabilities CV	Male Non-English Learner					
Male Non-English Learner with Disabilities CV CV<	Male English Learner with Disabilities				cv	
Male Non-English Learner without Disabilities CV	Male English Learner without Disabilities					
African-American Students with Disabilities CV CV CV CV CV CV CV African-American Students without Disabilities CV African-American Non-English Learner with Disabilities CV African-American Non-English Learner with Disabilities CV						
African-American Students with Disabilities CV CV CV CV CV CV CV African-American Students without Disabilities CV C						
African-American Students without Disabilities CV CV CV CV CV CV African-American Non-English Learner CV CV CV CV CV African-American Non-English Learner with Disabilities CV CV CV CV CV African-American Non-English Learner without Disabilities CV CV CV CV CV African-American Female CV CV CV CV CV CV African-American Female with Disabilities CV CV CV CV CV CV CV African-American Female without Disabilities CV CV CV CV CV CV CV African-American Female without Disabilities CV CV CV CV CV CV CV African-American Female Non-English Learner CV CV CV CV CV CV CV African-American Female Non-English Learner with Disabilities CV CV CV CV CV CV CV CV CV African-American Female Non-English Learner without Disabilities CV C	African-American	cv	cv	cv	cv	cv
African-American Non-English Learner with Disabilities CV CV CV CV CV CV CV African-American Non-English Learner without Disabilities CV C						
African-American Non-English Learner with Disabilities CV CV CV CV CV CV CV African-American Non-English Learner without Disabilities CV African-American Female with Disabilities CV C	African-American Students without Disabilities					
African-American Non-English Learner without Disabilities CV CV CV CV CV CV CV African-American Female CV C						
African-American Female CV CV CV CV CV African-American Female with Disabilities CV CV CV CV CV African-American Female without Disabilities CV CV CV CV CV African-American Female Non-English Learner CV CV CV CV CV African-American Female Non-English Learner with Disabilities CV CV CV CV CV African-American Female Non-English Learner without Disabilities CV CV CV CV CV CV African-American Mole African-American Male Non-English Learner without Disabilities CV CV CV CV CV CV African-American Mole with Disabilities CV CV CV CV CV CV African-American Mole without Disabilities CV CV CV CV CV CV African-American Mole without Disabilities CV CV CV CV CV CV African-American Mole Non-English Learner CV CV CV CV CV CV African-American Mole Non-English Learner CV CV CV CV CV CV African-American Mole Non-English Learner with Disabilities CV CV CV CV CV CV African-American Mole Non-English Learner without Disabilities CV CV CV CV CV CV African-American Mole Non-English Learner without Disabilities CV CV CV CV CV CV Hispanic Students with Disabilities CV CV CV CV CV CV Hispanic Students with Disabilities CV CV CV CV CV CV Hispanic English Learner CV CV CV CV CV CV Hispanic English Learner with Disabilities CV CV CV CV CV CV Hispanic English Learner with Disabilities CV CV CV CV CV CV Hispanic English Learner without Disabilities CV CV CV CV CV CV Hispanic English Learner without Disabilities CV CV CV CV CV CV Hispanic English Learner without Disabilities CV CV CV CV CV CV Hispanic English Learner without Disabilities CV CV CV CV CV CV Hispanic English Learner without Disabilities CV CV CV CV CV CV Hispanic Non-English Learner without Disabilities CV CV CV CV CV CV Hispanic Non-English Learner without Disabilities CV CV CV CV CV CV Hispanic Non-English Learner without Disabilities CV CV CV CV CV CV CV Hispanic Non-English Learner without Disabilities CV CV CV CV CV CV Hispanic Non-English Learner without Disabilities CV CV CV CV CV CV CV Hispanic Non-English Learner without Disabi						
African-American Female with Disabilities CV CV CV CV CV CV African-American Female without Disabilities CV CV CV CV CV CV African-American Female Non-English Learner CV CV CV CV CV CV African-American Female Non-English Learner with Disabilities CV CV CV CV CV African-American Female Non-English Learner without Disabilities CV CV CV CV CV African-American Male African-American Male CV CV CV CV CV CV African-American Male CV CV CV CV CV CV African-American Male with Disabilities CV CV CV CV CV CV CV African-American Male with Disabilities CV CV CV CV CV CV CV African-American Male with Disabilities CV African-American Male Non-English Learner CV C	African-American Non-English Learner without Disabilities				cv	
African-American Female without Disabilities CV CV CV CV CV CV African-American Female Non-English Learner CV CV CV CV CV CV African-American Female Non-English Learner with Disabilities CV CV CV CV CV CV African-American Female Non-English Learner without Disabilities CV CV CV CV CV CV African-American Mole CV CV CV CV CV CV African-American Mole with Disabilities CV CV CV CV CV CV African-American Mole with Disabilities CV CV CV CV CV CV CV African-American Mole without Disabilities CV CV CV CV CV CV CV African-American Mole Non-English Learner CV CV CV CV CV CV CV African-American Mole Non-English Learner CV C						
African-American Female Non-English Learner with Disabilities CV CV CV CV CV CV CV African-American Female Non-English Learner without Disabilities CV C	African-American Female with Disabilities	cv	cv	cv	cv	
African-American Female Non-English Learner with Disabilities CV CV CV CV CV CV African-American Male CV CV CV CV CV African-American Male CV CV CV CV CV African-American Male with Disabilities CV CV CV CV CV African-American Male with Disabilities CV CV CV CV CV African-American Male without Disabilities CV CV CV CV CV CV African-American Male Non-English Learner CV CV CV CV CV CV African-American Male Non-English Learner CV CV CV CV CV CV African-American Male Non-English Learner CV CV CV CV CV CV African-American Male Non-English Learner with Disabilities CV CV CV CV CV CV African-American Male Non-English Learner without Disabilities CV CV CV CV CV CV Hispanic CV CV CV CV CV CV Hispanic Students with Disabilities CV CV CV CV CV CV Hispanic Students with Disabilities CV CV CV CV CV CV Hispanic English Learner CV CV CV CV CV Hispanic English Learner CV CV CV CV CV Hispanic English Learner with Disabilities CV CV CV CV CV Hispanic English Learner without Disabilities CV CV CV CV CV CV Hispanic English Learner without Disabilities CV CV CV CV CV CV Hispanic English Learner without Disabilities CV CV CV CV CV CV Hispanic English Learner without Disabilities CV CV CV CV CV CV Hispanic English Learner without Disabilities CV CV CV CV CV CV Hispanic Non-English Learner without Disabilities CV CV CV CV CV CV Hispanic Non-English Learner without Disabilities CV CV CV CV CV CV Hispanic Non-English Learner without Disabilities CV CV CV CV CV CV Hispanic Non-English Learner without Disabilities	African-American Female without Disabilities					
African-American Female Non-English Learner without Disabilities CV CV CV CV CV CV CV African-American Male African-American Male with Disabilities CV C						
African-American Male CV CV CV CV CV African-American Male with Disabilities CV CV CV CV African-American Male with Disabilities CV CV CV CV African-American Male Non-English Learner CV CV CV CV CV African-American Male Non-English Learner CV CV CV CV CV African-American Male Non-English Learner with Disabilities CV CV CV CV CV African-American Male Non-English Learner without Disabilities CV CV CV CV CV African-American Male Non-English Learner without Disabilities CV CV CV CV CV CV African-American Male Non-English Learner without Disabilities CV CV CV CV CV CV Hispanic CV CV CV CV CV CV CV CV Hispanic Students with Disabilities CV CV CV CV CV Hispanic English Learner CV CV CV CV CV Hispanic English Learner CV CV CV CV CV Hispanic English Learner with Disabilities CV CV CV CV CV Hispanic English Learner without Disabilities CV CV CV CV CV Hispanic English Learner without Disabilities CV CV CV CV CV Hispanic English Learner without Disabilities CV CV CV CV CV Hispanic Non-English Learner without Disabilities CV CV CV CV CV Hispanic Non-English Learner without Disabilities CV CV CV CV CV Hispanic Non-English Learner without Disabilities CV CV CV CV CV Hispanic Non-English Learner without Disabilities CV CV CV CV CV CV CV CV CV CV CV CV CV CV CV CV CV CV CV CV CV CV CV CV CV CV CV CV CV CV CV CV CV CV CV CV CV CV CV CV CV CV CV CV CV CV CV CV CV CV CV CV CV CV CV CV CV CV CV CV CV CV CV CV CV CV	African-American Female Non-English Learner with Disabilities	cv	cv		cv	cv
African-American Male with Disabilities CV CV CV CV CV CV CV CV African-American Male without Disabilities CV C	African-American Female Non-English Learner without Disabilities					
African-American Male without Disabilities CV CV<	African-American Male		cv			
African-American Male Non-English Learner CV CV CV CV CV African-American Male Non-English Learner with Disabilities CV CV CV CV CV African-American Male Non-English Learner without Disabilities CV CV CV CV CV Hispanic CV CV CV CV CV Hispanic Students with Disabilities CV CV CV CV CV Hispanic Students without Disabilities CV CV CV CV CV Hispanic English Learner CV CV CV CV CV Hispanic English Learner with Disabilities CV CV CV CV CV Hispanic English Learner with Disabilities CV CV CV CV CV Hispanic English Learner without Disabilities CV CV CV CV CV Hispanic Non-English Learner without Disabilities CV CV CV CV CV Hispanic Non-English Learner with Disabilities CV CV CV CV CV Hispanic Non-English Learner without Disabilities CV CV CV CV CV Hispanic Non-English Learner without Disabilities CV C						
African-American Male Non-English Learner with Disabilities CV CV CV CV CV African-American Male Non-English Learner without Disabilities CV CV CV CV CV Hispanic CV CV CV CV CV Hispanic Students with Disabilities CV CV CV CV CV Hispanic Students without Disabilities CV CV CV CV CV Hispanic English Learner CV CV CV CV CV Hispanic Non-English Learner CV CV CV CV CV Hispanic English Learner with Disabilities CV CV CV CV CV Hispanic English Learner without Disabilities CV CV CV CV CV CV Hispanic English Learner without Disabilities CV CV CV CV CV CV Hispanic English Learner without Disabilities CV CV CV CV CV CV Hispanic English Learner without Disabilities CV CV CV CV CV Hispanic Non-English Learner without Disabilities CV CV CV CV CV Hispanic Non-English Learner without Disabilities CV CV CV CV CV Hispanic Non-English Learner without Disabilities CV C						
African-American Male Non-English Learner without Disabilities CV CV CV CV CV CV CV Hispanic CV C	9					
Hispanic CV						
Hispanic Students with Disabilities CV CV CV CV CV Hispanic Students without Disabilities CV CV CV CV CV Hispanic English Learner CV CV CV CV CV Hispanic English Learner CV CV CV CV CV CV Hispanic English Learner with Disabilities CV CV CV CV CV Hispanic English Learner without Disabilities CV CV CV CV CV Hispanic Non-English Learner without Disabilities CV CV CV CV CV Hispanic Non-English Learner without Disabilities CV CV CV CV CV Hispanic Non-English Learner without Disabilities CV C						
Hispanic Students without Disabilities CV CV CV CV CV Hispanic English Learner CV CV CV CV CV Hispanic Non-English Learner CV CV CV CV CV Hispanic English Learner with Disabilities CV CV CV CV CV Hispanic English Learner without Disabilities CV CV CV CV Hispanic Non-English Learner with Disabilities CV CV CV CV Hispanic Non-English Learner without Disabilities CV C	· ·					
Hispanic English Learner						
Hispanic Non-English Learner CV <	Hispanic Students without Disabilities					
Hispanic English Learner with Disabilities CV CV CV CV Hispanic English Learner without Disabilities CV CV CV CV Hispanic Non-English Learner with Disabilities CV CV CV CV Hispanic Non-English Learner without Disabilities CV CV CV CV	Hispanic English Learner		cv			
Hispanic English Learner without Disabilities CV CV CV CV CV CV CV Hispanic Non-English Learner with Disabilities CV	Hispanic Non-English Learner					
Hispanic Non-English Learner with Disabilities CV CV CV CV CV CV Hispanic Non-English Learner without Disabilities CV CV CV CV CV CV	Hispanic English Learner with Disabilities					
Hispanic Non-English Learner without Disabilities CV CV CV CV CV						
1 3	Hispanic Non-English Learner with Disabilities	CV	CV	CV	CV	CV
Hispanic Female CV CV CV CV	Hispanic Non-English Learner without Disabilities	cv	cv	cv	CV	CV
	Hispanic Female	cv	cv	cv	cv	cv



	2019-2020				
Hispanic Female with Disabilities	cv	cv	cv	CV	CV
Hispanic Female without Disabilities	cv	cv	cv	cv	CV
Hispanic Female English Learner	cv	cv	cv	cv	CV
Hispanic Female Non-English Learner	cv	cv	cv	CV	CV
Hispanic Female English Learner with Disabilities	cv	cv	cv	CV	CV
Hispanic Female English Learner without Disabilities	cv	cv	cv	CV	CV
Hispanic Female Non-English Learner with Disabilities	cv	cv	cv	cv	cv
Hispanic Female Non-English Learner without Disabilities	cv	cv	cv	cv	CV
Hispanic Male	CV	CV	cv	CV	CV
Hispanic Male with Disabilities	CV	cv	cv	CV	CV
Hispanic Male without Disabilities	cv	cv	cv	cv	cv
Hispanic Male English Learner	cv	cv	cv	cv	CV
Hispanic Male Non-English Learner	CV	CV	cv	CV	CV
Hispanic Male English Learner with Disabilities	CV	cv	cv	CV	CV
Hispanic Male English Learner without Disabilities	cv	cv	cv	CV	CV
Hispanic Male Non-English Learner with Disabilities	cv	cv	cv	CV	CV
Hispanic Male Non-English Learner without Disabilities	CV	cv	CV	CV	CV
Caucasian	CV	cv	cv	CV	CV
Caucasian Students with Disabilities	cv	cv	cv	CV	CV
Caucasian Students without Disabilities	cv	cv	cv	CV	CV
Caucasian English Learner	CV	cv	cv	CV	CV
Caucasian Non-English Learner	cv	cv	cv	cv	CV
Caucasian English Learner with Disabilities	cv	cv	cv	cv	cv
Caucasian English Learner without Disabilities	cv	cv	cv	CV	CV
Caucasian Non-English Learner with Disabilities	CV	cv	cv	CV	CV
Caucasian Non-English Learner without Disabilities	cv	cv	cv	cv	CV
Caucasian Female	cv	cv	cv	cv	CV
Caucasian Female with Disabilities	cv	cv	cv	CV	CV
Caucasian Female without Disabilities	cv	CV	CV	CV	CV
Caucasian Female English Learner	cv	cv	cv	CV	CV
Caucasian Female Non-English Learner	cv	CV	cv	CV	CV
Caucasian Female English Learner with Disabilities	CV	CV	cv	CV	CV
Caucasian Female Non-English Learner with Disabilities	CV	CV	cv	CV	CV
Caucasian Female Non-English Learner without Disabilities	cv	cv	cv	cv	cv
Caucasian Male	cv	CV	cv	CV	CV
Caucasian Male with Disabilities	cv	cv	cv	cv	CV
Caucasian Male without Disabilities	cv	cv	cv	cv	cv
Caucasian Male English Learner	cv	cv	cv	cv	cv
Caucasian Male Non-English Learner	cv	cv	cv	cv	cv
Caucasian Male English Learner with Disabilities	cv	cv	CV	cv	CV
Caucasian Male English Learner without Disabilities	CV	cv	CV	CV	CV
Caucasian Male Non-English Learner with Disabilities	cv	cv	cv	cv	CV
Caucasian Male Non-English Learner without Disabilities	cv	cv	cv	cv	cv



			2019-2020		
	% Tested	% In Need of Support	% Close	% Ready	% Exceeds
Grade 5 Science					
All	cv	cv	cv	cv	cv
Students with Disabilities	CV	cv	CV	CV	CV
Students without Disabilities	CV	cv	CV	cv	cv
English Learner	cv	cv	cv	cv	cv
Non-English Learner	cv	cv	cv	cv	cv
English Learner Students with Disabilities	cv	cv	cv	cv	cv
English Learner Students without Disabilities	cv	cv	cv	cv	cv
Non-English Learner Students with Disabilities	cv	cv	cv	cv	cv
Non-English Learner Students without Disabilities	cv	cv	cv	cv	cv
Female	cv	cv	cv	CV	cv
Female Students with Disabilities	cv	cv	cv	cv	cv
Female Students without Disabilities	cv	cv	cv	cv	cv
Female English Learner	cv	cv	cv	cv	cv
Female Non-English Learner	cv	cv	cv	cv	cv
Female English Learner with Disabilities	cv	cv	cv	cv	cv
Female English Learner without Disabilities	cv	cv	cv	cv	cv
Female Non-English Learner with Disabilities	cv	cv	cv	cv	cv
Female Non-English Learner without Disabilities	cv	cv	cv	cv	CV
Male	cv	cv	cv	cv	cv
Male Students with Disabilities	cv	cv	cv	cv	cv
Male Students without Disabilities	cv	cv	cv	cv	cv
Male English Learner	cv	cv	cv	cv	cv
Male Non-English Learner	cv	cv	cv	cv	cv
Male English Learner with Disabilities	CV	cv	cv	cv	cv
Male English Learner without Disabilities	cv	cv	cv	cv	cv
Male Non-English Learner with Disabilities	cv	cv	cv	cv	cv
Male Non-English Learner without Disabilities	cv	cv	cv	cv	cv
African-American	cv	cv	cv	cv	cv
African-American Students with Disabilities	CV	cv	cv	cv	cv
African-American Students without Disabilities	cv	cv	cv	cv	cv
African-American Non-English Learner	cv	cv	cv	cv	cv
African-American Non-English Learner with Disabilities	cv	cv	cv	cv	cv
African-American Non-English Learner without Disabilities	cv	cv	cv	cv	cv
African-American Female	cv	cv	cv	cv	cv
African-American Female with Disabilities	cv	cv	cv	cv	cv
African-American Female without Disabilities	cv	cv	cv	cv	cv
African-American Female Non-English Learner	cv	cv	cv	CV	cv
African-American Female Non-English Learner with Disabilities	CV	cv	cv	cv	CV
African-American Female Non-English Learner without Disabilities	cv	cv	cv	cv	cv
African-American Male	cv	cv	cv	cv	CV
African-American Male with Disabilities	CV	cv	cv	cv	CV
African-American Male without Disabilities	cv	cv	cv	cv	CV
African-American Male Non-English Learner	CV	CV	CV	CV	CV
African-American Male Non-English Learner with Disabilities	cv	cv	cv	cv	cv
African-American Male Non-English Learner without Disabilities	CV	cv	cv	cv	CV
Hispanic	CV	cv	cv	cv	CV
Hispanic Students with Disabilities	CV	CV	CV	CV	CV
Hispanic Students without Disabilities	CV	CV	CV	CV	CV
Hispanic English Learner	CV	cv	cv	cv	CV
Hispanic Non-English Learner	CV	cv	cv	cv	CV
Hispanic English Learner with Disabilities	cv	cv	cv	cv	CV
Hispanic English Learner without Disabilities	CV	CV	CV	CV	CV
Hispanic Non-English Learner with Disabilities	CV	cv	cv	cv	cv
Hispanic Non-English Learner without Disabilities	CV	cv	cv	cv	cv
Hispanic Female	cv	cv	cv	cv	cv

			2019-20		
Hispanic Female with Disabilities	cv	cv	cv	cv	cv
Hispanic Female without Disabilities	cv	cv	cv	cv	cv
Hispanic Female English Learner	cv	cv	cv	cv	cv
Hispanic Female Non-English Learner	cv	cv	cv	cv	CV
Hispanic Female English Learner with Disabilities	cv	cv	cv	cv	CV
Hispanic Female English Learner without Disabilities	cv	cv	cv	cv	CV
Hispanic Female Non-English Learner with Disabilities	cv	cv	cv	cv	cv
Hispanic Female Non-English Learner without Disabilities	cv	cv	cv	cv	CV
Hispanic Male	cv	cv	CV	cv	CV
Hispanic Male with Disabilities	cv	cv	cv	cv	CV
Hispanic Male without Disabilities	cv	cv	cv	cv	CV
Hispanic Male English Learner	cv	cv	cv	cv	CV
Hispanic Male Non-English Learner	cv	cv	CV	cv	CV
Hispanic Male English Learner with Disabilities	cv	cv	cv	cv	CV
Hispanic Male English Learner without Disabilities	cv	cv	cv	CV	cv
Hispanic Male Non-English Learner with Disabilities	cv	cv	cv	cv	CV
Hispanic Male Non-English Learner without Disabilities	cv	cv	CV	cv	CV
Caucasian	cv	cv	cv	cv	CV
Caucasian Students with Disabilities	cv	cv	cv	cv	CV
Caucasian Students without Disabilities	cv	cv	CV	cv	CV
Caucasian English Learner	cv	cv	CV	cv	CV
Caucasian Non-English Learner	cv	cv	cv	cv	CV
Caucasian English Learner with Disabilities	cv	cv	cv	cv	CV
Caucasian English Learner without Disabilities	cv	cv	CV	cv	CV
Caucasian Non-English Learner with Disabilities	cv	cv	CV	cv	CV
Caucasian Non-English Learner without Disabilities	cv	cv	cv	cv	cv
Caucasian Female	cv	cv	cv	cv	cv
Caucasian Female with Disabilities	cv	cv	cv	cv	cv
Caucasian Female without Disabilities	cv	cv	cv	CV	CV
Caucasian Female English Learner	cv	cv	cv	cv	cv
Caucasian Female Non-English Learner	cv	cv	cv	cv	cv
Caucasian Female English Learner with Disabilities	CV	cv	cv	cv	CV
Caucasian Female Non-English Learner with Disabilities	cv	cv	cv	CV	CV
Caucasian Female Non-English Learner without Disabilities	cv	cv	cv	cv	cv
Caucasian Male	cv	cv	cv	cv	cv
Caucasian Male with Disabilities	cv	cv	cv	cv	cv
Caucasian Male without Disabilities	CV	cv	CV	CV	CV
Caucasian Male English Learner	cv	cv	cv	cv	cv
Caucasian Male Non-English Learner	cv	cv	cv	cv	cv
Caucasian Male English Learner with Disabilities	cv	cv	cv	cv	cv
Caucasian Male English Learner without Disabilities	cv	cv	cv	CV	CV
Caucasian Male Non-English Learner with Disabilities	cv	cv	cv	cv	cv
Caucasian Male Non-English Learner without Disabilities	cv	cv	cv	cv	cv



	2019-2020				
	% Tested	% In Need of Support	% Close	% Ready	% Exceeds
Grade 6 English Language Arts (ELA)					
All	cv	cv	cv	CV	CV
Students with Disabilities	cv	cv	cv	CV	CV
Students without Disabilities	cv	cv	cv	CV	CV
English Learner	cv	cv	CV	cv	CV
Non-English Learner	CV	CV	CV	CV	CV
English Learner Students with Disabilities	CV	CV	CV	CV	CV
English Learner Students without Disabilities	cv	cv	cv	CV	cv
Non-English Learner Students with Disabilities	cv	cv	cv	CV	cv
Non-English Learner Students without Disabilities	cv	cv	CV	CV	cv
Female	CV	CV	CV	CV	CV
Female Students with Disabilities	CV	CV	CV	CV	cv
Female Students without Disabilities	CV	CV	CV	CV	cv
Female English Learner	CV	CV	CV	CV	cv
Female Non-English Learner	CV	CV	CV	CV	cv
Female English Learner with Disabilities	CV	CV	CV	CV	cv
Female English Learner without Disabilities	CV	CV	CV	CV	CV
Female Non-English Learner with Disabilities	CV	CV	CV	CV	cv
Female Non-English Learner without Disabilities	CV	CV	CV	CV	cv
Male	CV	CV	CV	CV	cv
Male Students with Disabilities	CV	CV	CV	CV	cv
Male Students without Disabilities	CV	CV	CV	CV	cv
Male English Learner	CV	CV	CV	CV	cv
Male Non-English Learner	CV	CV	CV	CV	cv
Male English Learner with Disabilities	CV	CV	CV	CV	CV
Male English Learner without Disabilities	CV	CV	CV	CV	CV
Male Non-English Learner with Disabilities	cv	CV	CV	CV	CV
Male Non-English Learner without Disabilities	CV	CV	CV	CV	CV
African-American African-American Students with Disabilities	CV	CV	CV	CV	CV
African-American Students with Disabilities African-American Students without Disabilities	CV	CV	CV	CV	CV
African-American Non-English Learner	CV	CV	CV	CV	CV
African-American Non-English Learner with Disabilities	CV	CV	CV	CV	cv
African-American Non-English Learner without Disabilities	CV	CV	CV	CV	CV
African-American Female	CV	CV	CV	CV	cv
African-American Female with Disabilities	cv	cv	cv	cv	CV
African-American Female without Disabilities	CV	CV	cv	CV	cv
African-American Female Non-English Learner	cv	cv	cv	cv	cv
African-American Female Non-English Learner with Disabilities	cv	cv	cv	CV	CV
African-American Female Non-English Learner without Disabilities	cv	cv	cv	cv	cv
African-American Male	cv	cv	cv	cv	CV
African-American Male with Disabilities	cv	cv	cv	cv	cv
African-American Male without Disabilities	cv	cv	CV	CV	cv
African-American Male Non-English Learner	cv	cv	cv	CV	CV
African-American Male Non-English Learner with Disabilities	cv	cv	CV	cv	CV
African-American Male Non-English Learner without Disabilities	CV	CV	CV	CV	CV
Hispanic	cv	cv	cv	cv	cv
Hispanic Students with Disabilities	cv	cv	cv	cv	cv
Hispanic Students without Disabilities	cv	cv	cv	CV	cv
Hispanic English Learner	cv	cv	cv	cv	cv
Hispanic Non-English Learner	cv	cv	cv	cv	cv
Hispanic English Learner with Disabilities	cv	cv	cv	cv	cv
Hispanic English Learner without Disabilities	CV	CV	CV	CV	cv
Hispanic Non-English Learner with Disabilities	CV	CV	CV	CV	CV
Hispanic Non-English Learner without Disabilities	cv	cv	CV	CV	cv
Hispanic Female	CV	cv	CV	CV	cv

			2019-2020		
Hispanic Female with Disabilities	cv	cv	cv	cv	cv
Hispanic Female without Disabilities	cv	cv	cv	cv	CV
Hispanic Female English Learner	cv	cv	cv	cv	CV
Hispanic Female Non-English Learner	cv	cv	CV	CV	CV
Hispanic Female English Learner with Disabilities	cv	cv	cv	cv	CV
Hispanic Female English Learner without Disabilities	cv	cv	cv	cv	CV
Hispanic Female Non-English Learner with Disabilities	cv	cv	cv	CV	cv
Hispanic Female Non-English Learner without Disabilities	cv	cv	CV	CV	CV
Hispanic Male	cv	cv	cv	cv	cv
Hispanic Male with Disabilities	cv	cv	cv	cv	CV
Hispanic Male without Disabilities	cv	cv	cv	CV	cv
Hispanic Male English Learner	cv	cv	cv	CV	CV
Hispanic Male Non-English Learner	CV	cv	cv	CV	CV
Hispanic Male English Learner with Disabilities	cv	cv	cv	cv	CV
Hispanic Male English Learner without Disabilities	cv	cv	cv	cv	CV
Hispanic Male Non-English Learner with Disabilities	CV	CV	CV	CV	CV
Hispanic Male Non-English Learner without Disabilities	CV	CV	CV	CV	CV
Caucasian	cv	cv	cv	CV	CV
Caucasian Students with Disabilities	cv	cv	cv	cv	CV
Caucasian Students without Disabilities	cv	cv	cv	CV	CV
Caucasian English Learner	CV	CV	CV	CV	CV
Caucasian Non-English Learner	cv	cv	cv	cv	CV
Caucasian English Learner with Disabilities	cv	cv	cv	cv	CV
Caucasian English Learner without Disabilities	CV	CV	CV	CV	CV
Caucasian Non-English Learner with Disabilities	CV	CV	CV	CV	CV
Caucasian Non-English Learner without Disabilities	cv	cv	cv	cv	CV
Caucasian Female	cv	cv	cv	cv	CV
Caucasian Female with Disabilities	cv	cv	cv	CV	CV
Caucasian Female without Disabilities	CV	CV	CV	CV	CV
Caucasian Female English Learner	cv	cv	cv	cv	CV
Caucasian Female Non-English Learner	cv	cv	cv	cv	CV
Caucasian Female English Learner with Disabilities	CV	CV	CV	CV	CV
Caucasian Female Non-English Learner with Disabilities	cv	CV	CV	CV	CV
Caucasian Female Non-English Learner without Disabilities	cv	cv	cv	cv	CV
Caucasian Male	cv	cv	cv	cv	CV
Caucasian Male with Disabilities	cv	cv	cv	CV	CV
Caucasian Male without Disabilities	cv	cv	CV	CV	CV
Caucasian Male English Learner	cv	cv	cv	cv	cv
Caucasian Male Non-English Learner	cv	cv	cv	cv	cv
Caucasian Male English Learner with Disabilities	cv	cv	cv	CV	CV
Caucasian Male English Learner without Disabilities	cv	cv	cv	CV	CV
Caucasian Male Non-English Learner with Disabilities	cv	cv	cv	cv	cv
Caucasian Male Non-English Learner without Disabilities	cv	cv	cv	cv	CV



			2019-2020		
	% Tested	% In Need of Support	% Close	% Ready	% Exceeds
Grade 6 Mathematics					
All	cv	cv	cv	cv	cv
Students with Disabilities	cv	cv	CV	CV	cv
Students without Disabilities	cv	cv	cv	cv	cv
English Learner	cv	cv	cv	cv	cv
Non-English Learner	cv	cv	cv	cv	cv
English Learner Students with Disabilities	cv	cv	CV	cv	CV
English Learner Students without Disabilities	cv	cv	CV	cv	CV
Non-English Learner Students with Disabilities	cv	CV	CV	CV	CV
Non-English Learner Students without Disabilities	CV	CV	CV	CV	CV
Female	cv	CV	CV	CV	CV
Female Students with Disabilities	cv	CV	CV	CV	CV
Female Students without Disabilities	cv	CV	CV	CV	CV
Female English Learner	cv	CV	CV	CV	CV
Female Non-English Learner	cv	CV	CV	CV	CV
Female English Learner with Disabilities	cv	CV	CV	CV	CV
Female English Learner without Disabilities	CV	CV	CV	CV	CV
Female Non-English Learner with Disabilities	CV	CV	CV	CV	CV
Female Non-English Learner without Disabilities	cv	cv	CV	CV	CV
Male	cv	cv	CV	cv	CV
Male Students with Disabilities	cv	cv	cv	cv	cv
Male Students without Disabilities	cv	cv	CV	CV	CV
Male English Learner	cv	cv	CV	CV	CV
Male Non-English Learner	cv	cv	cv	cv	cv
Male English Learner with Disabilities	cv	cv	cv	cv	cv
Male English Learner without Disabilities	cv	cv	CV	CV	cv
Male Non-English Learner with Disabilities	cv	cv	cv	cv	cv
Male Non-English Learner without Disabilities	cv	cv	cv	cv	cv
African-American	CV	cv	CV	CV	CV
African-American Students with Disabilities	cv	cv	CV	CV	cv
African-American Students without Disabilities	cv	cv	CV	CV	CV
African-American Non-English Learner	cv	cv	CV	CV	CV
African-American Non-English Learner with Disabilities	cv	cv	cv	cv	cv
African-American Non-English Learner without Disabilities	cv	cv	cv	CV	cv
African-American Female	cv	cv	CV	cv	CV
African-American Female with Disabilities	cv	cv	CV	CV	CV
African-American Female without Disabilities	cv	cv	cv	cv	cv
African-American Female Non-English Learner	cv	CV	CV	CV	CV
African-American Female Non-English Learner with Disabilities	cv	cv	CV	cv	cv
African-American Female Non-English Learner without Disabilities	cv	CV	CV	CV	CV
African-American Male	cv	cv	cv	cv	cv
African-American Male with Disabilities	cv	cv	CV	CV	CV
African-American Male without Disabilities	cv	cv	cv	cv	cv
African-American Male Non-English Learner	cv	cv	CV	CV	CV
African-American Male Non-English Learner with Disabilities	CV	cv	CV	CV	CV
African-American Male Non-English Learner without Disabilities	cv	CV	CV	CV	CV
Hispanic	cv	CV	CV	CV	CV
Hispanic Students with Disabilities	cv	CV	CV	CV	CV
Hispanic Students without Disabilities	CV	CV	CV	CV	CV
Hispanic English Learner	cv	CV	CV	CV	CV
Hispanic Non-English Learner	cv	CV	CV	CV	CV
Hispanic English Learner with Disabilities	cv	cv	CV	CV	CV
Hispanic English Learner without Disabilities	CV	CV	CV	CV	CV
Hispanic Non-English Learner with Disabilities	cv	cv	cv	CV	cv
Hispanic Non-English Learner without Disabilities	cv	cv	CV	cv	CV
Hispanic Female	cv	cv	cv	cv	cv

			2019-20		
Hispanic Female with Disabilities	CV	cv	cv	cv	cv
Hispanic Female without Disabilities	cv	cv	cv	cv	cv
Hispanic Female English Learner	cv	cv	cv	cv	cv
Hispanic Female Non-English Learner	cv	cv	cv	cv	cv
Hispanic Female English Learner with Disabilities	cv	cv	cv	cv	cv
Hispanic Female English Learner without Disabilities	cv	cv	cv	cv	cv
Hispanic Female Non-English Learner with Disabilities	cv	cv	cv	cv	cv
Hispanic Female Non-English Learner without Disabilities	cv	cv	cv	cv	cv
Hispanic Male	cv	cv	cv	cv	cv
Hispanic Male with Disabilities	cv	cv	cv	cv	cv
Hispanic Male without Disabilities	cv	cv	cv	cv	cv
Hispanic Male English Learner	cv	cv	cv	cv	cv
Hispanic Male Non-English Learner	cv	cv	cv	cv	CV
Hispanic Male English Learner with Disabilities	cv	cv	cv	cv	cv
Hispanic Male English Learner without Disabilities	cv	cv	cv	cv	CV
Hispanic Male Non-English Learner with Disabilities	cv	cv	cv	cv	cv
Hispanic Male Non-English Learner without Disabilities	cv	cv	cv	cv	cv
Caucasian	cv	cv	cv	cv	CV
Caucasian Students with Disabilities	cv	cv	cv	cv	CV
Caucasian Students without Disabilities	cv	cv	cv	cv	cv
Caucasian English Learner	cv	cv	cv	cv	CV
Caucasian Non-English Learner	cv	cv	cv	cv	cv
Caucasian English Learner with Disabilities	cv	cv	cv	cv	cv
Caucasian English Learner without Disabilities	cv	cv	cv	cv	cv
Caucasian Non-English Learner with Disabilities	cv	cv	cv	cv	CV
Caucasian Non-English Learner without Disabilities	cv	cv	cv	cv	cv
Caucasian Female	cv	cv	cv	cv	cv
Caucasian Female with Disabilities	cv	cv	cv	cv	CV
Caucasian Female without Disabilities	cv	cv	cv	cv	CV
Caucasian Female English Learner	cv	cv	cv	cv	cv
Caucasian Female Non-English Learner	cv	cv	cv	cv	cv
Caucasian Female English Learner with Disabilities	cv	cv	cv	cv	cv
Caucasian Female Non-English Learner with Disabilities	cv	cv	cv	cv	CV
Caucasian Female Non-English Learner without Disabilities	cv	cv	cv	cv	cv
Caucasian Male	cv	cv	cv	cv	cv
Caucasian Male with Disabilities	cv	cv	cv	cv	cv
Caucasian Male without Disabilities	cv	cv	cv	cv	CV
Caucasian Male English Learner	cv	cv	cv	cv	cv
Caucasian Male Non-English Learner	cv	cv	cv	cv	cv
Caucasian Male English Learner with Disabilities	cv	cv	cv	cv	CV
Caucasian Male English Learner without Disabilities	cv	cv	cv	cv	cv
Caucasian Male Non-English Learner with Disabilities	cv	cv	cv	cv	cv
Caucasian Male Non-English Learner without Disabilities	cv	cv	cv	cv	CV



	2019-2020					
	% Tested	% In Need of Support	% Close	% Ready	% Exceeds	
Grade 6 Science						
All	cv	cv	cv	cv	CV	
Students with Disabilities	CV	cv	CV	CV	CV	
Students without Disabilities	cv	cv	cv	cv	CV	
English Learner	cv	cv	cv	cv	cv	
Non-English Learner	cv	cv	cv	CV	CV	
English Learner Students with Disabilities	cv	CV	CV	CV	cv	
English Learner Students without Disabilities	cv	cv	cv	cv	cv	
Non-English Learner Students with Disabilities	CV	CV	CV	CV	CV	
Non-English Learner Students without Disabilities	CV	CV	CV	CV	CV	
Female	CV	cv	CV	CV	CV	
Female Students with Disabilities	CV	CV	CV	CV	cv	
Female Students without Disabilities	CV	CV	CV	cv	CV	
Female English Learner	CV	CV	CV	CV	cv	
Female Non-English Learner	CV	cv	cv	CV	CV	
Female English Learner with Disabilities	CV	cv	CV	CV	cv	
Female English Learner without Disabilities	CV	cv	CV	CV	CV	
Female Non-English Learner with Disabilities	CV	CV	CV	CV	CV	
Female Non-English Learner without Disabilities	CV	CV	CV	CV	cv	
Male	CV	cv	CV	CV	cv	
Male Students with Disabilities	cv	cv	CV	CV	CV	
Male Students without Disabilities	CV	CV	CV	CV	CV	
Male English Learner	CV	CV	CV	CV	cv	
Male Non-English Learner	cv	cv	CV	CV	CV	
Male English Learner with Disabilities	CV	cv	CV	CV	CV	
Male English Learner without Disabilities	CV	CV	CV	CV	CV	
Male Non-English Learner with Disabilities	CV	CV	CV	CV	cv	
Male Non-English Learner without Disabilities	CV	CV	CV	CV	cv	
African-American	CV	CV	CV	CV	cv	
African-American Students with Disabilities	CV	CV	CV	CV	CV	
African-American Students without Disabilities	cv	cv	cv	CV	CV	
African-American Non-English Learner	CV	CV	CV	CV	cv	
African-American Non-English Learner with Disabilities	CV	CV	CV	CV	CV	
African-American Non-English Learner without Disabilities	CV	CV	CV	CV	cv	
African-American Female	CV	CV	CV	CV	cv	
African-American Female with Disabilities	cv	cv	CV	CV	CV	
African-American Female without Disabilities	CV	cv	CV	CV	CV	
African-American Female Non-English Learner	CV	CV	CV	CV	CV	
African-American Female Non-English Learner with Disabilities	CV	CV	CV	CV	cv	
African-American Female Non-English Learner without Disabilities	CV	CV	CV	CV	cv	
African-American Male	CV	CV	CV	CV	cv	
African-American Male with Disabilities	CV	CV	CV	CV	cv	
African-American Male without Disabilities	CV	CV	CV	CV	cv	
African-American Male Non-English Learner	CV	CV	CV	CV	cv	
African-American Male Non-English Learner with Disabilities	CV	CV	CV	cv	CV	
African-American Male Non-English Learner without Disabilities	CV	CV	CV	CV	CV	
Hispanic	CV	CV	CV	CV	CV	
Hispanic Students with Disabilities	CV	CV	CV	CV	CV	
Hispanic Students without Disabilities	CV	CV	CV	CV	cv	
Hispanic English Learner	CV	CV	CV	CV	CV	
Hispanic Non-English Learner	CV	CV	CV	CV	cv	
Hispanic English Learner with Disabilities	CV	CV	CV	CV	CV	
Hispanic English Learner without Disabilities	CV	CV	CV	CV	CV	
Hispanic Non-English Learner with Disabilities	CV	CV	CV	CV	cv	
Hispanic Non-English Learner without Disabilities	CV	CV	CV	CV	cv	
Hispanic Female	cv	cv	cv	cv	cv	

			2019-20		
Hispanic Female with Disabilities	CV	cv	cv	cv	CV
Hispanic Female without Disabilities	cv	cv	cv	cv	cv
Hispanic Female English Learner	cv	cv	cv	cv	cv
Hispanic Female Non-English Learner	cv	cv	cv	cv	cv
Hispanic Female English Learner with Disabilities	cv	cv	cv	cv	CV
Hispanic Female English Learner without Disabilities	cv	cv	cv	cv	CV
Hispanic Female Non-English Learner with Disabilities	cv	cv	cv	cv	cv
Hispanic Female Non-English Learner without Disabilities	cv	cv	cv	cv	cv
Hispanic Male	cv	cv	cv	cv	CV
Hispanic Male with Disabilities	cv	cv	cv	cv	cv
Hispanic Male without Disabilities	cv	cv	cv	cv	cv
Hispanic Male English Learner	cv	cv	cv	cv	CV
Hispanic Male Non-English Learner	CV	cv	cv	cv	CV
Hispanic Male English Learner with Disabilities	cv	cv	cv	cv	cv
Hispanic Male English Learner without Disabilities	cv	cv	cv	cv	cv
Hispanic Male Non-English Learner with Disabilities	CV	cv	cv	CV	CV
Hispanic Male Non-English Learner without Disabilities	CV	cv	CV	CV	CV
Caucasian	cv	cv	cv	cv	cv
Caucasian Students with Disabilities	cv	cv	cv	cv	cv
Caucasian Students without Disabilities	cv	cv	cv	cv	CV
Caucasian English Learner	CV	cv	CV	CV	CV
Caucasian Non-English Learner	cv	cv	CV	cv	cv
Caucasian English Learner with Disabilities	cv	cv	cv	cv	cv
Caucasian English Learner without Disabilities	cv	cv	cv	cv	CV
Caucasian Non-English Learner with Disabilities	CV	cv	cv	CV	CV
Caucasian Non-English Learner without Disabilities	cv	cv	cv	cv	cv
Caucasian Female	cv	cv	cv	cv	cv
Caucasian Female with Disabilities	cv	cv	cv	cv	CV
Caucasian Female without Disabilities	CV	cv	cv	CV	CV
Caucasian Female English Learner	cv	cv	cv	cv	cv
Caucasian Female Non-English Learner	cv	cv	cv	cv	cv
Caucasian Female English Learner with Disabilities	CV	cv	cv	CV	CV
Caucasian Female Non-English Learner with Disabilities	CV	cv	CV	CV	CV
Caucasian Female Non-English Learner without Disabilities	cv	cv	cv	cv	cv
Caucasian Male	cv	cv	cv	cv	cv
Caucasian Male with Disabilities	CV	cv	cv	CV	CV
Caucasian Male without Disabilities	cv	cv	CV	CV	CV
Caucasian Male English Learner	cv	cv	cv	cv	CV
Caucasian Male Non-English Learner	cv	cv	CV	CV	cv
Caucasian Male English Learner with Disabilities	cv	cv	cv	cv	cv
Caucasian Male English Learner without Disabilities	cv	cv	cv	cv	cv
Caucasian Male Non-English Learner with Disabilities	cv	cv	CV	CV	cv
Caucasian Male Non-English Learner without Disabilities	cv	cv	cv	cv	cv



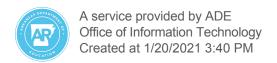
	2019-2020				
	% Tested	% In Need of Support	% Close	% Ready	% Exceeds
Grade 7 English Language Arts (ELA)					
All	CV	CV	CV	CV	CV
Students with Disabilities	cv	cv	cv	CV	CV
Students without Disabilities	cv	cv	CV	CV	CV
English Learner	cv	cv	cv	cv	CV
Non-English Learner	cv	cv	CV	CV	CV
English Learner Students with Disabilities	cv	cv	CV	cv	CV
English Learner Students without Disabilities	cv	cv	cv	cv	CV
Non-English Learner Students with Disabilities	cv	cv	cv	cv	CV
Non-English Learner Students without Disabilities	cv	CV	cv	CV	CV
Female	CV	CV	CV	CV	CV
Female Students with Disabilities	cv	cv	cv	cv	cv
Female Students without Disabilities	cv	cv	cv	cv	cv
Female English Learner	CV	cv	CV	CV	CV
Female Non-English Learner	CV	CV	CV	CV	CV
Female English Learner with Disabilities	cv	cv	cv	CV	CV
Female English Learner without Disabilities	cv	cv	cv	cv	CV
Female Non-English Learner with Disabilities	cv	cv	CV	cv	CV
Female Non-English Learner without Disabilities	cv	cv	cv	cv	CV
Male	cv	cv	CV	cv	CV
Male Students with Disabilities	cv	cv	cv	cv	CV
Male Students without Disabilities	cv	cv	CV	cv	CV
Male English Learner	cv	cv	cv	cv	CV
Male Non-English Learner	cv	cv	cv	cv	CV
Male English Learner with Disabilities	cv	cv	cv	cv	CV
Male English Learner without Disabilities	cv	cv	cv	cv	CV
Male Non-English Learner with Disabilities	cv	CV	CV	CV	CV
Male Non-English Learner without Disabilities	cv	cv	cv	cv	CV
African-American	cv	cv	cv	cv	CV
African-American Students with Disabilities	cv	cv	CV	CV	CV
African-American Students without Disabilities	cv	cv	cv	cv	CV
African-American Non-English Learner	cv	cv	cv	cv	CV
African-American Non-English Learner with Disabilities	cv	cv	cv	cv	CV
African-American Non-English Learner without Disabilities	cv	cv	CV	CV	CV
African-American Female	cv	cv	cv	cv	CV
African-American Female with Disabilities	cv	cv	cv	cv	CV
African-American Female without Disabilities	cv	cv	cv	cv	CV
African-American Female Non-English Learner	cv	cv	CV	CV	CV
African-American Female Non-English Learner with Disabilities	cv	cv	CV	CV	CV
African-American Female Non-English Learner without Disabilities	cv	cv	cv	cv	CV
African-American Male	cv	cv	cv	cv	CV
African-American Male with Disabilities	CV	CV	CV	CV	CV
African-American Male without Disabilities	cv	cv	CV	CV	CV
African-American Male Non-English Learner	cv	cv	cv	cv	CV
African-American Male Non-English Learner with Disabilities	cv	cv	cv	cv	CV
African-American Male Non-English Learner without Disabilities	cv	cv	CV	CV	CV
Hispanic	cv	CV	CV	CV	cv
Hispanic Students with Disabilities	cv	cv	CV	CV	cv
Hispanic Students without Disabilities	CV	CV	CV	CV	CV
Hispanic English Learner	CV	CV	CV	CV	CV
Hispanic Non-English Learner	cv	cv	CV	CV	cv
Hispanic English Learner with Disabilities	cv	cv	CV	CV	cv
Hispanic English Learner without Disabilities	CV	CV	CV	CV	cv
Hispanic Non-English Learner with Disabilities	CV	CV	CV	CV	CV
Hispanic Non-English Learner without Disabilities	cv	cv	CV	CV	cv
Hispanic Female	CV	CV	CV	cv	cv



Hispanic Female with Disabilities				2019-20	20	
Hispanic Female English Learner CV CV CV CV CV CV Hispanic Female English Learner CV CV CV CV CV CV Hispanic Female English Learner with Disabilities CV CV CV CV CV Hispanic Female English Learner with Disabilities CV CV CV CV CV Hispanic Female English Learner without Disabilities CV CV CV CV CV Hispanic Female Non-English Learner without Disabilities CV CV CV CV CV Hispanic Female Non-English Learner without Disabilities CV CV CV CV CV CV Hispanic Female Non-English Learner without Disabilities CV CV CV CV CV CV Hispanic Male Hispanic Male with Disabilities CV CV CV CV CV CV Hispanic Male with Disabilities CV CV CV CV CV CV Hispanic Male without Disabilities CV CV CV CV CV CV Hispanic Male English Learner CV CV CV CV CV CV Hispanic Male English Learner CV CV CV CV CV CV Hispanic Male English Learner CV CV CV CV CV CV CV Hispanic Male English Learner CV CV CV CV CV CV CV Hispanic Male English Learner CV CV CV CV CV CV CV Hispanic Male English Learner without Disabilities CV CV CV CV CV CV CV Hispanic Male Non-English Learner without Disabilities CV Hispanic Male English Learner without Disabilities CV C	Hispanic Female with Disabilities	CV	cv	cv	cv	CV
Hispanic Female Non-English Learner with Disabilities CV CV CV CV CV CV CV CV CV Hispanic Female English Learner without Disabilities CV C	Hispanic Female without Disabilities	cv	CV	cv	cv	CV
Hispanic Female English Learner with Disabilities CV CV CV CV CV CV CV Hispanic Female English Learner with Disabilities CV C	Hispanic Female English Learner	cv	cv	cv	cv	cv
Hispanic Female English Learner with Disabilities CY	Hispanic Female Non-English Learner	cv	cv	cv	cv	CV
Hispanic Female Non-English Learner without Disabilities CV CV CV CV CV CV CV Hispanic Female Non-English Learner without Disabilities CV C	Hispanic Female English Learner with Disabilities	cv	CV	cv	cv	CV
Hispanic Female Non-English Learner without Disabilities	Hispanic Female English Learner without Disabilities	cv	CV	cv	cv	CV
Hispanic Male CV	Hispanic Female Non-English Learner with Disabilities	cv	cv	cv	cv	cv
Hispanic Male with Disabilities CV CV CV CV CV Hispanic Male without Disabilities CV CV CV CV CV Hispanic Male without Disabilities CV CV CV CV CV Hispanic Male Ron-English Learner CV CV CV CV CV Hispanic Male Ron-English Learner with Disabilities CV CV CV CV CV Hispanic Male English Learner without Disabilities CV CV CV CV CV Hispanic Male English Learner without Disabilities CV CV CV CV CV Hispanic Male Non-English Learner without Disabilities CV CV CV CV CV CV Hispanic Male Non-English Learner without Disabilities CV CV CV CV CV CV Hispanic Male Non-English Learner without Disabilities CV Hispanic Male Non-English Learner without Disabilities CV CV CV CV CV CV CV CV Caucasian Students with Disabilities CV CV CV CV CV CV CV CV Caucasian Students without Disabilities CV CV CV CV CV CV CV CV Caucasian Students without Disabilities CV C	Hispanic Female Non-English Learner without Disabilities	cv	cv	cv	cv	cv
Hispanic Male without Disabilities	Hispanic Male	cv	cv	cv	cv	CV
Hispanic Male English Learner	Hispanic Male with Disabilities	cv	cv	cv	cv	cv
Hispanic Male Non-English Learner with Disabilities CV CV CV CV CV CV CV Hispanic Male English Learner with Disabilities CV C	Hispanic Male without Disabilities	cv	cv	cv	cv	cv
Hispanic Male English Learner without Disabilities CV CV CV CV CV CV Hispanic Male English Learner without Disabilities CV CV CV CV CV CV Hispanic Male English Learner without Disabilities CV CV CV CV CV CV Hispanic Male Non-English Learner without Disabilities CV CV CV CV CV CV Caucasian CV CV CV CV CV CV Caucasian Students with Disabilities CV CV CV CV CV CV CV Caucasian Students with Disabilities CV CV CV CV CV CV CV Caucasian Students without Disabilities CV CV CV CV CV CV CV Caucasian Students without Disabilities CV CV CV CV CV CV CV Caucasian English Learner CV CV CV CV CV CV CV Caucasian English Learner CV CV CV CV CV CV CV Caucasian English Learner CV CV CV CV CV CV CV CV Caucasian English Learner CV CV CV CV CV CV CV CV Caucasian English Learner with Disabilities CV CV CV CV CV CV CV CV Caucasian English Learner without Disabilities CV CV CV CV CV CV CV CV Caucasian Non-English Learner with Disabilities CV C	Hispanic Male English Learner	cv	cv	cv	cv	cv
Hispanic Male English Learner with Disabilities CV CV CV CV CV Hispanic Male Non-English Learner with Disabilities CV CV CV CV CV Hispanic Male Non-English Learner without Disabilities CV CV CV CV CV CV Cucucasian CV CV CV CV CV CV Cucucasian Students with Disabilities CV CV CV CV CV CV Caucasian Students with Disabilities CV CV CV CV CV CV Caucasian English Learner CV CV CV CV CV CV CV Caucasian English Learner CV CV CV CV CV CV CV Caucasian English Learner CV CV CV CV CV CV CV Caucasian English Learner CV CV CV CV CV CV CV Caucasian English Learner CV CV CV CV CV CV CV Caucasian English Learner with Disabilities CV CV CV CV CV CV CV Caucasian English Learner without Disabilities CV CV CV CV CV CV CV CV Caucasian English Learner without Disabilities CV CV CV CV CV CV CV CV CV Caucasian English Learner without Disabilities CV C	Hispanic Male Non-English Learner	cv	CV	cv	cv	CV
Hispanic Male Non-English Learner with Disabilities CV C	Hispanic Male English Learner with Disabilities	cv	cv	cv	cv	cv
Hispanic Male Non-English Learner without Disabilities CV CU Caucasian CV C	Hispanic Male English Learner without Disabilities	cv	cv	cv	cv	cv
Caucasian Students with Disabilities CV CU Cucasian Students without Disabilities CV CU CU Cucasian English Learner CV	Hispanic Male Non-English Learner with Disabilities	cv	cv	cv	cv	CV
Caucasian Students with Disabilities CV	Hispanic Male Non-English Learner without Disabilities	cv	CV	cv	cv	CV
Caucasian Students without Disabilities CV C	Caucasian	cv	cv	cv	cv	cv
Caucasian English Learner CV CV CV CV CV Caucasian Non-English Learner with Disabilities CV	Caucasian Students with Disabilities	cv	cv	cv	cv	cv
Caucasian Non-English Learner with Disabilities CV CU Caucasian English Learner with Disabilities CV	Caucasian Students without Disabilities	cv	cv	cv	cv	CV
Caucasian English Learner with Disabilities CV C	Caucasian English Learner	cv	CV	cv	cv	CV
Caucasian English Learner without Disabilities CV CV CV CV CV CV Caucasian Non-English Learner with Disabilities CV CV CV CV CV CV Caucasian Non-English Learner without Disabilities CV CV CV CV CV CV Caucasian Female CV CV CV CV CV CV Caucasian Female with Disabilities CV CV CV CV CV CV Caucasian Female with Disabilities CV CV CV CV CV CV Caucasian Female without Disabilities CV CV CV CV CV CV CV Caucasian Female English Learner CV CV CV CV CV CV CV Caucasian Female English Learner CV CV CV CV CV CV CV Caucasian Female English Learner CV CV CV CV CV CV Caucasian Female Bon-English Learner CV CV CV CV CV CV Caucasian Female Bon-English Learner with Disabilities CV CV CV CV CV CV Caucasian Female Non-English Learner with Disabilities CV CV CV CV CV CV Caucasian Female Non-English Learner without Disabilities CV CV CV CV CV CV Caucasian Male With Disabilities CV CV CV CV CV CV Caucasian Male with Disabilities CV CV CV CV CV CV Caucasian Male without Disabilities CV CV CV CV CV CV Caucasian Male English Learner CV CV CV CV CV CV Caucasian Male English Learner CV CV CV CV CV CV Caucasian Male English Learner CV CV CV CV CV CV Caucasian Male English Learner CV CV CV CV CV CV Caucasian Male English Learner CV CV CV CV CV CV Caucasian Male English Learner without Disabilities CV CV CV CV CV CV Caucasian Male English Learner without Disabilities CV CV CV CV CV CV Caucasian Male English Learner without Disabilities CV CV CV CV CV CV Caucasian Male English Learner without Disabilities CV CV CV CV CV CV Caucasian Male English Learner without Disabilities CV CV CV CV CV CV Caucasian Male English Learner without Disabilities CV CV CV CV CV CV Caucasian Male Non-English Learner with Disabilities CV CV CV CV CV CV Caucasian Male Non-English Learner with Disabilities CV CV CV CV CV CV CV Caucasian Male Non-English Learner with Disabilities CV CV CV CV CV CV CV Caucasian Male Non-English Learner with Disabilities CV CV CV CV CV CV CV	Caucasian Non-English Learner	cv	cv	cv	cv	cv
Caucasian Non-English Learner with Disabilities CV	Caucasian English Learner with Disabilities	cv	cv	cv	cv	cv
Caucasian Non-English Learner without Disabilities CV CV <td>Caucasian English Learner without Disabilities</td> <td>cv</td> <td>cv</td> <td>cv</td> <td>cv</td> <td>cv</td>	Caucasian English Learner without Disabilities	cv	cv	cv	cv	cv
Caucasian Female CV CV CV CV CV Caucasian Female with Disabilities CV CV CV CV CV Caucasian Female without Disabilities CV CV CV CV CV Caucasian Female English Learner CV CV CV CV CV Caucasian Female English Learner with Disabilities CV CV CV CV CV Caucasian Female Non-English Learner with Disabilities CV CV CV CV CV Caucasian Female Non-English Learner without Disabilities CV CV CV CV CV Caucasian Female Non-English Learner without Disabilities CV CV CV CV CV CV Caucasian Male CV CV CV CV CV CV CV CV Caucasian Male without Disabilities CV	Caucasian Non-English Learner with Disabilities	cv	CV	cv	cv	CV
Caucasian Female with Disabilities CV C	Caucasian Non-English Learner without Disabilities	cv	cv	cv	cv	cv
Caucasian Female without Disabilities CV CV CV CV CV Caucasian Female English Learner CV CV CV CV CV CV Caucasian Female Non-English Learner with Disabilities CV CV CV CV CV Caucasian Female Ron-English Learner with Disabilities CV CV CV CV CV Caucasian Female Non-English Learner without Disabilities CV CV CV CV CV Caucasian Male CV CV CV CV CV CV Caucasian Male with Disabilities CV CV CV CV CV Caucasian Male without Disabilities CV CV CV CV CV Caucasian Male English Learner CV CV CV CV CV Caucasian Male English Learner with Disabilities CV CV CV CV CV Caucasian Male English Learner without Disabilities CV CV CV CV CV Caucasian Male English Learner without Disabilities CV CV CV CV CV	Caucasian Female	cv	cv	cv	cv	cv
Caucasian Female English Learner CV	Caucasian Female with Disabilities	cv	cv	cv	cv	CV
Caucasian Female Non-English Learner with Disabilities CV C	Caucasian Female without Disabilities	cv	CV	cv	cv	CV
Caucasian Female English Learner with Disabilities CV C	Caucasian Female English Learner	cv	cv	cv	cv	cv
Caucasian Female Non-English Learner with Disabilities CV CV CV CV CV Caucasian Female Non-English Learner without Disabilities CV CV CV CV CV Caucasian Male CV CV CV CV CV Caucasian Male with Disabilities CV CV CV CV CV CV Caucasian Male with Disabilities CV CV CV CV CV CV Caucasian Male without Disabilities CV CV CV CV CV CV Caucasian Male English Learner CV CV CV CV CV CV Caucasian Male English Learner CV CV CV CV CV CV Caucasian Male English Learner CV CV CV CV CV CV Caucasian Male English Learner with Disabilities CV CV CV CV CV CV Caucasian Male English Learner without Disabilities CV CV CV CV CV CV Caucasian Male English Learner without Disabilities CV CV CV CV CV CV Caucasian Male Non-English Learner with Disabilities CV CV CV CV CV CV Caucasian Male Non-English Learner with Disabilities CV CV CV CV CV CV	Caucasian Female Non-English Learner	cv	cv	cv	cv	cv
Caucasian Female Non-English Learner without Disabilities CV	Caucasian Female English Learner with Disabilities	cv	cv	cv	cv	cv
Caucasian Male CV	Caucasian Female Non-English Learner with Disabilities	cv	cv	cv	cv	CV
Caucasian Male with Disabilities CV CV CV CV Caucasian Male without Disabilities CV CV CV CV Caucasian Male English Learner CV CV CV CV CV Caucasian Male Non-English Learner CV CV CV CV CV Caucasian Male English Learner with Disabilities CV CV CV CV CV Caucasian Male English Learner without Disabilities CV CV CV CV CV Caucasian Male Non-English Learner with Disabilities CV CV CV CV CV	Caucasian Female Non-English Learner without Disabilities	cv	cv	cv	cv	cv
Caucasian Male without Disabilities CV CV CV CV Caucasian Male English Learner CV CV CV CV CV Caucasian Male Non-English Learner CV CV CV CV CV Caucasian Male English Learner with Disabilities CV CV CV CV CV Caucasian Male English Learner without Disabilities CV CV CV CV CV Caucasian Male Non-English Learner with Disabilities CV CV CV CV CV	Caucasian Male	cv	cv	cv	cv	cv
Caucasian Male English Learner CV CV CV CV Caucasian Male Non-English Learner CV CV CV CV CV Caucasian Male English Learner with Disabilities CV CV CV CV CV Caucasian Male English Learner without Disabilities CV CV CV CV CV Caucasian Male Non-English Learner with Disabilities CV CV CV CV CV	Caucasian Male with Disabilities	cv	cv	cv	cv	cv
Caucasian Male Non-English Learner CV CV CV CV CV Caucasian Male English Learner with Disabilities CV CV CV CV CV Caucasian Male English Learner without Disabilities CV CV CV CV CV Caucasian Male Non-English Learner with Disabilities CV CV CV CV CV	Caucasian Male without Disabilities	CV	CV	CV	CV	CV
Caucasian Male English Learner with Disabilities CV CV CV CV Caucasian Male English Learner without Disabilities CV CV CV CV CV Caucasian Male Non-English Learner with Disabilities CV CV CV CV CV	Caucasian Male English Learner	CV	cv	cv	cv	CV
Caucasian Male English Learner without Disabilities CV CV CV CV CV CV CV CU Cucasian Male Non-English Learner with Disabilities CV CV CV CV CV CV	Caucasian Male Non-English Learner	CV	cv	cv	cv	CV
Caucasian Male Non-English Learner with Disabilities CV CV CV CV CV	Caucasian Male English Learner with Disabilities	CV	cv	cv	CV	CV
•	Caucasian Male English Learner without Disabilities	CV	cv	cv	cv	CV
Caucasian Male Non-English Learner without Disabilities CV CV CV CV CV	Caucasian Male Non-English Learner with Disabilities	CV	cv	cv	cv	CV
•	Caucasian Male Non-English Learner without Disabilities	CV	cv	cv	cv	cv



	2019-2020					
	% Tested	% In Need of Support	% Close	% Ready	% Exceeds	
Grade 7 Mathematics						
All	cv	cv	CV	CV	CV	
Students with Disabilities	cv	CV	CV	CV	CV	
Students without Disabilities	cv	cv	cv	cv	CV	
English Learner	cv	cv	cv	cv	cv	
Non-English Learner	cv	cv	cv	CV	CV	
English Learner Students with Disabilities	CV	cv	CV	CV	cv	
English Learner Students without Disabilities	cv	cv	CV	CV	CV	
Non-English Learner Students with Disabilities	CV	CV	CV	CV	cv	
Non-English Learner Students without Disabilities	CV	CV	CV	CV	cv	
Female	CV	cv	CV	cv	cv	
Female Students with Disabilities	CV	CV	CV	CV	cv	
Female Students without Disabilities	CV	CV	CV	CV	cv	
Female English Learner	CV	CV	CV	CV	CV	
Female Non-English Learner	CV	CV	CV	CV	cv	
Female English Learner with Disabilities	CV	CV	CV	CV	CV	
Female English Learner without Disabilities	CV	CV	CV	CV	CV	
Female Non-English Learner with Disabilities Female Non-English Learner without Disabilities	CV	CV	CV	CV	CV	
Male	CV	CV	CV	CV	CV	
Male Students with Disabilities	CV	CV	CV	CV	CV	
Male Students with Disabilities Male Students without Disabilities	CV	CV	CV	CV	CV	
Male English Learner	CV	CV	CV	CV	CV	
Male Non-English Learner	CV	CV	CV	CV	CV	
Male English Learner with Disabilities	cv	CV	CV	CV	cv	
Male English Learner without Disabilities	cv	cv	cv	cv	cv	
Male Non-English Learner with Disabilities	cv	cv	cv	cv	cv	
Male Non-English Learner without Disabilities	cv	cv	cv	cv	CV	
African-American	cv	cv	cv	cv	CV	
African-American Students with Disabilities	CV	CV	CV	CV	CV	
African-American Students without Disabilities	cv	cv	CV	CV	CV	
African-American Non-English Learner	cv	cv	cv	cv	CV	
African-American Non-English Learner with Disabilities	cv	cv	cv	cv	CV	
African-American Non-English Learner without Disabilities	cv	cv	cv	cv	CV	
African-American Female	cv	cv	cv	CV	CV	
African-American Female with Disabilities	cv	cv	cv	cv	CV	
African-American Female without Disabilities	cv	cv	CV	cv	CV	
African-American Female Non-English Learner	cv	cv	CV	cv	CV	
African-American Female Non-English Learner with Disabilities	cv	cv	CV	cv	CV	
African-American Female Non-English Learner without Disabilities	cv	cv	cv	cv	CV	
African-American Male	cv	cv	cv	cv	CV	
African-American Male with Disabilities	cv	cv	cv	CV	CV	
African-American Male without Disabilities	cv	cv	CV	cv	CV	
African-American Male Non-English Learner	cv	cv	CV	cv	CV	
African-American Male Non-English Learner with Disabilities	cv	cv	CV	cv	CV	
African-American Male Non-English Learner without Disabilities	cv	cv	CV	cv	CV	
Hispanic	cv	cv	cv	cv	CV	
Hispanic Students with Disabilities	cv	cv	cv	cv	cv	
Hispanic Students without Disabilities	cv	cv	CV	CV	cv	
Hispanic English Learner	cv	cv	CV	CV	CV	
Hispanic Non-English Learner	cv	cv	cv	cv	cv	
Hispanic English Learner with Disabilities	cv	cv	cv	cv	cv	
Hispanic English Learner without Disabilities	cv	cv	CV	cv	cv	
Hispanic Non-English Learner with Disabilities	cv	cv	CV	CV	CV	
Hispanic Non-English Learner without Disabilities	CV	cv	CV	CV	cv	
Hispanic Female	cv	cv	cv	cv	cv	



			2019-2020		
Hispanic Female with Disabilities	cv	cv	cv	cv	CV
Hispanic Female without Disabilities	CV	CV	cv	cv	CV
Hispanic Female English Learner	cv	cv	cv	cv	CV
Hispanic Female Non-English Learner	cv	cv	cv	cv	CV
Hispanic Female English Learner with Disabilities	CV	CV	cv	cv	CV
Hispanic Female English Learner without Disabilities	CV	cv	cv	CV	CV
Hispanic Female Non-English Learner with Disabilities	cv	cv	cv	cv	cv
Hispanic Female Non-English Learner without Disabilities	cv	cv	cv	cv	cv
Hispanic Male	CV	cv	CV	CV	CV
Hispanic Male with Disabilities	cv	cv	cv	CV	CV
Hispanic Male without Disabilities	cv	cv	cv	cv	cv
Hispanic Male English Learner	cv	cv	cv	cv	cv
Hispanic Male Non-English Learner	CV	cv	CV	CV	CV
Hispanic Male English Learner with Disabilities	cv	cv	cv	cv	CV
Hispanic Male English Learner without Disabilities	cv	cv	cv	cv	cv
Hispanic Male Non-English Learner with Disabilities	cv	cv	cv	CV	cv
Hispanic Male Non-English Learner without Disabilities	CV	cv	CV	CV	CV
Caucasian	cv	cv	cv	cv	CV
Caucasian Students with Disabilities	cv	cv	cv	cv	cv
Caucasian Students without Disabilities	cv	cv	cv	cv	cv
Caucasian English Learner	CV	CV	cv	cv	CV
Caucasian Non-English Learner	cv	cv	cv	CV	CV
Caucasian English Learner with Disabilities	cv	cv	cv	cv	CV
Caucasian English Learner without Disabilities	CV	CV	CV	cv	CV
Caucasian Non-English Learner with Disabilities	CV	CV	cv	cv	CV
Caucasian Non-English Learner without Disabilities	cv	cv	cv	cv	CV
Caucasian Female	cv	cv	cv	cv	CV
Caucasian Female with Disabilities	cv	cv	cv	cv	CV
Caucasian Female without Disabilities	CV	cv	CV	CV	CV
Caucasian Female English Learner	cv	cv	cv	cv	cv
Caucasian Female Non-English Learner	cv	cv	cv	cv	CV
Caucasian Female English Learner with Disabilities	cv	cv	cv	cv	CV
Caucasian Female Non-English Learner with Disabilities	CV	cv	CV	cv	CV
Caucasian Female Non-English Learner without Disabilities	cv	cv	cv	cv	CV
Caucasian Male	cv	cv	cv	cv	CV
Caucasian Male with Disabilities	CV	cv	cv	cv	CV
Caucasian Male without Disabilities	CV	cv	cv	CV	CV
Caucasian Male English Learner	CV	cv	cv	cv	CV
Caucasian Male Non-English Learner	CV	CV	cv	CV	CV
Caucasian Male English Learner with Disabilities	CV	CV	CV	CV	CV
Caucasian Male English Learner without Disabilities	CV	cv	CV	CV	CV
Caucasian Male Non-English Learner with Disabilities	CV	cv	CV	CV	CV
Caucasian Male Non-English Learner without Disabilities	cv	cv	cv	cv	CV



	% Tested	% In Need of Support	% Close	% Ready	% Exceeds
Grade 7 Science					
All	CV	CV	cv	CV	cv
Students with Disabilities	CV	CV	cv	CV	CV
Students without Disabilities	cv	cv	cv	CV	cv
English Learner	cv	cv	cv	CV	cv
Non-English Learner	cv	cv	cv	cv	cv
English Learner Students with Disabilities	cv	cv	cv	cv	cv
English Learner Students without Disabilities	cv	cv	cv	cv	cv
Non-English Learner Students with Disabilities	cv	cv	cv	cv	cv
Non-English Learner Students without Disabilities	cv	CV	cv	cv	cv
Female	CV	CV	cv	cv	cv
Female Students with Disabilities	cv	cv	cv	cv	cv
Female Students without Disabilities	cv	cv	cv	cv	cv
Female English Learner	cv	cv	cv	cv	cv
Female Non-English Learner	CV	cv	cv	CV	CV
Female English Learner with Disabilities	cv	cv	cv	cv	cv
Female English Learner without Disabilities	cv	cv	cv	cv	cv
Female Non-English Learner with Disabilities	CV	CV	cv	CV	cv
Female Non-English Learner without Disabilities	cv	cv	cv	cv	cv
Male	cv	cv	cv	cv	cv
Male Students with Disabilities	cv	cv	cv	cv	cv
Male Students without Disabilities	CV	CV	cv	CV	cv
Male English Learner	cv	cv	cv	cv	cv
Male Non-English Learner	cv	cv	cv	cv	cv
Male English Learner with Disabilities	cv	CV	cv	cv	cv
Male English Learner without Disabilities	CV	CV	cv	cv	cv
Male Non-English Learner with Disabilities	cv	cv	cv	cv	cv
Male Non-English Learner without Disabilities	cv	cv	cv	cv	cv
African-American	cv	cv	cv	cv	cv
African-American Students with Disabilities	cv	cv	CV	cv	cv
African-American Students without Disabilities	cv	cv	cv	CV	cv
African-American Non-English Learner	cv	cv	cv	cv	cv
African-American Non-English Learner with Disabilities	cv	cv	cv	cv	cv
African-American Non-English Learner without Disabilities	cv	CV	cv	cv	cv
African-American Female	cv	cv	cv	CV	cv
African-American Female with Disabilities	cv	cv	cv	cv	cv
African-American Female without Disabilities	cv	cv	cv	cv	cv
African-American Female Non-English Learner	CV	CV	cv	cv	cv
African-American Female Non-English Learner with Disabilities	CV	cv	cv	cv	CV
African-American Female Non-English Learner without Disabilities	cv	cv	cv	cv	cv
African-American Male	cv	cv	cv	cv	cv
African-American Male with Disabilities	CV	CV	CV	cv	CV
African-American Male without Disabilities	CV	cv	CV	CV	CV
African-American Male Non-English Learner	cv	cv	cv	cv	cv
African-American Male Non-English Learner with Disabilities	cv	cv	cv	cv	cv
African-American Male Non-English Learner without Disabilities	CV	cv	CV	CV	CV
Hispanic	cv	cv	cv	cv	CV
Hispanic Students with Disabilities	CV	CV	CV	CV	CV
Hispanic Students without Disabilities	CV	cv	CV	CV	CV
Hispanic English Learner	CV	cv	CV	CV	CV
Hispanic Non-English Learner	cv	cv	cv	cv	CV
Hispanic English Learner with Disabilities	cv	cv	cv	cv	CV
Hispanic English Learner without Disabilities	cv	cv	cv	cv	cv
Hispanic Non-English Learner with Disabilities	CV	CV	cv	cv	cv
Hispanic Non-English Learner without Disabilities	cv	cv	cv	cv	cv
Hispanic Female	cv	cv	cv	CV	cv

			2019-20	20	
Hispanic Female with Disabilities	cv	cv	CV	cv	CV
Hispanic Female without Disabilities	cv	cv	cv	CV	CV
Hispanic Female English Learner	cv	cv	cv	cv	CV
Hispanic Female Non-English Learner	cv	cv	cv	CV	CV
Hispanic Female English Learner with Disabilities	cv	cv	cv	CV	CV
Hispanic Female English Learner without Disabilities	cv	cv	cv	CV	CV
Hispanic Female Non-English Learner with Disabilities	cv	cv	cv	CV	CV
Hispanic Female Non-English Learner without Disabilities	cv	cv	cv	cv	CV
Hispanic Male	cv	cv	cv	cv	CV
Hispanic Male with Disabilities	cv	cv	cv	cv	cv
Hispanic Male without Disabilities	cv	cv	cv	cv	CV
Hispanic Male English Learner	cv	cv	cv	cv	cv
Hispanic Male Non-English Learner	cv	cv	cv	cv	cv
Hispanic Male English Learner with Disabilities	cv	cv	cv	cv	cv
Hispanic Male English Learner without Disabilities	cv	cv	cv	cv	cv
Hispanic Male Non-English Learner with Disabilities	cv	cv	cv	cv	cv
Hispanic Male Non-English Learner without Disabilities	cv	cv	cv	cv	cv
Caucasian	cv	cv	cv	cv	cv
Caucasian Students with Disabilities	cv	cv	cv	cv	cv
Caucasian Students without Disabilities	cv	cv	cv	cv	cv
Caucasian English Learner	cv	CV	cv	CV	CV
Caucasian Non-English Learner	cv	cv	cv	cv	CV
Caucasian English Learner with Disabilities	cv	cv	cv	cv	CV
Caucasian English Learner without Disabilities	cv	cv	cv	cv	CV
Caucasian Non-English Learner with Disabilities	cv	cv	cv	CV	CV
Caucasian Non-English Learner without Disabilities	cv	cv	cv	cv	CV
Caucasian Female	cv	cv	CV	CV	CV
Caucasian Female with Disabilities	cv	cv	cv	cv	CV
Caucasian Female without Disabilities	cv	cv	cv	CV	CV
Caucasian Female English Learner	cv	cv	cv	cv	CV
Caucasian Female Non-English Learner	cv	cv	CV	CV	CV
Caucasian Female English Learner with Disabilities	cv	cv	CV	cv	CV
Caucasian Female Non-English Learner with Disabilities	cv	cv	cv	cv	CV
Caucasian Female Non-English Learner without Disabilities	cv	cv	cv	cv	cv
Caucasian Male	cv	cv	cv	cv	cv
Caucasian Male with Disabilities	cv	cv	cv	cv	CV
Caucasian Male without Disabilities	CV	cv	cv	cv	CV
Caucasian Male English Learner	cv	cv	cv	cv	cv
Caucasian Male Non-English Learner	cv	cv	cv	cv	cv
Caucasian Male English Learner with Disabilities	CV	cv	cv	cv	CV
Caucasian Male English Learner without Disabilities	cv	cv	cv	cv	CV
Caucasian Male Non-English Learner with Disabilities	cv	cv	cv	cv	cv
Caucasian Male Non-English Learner without Disabilities	cv	cv	cv	cv	cv



	2019-2020				
	% Tested	% In Need of Support	% Close	% Ready	% Exceeds
Grade 8 English Language Arts (ELA)					
All	cv	cv	cv	cv	cv
Students with Disabilities	cv	cv	CV	CV	CV
Students without Disabilities	cv	cv	cv	cv	CV
English Learner	cv	cv	cv	cv	CV
Non-English Learner	cv	cv	cv	cv	CV
English Learner Students with Disabilities	CV	cv	cv	CV	CV
English Learner Students without Disabilities	cv	cv	cv	cv	CV
Non-English Learner Students with Disabilities	cv	cv	cv	cv	cv
Non-English Learner Students without Disabilities	cv	cv	cv	cv	cv
Female	CV	CV	CV	CV	CV
Female Students with Disabilities	CV	CV	CV	CV	CV
Female Students without Disabilities	CV	CV	CV	CV	CV
Female English Learner	CV	CV	CV	CV	cv
Female Non-English Learner	CV	CV	CV	CV	CV
Female English Learner with Disabilities	CV	CV	CV	CV	cv
Female English Learner without Disabilities	CV	CV	CV	CV	CV
Female Non-English Learner with Disabilities	CV	CV	CV	CV	cv
Female Non-English Learner without Disabilities	CV	CV	CV	CV	CV
Male	CV	CV	CV	CV	cv
Male Students with Disabilities	CV	CV	CV	CV	cv
Male Students without Disabilities	CV	CV	CV	CV	cv
Male English Learner	CV	CV	CV	CV	CV
Male Non-English Learner	CV	CV	CV	CV	CV
Male English Learner with Disabilities	CV	CV	CV	CV	CV
Male English Learner without Disabilities	CV	CV	CV	CV	CV
Male Non-English Learner with Disabilities	CV	CV	CV	CV	cv
Male Non-English Learner without Disabilities	CV	CV	CV	CV	CV
African-American	CV	CV	CV	CV	CV
African-American Students with Disabilities African-American Students without Disabilities	CV	CV	CV	CV	CV
African-American Non-English Learner	CV	CV	CV	CV	CV
			CV		
African-American Non-English Learner with Disabilities	CV	CV	CV	CV	CV
African-American Non-English Learner without Disabilities African-American Female	CV	CV	CV	CV	CV
African-American Female with Disabilities		CV	CV	CV	CV
	cv	CV	CV	CV	CV
African-American Female without Disabilities African-American Female Non-English Learner	CV	CV	CV	CV	CV
African-American Female Non-English Learner with Disabilities	CV	CV	CV	CV	CV
African-American Female Non-English Learner with Disabilities African-American Female Non-English Learner without Disabilities	CV	CV	CV	CV	CV
African-American Male	CV	CV	CV	CV	CV
African-American Male with Disabilities	CV	CV	CV	CV	CV
African-American Male without Disabilities	cv	cv	CV	CV	CV
African-American Male Non-English Learner	CV	CV	CV	CV	CV
African-American Male Non-English Learner with Disabilities	CV	CV	CV	CV	CV
African-American Male Non-English Learner without Disabilities	CV	CV	CV	CV	CV
Hispanic	CV	cv	cv	CV	cv
Hispanic Students with Disabilities	CV	CV	CV	CV	CV
Hispanic Students with Disabilities Hispanic Students without Disabilities	CV	CV	CV	CV	CV
Hispanic English Learner	CV	cv	CV	CV	cv
Hispanic Non-English Learner	CV	CV	CV	CV	CV
Hispanic English Learner with Disabilities	CV	CV	CV	CV	CV
Hispanic English Learner without Disabilities	CV	CV	CV	CV	CV
Hispanic Non-English Learner with Disabilities	CV	CV	CV	CV	CV
Hispanic Non-English Learner without Disabilities	cv	CV	CV	CV	CV
Hispanic Female	cv	cv	cv	cv	cv
•	- •		- •	- •	- •



The state of the s			2019-2020		
Hispanic Female with Disabilities C	.v (cv	cv	cv	CV
Hispanic Female without Disabilities C	:V (cv	cv	cv	cv
Hispanic Female English Learner C	:V (cv	cv	cv	cv
Hispanic Female Non-English Learner C	·V (cv	cv	cv	cv
Hispanic Female English Learner with Disabilities C	:V (cv	cv	cv	cv
Hispanic Female English Learner without Disabilities C	:V (cv	cv	cv	cv
Hispanic Female Non-English Learner with Disabilities	· V	cv	cv	cv	cv
Hispanic Female Non-English Learner without Disabilities C	· V	cv	cv	cv	cv
Hispanic Male C	V (CV	cv	cv	CV
Hispanic Male with Disabilities C	V (CV.	cv	cv	cv
Hispanic Male without Disabilities C	· V	cv	cv	cv	cv
Hispanic Male English Learner C	· V	cv	cv	cv	cv
Hispanic Male Non-English Learner C	V (CV	cv	cv	CV
Hispanic Male English Learner with Disabilities C	. V (cv	cv	cv	cv
Hispanic Male English Learner without Disabilities C	· V	cv	cv	cv	cv
Hispanic Male Non-English Learner with Disabilities C	· V	CV	cv	cv	cv
Hispanic Male Non-English Learner without Disabilities C	V (CV	cv	cv	CV
Caucasian	·V (cv	cv	cv	cv
Caucasian Students with Disabilities C	· V	cv	cv	cv	cv
Caucasian Students without Disabilities C	· V	CV	cv	cv	cv
Caucasian English Learner C	V (CV	cv	cv	CV
Caucasian Non-English Learner C	· V	cv	cv	cv	cv
Caucasian English Learner with Disabilities	· V	cv	cv	cv	cv
Caucasian English Learner without Disabilities C	.V (CV	cv	cv	CV
Caucasian Non-English Learner with Disabilities	· V	CV	cv	cv	CV
Caucasian Non-English Learner without Disabilities	:V (cv	cv	cv	cv
Caucasian Female C	:V (cv	cv	cv	cv
Caucasian Female with Disabilities C	:V (cv	cv	cv	cv
Caucasian Female without Disabilities	·V (CV	cv	cv	CV
Caucasian Female English Learner C	:V (cv	cv	cv	cv
Caucasian Female Non-English Learner	:V (cv	cv	cv	cv
Caucasian Female English Learner with Disabilities	:V (CV	cv	cv	cv
Caucasian Female Non-English Learner with Disabilities	:V (CV	cv	cv	CV
Caucasian Female Non-English Learner without Disabilities	: V (cv	cv	cv	CV
Caucasian Male C'	: V (cv	cv	cv	CV
Caucasian Male with Disabilities C	:V (CV	cv	cv	cv
Caucasian Male without Disabilities	· V	:v	cv	cv	CV
Caucasian Male English Learner C	: V (cv	cv	cv	CV
Caucasian Male Non-English Learner	· V	cv	cv	cv	CV
Caucasian Male English Learner with Disabilities	: V (CV	cv	cv	CV
Caucasian Male English Learner without Disabilities	: V (CV	CV	cv	CV
Caucasian Male Non-English Learner with Disabilities	· V	cv	cv		CV
Caucasian Male Non-English Learner without Disabilities C	.V (CV	cv	cv	cv



	2019-2020				
	% Tested	% In Need of Support	% Close	% Ready	% Exceeds
Grade 8 Mathematics					
All	cv	cv	cv	cv	CV
Students with Disabilities	CV	cv	cv	cv	CV
Students without Disabilities	cv	cv	cv	cv	CV
English Learner	cv	cv	cv	cv	CV
Non-English Learner	cv	cv	cv	cv	CV
English Learner Students with Disabilities	cv	cv	cv	cv	CV
English Learner Students without Disabilities	cv	cv	cv	cv	CV
Non-English Learner Students with Disabilities	cv	cv	cv	cv	CV
Non-English Learner Students without Disabilities	cv	cv	cv	cv	CV
Female	cv	cv	cv	cv	CV
Female Students with Disabilities	CV	cv	CV	CV	CV
Female Students without Disabilities	cv	cv	cv	cv	CV
Female English Learner	cv	cv	cv	cv	CV
Female Non-English Learner	CV	cv	cv	CV	CV
Female English Learner with Disabilities	CV	cv	CV	cv	CV
Female English Learner without Disabilities	cv	cv	cv	cv	cv
Female Non-English Learner with Disabilities	CV	cv	cv	cv	CV
Female Non-English Learner without Disabilities	cv	cv	cv	cv	CV
Male	cv	cv	cv	cv	cv
Male Students with Disabilities	cv	cv	cv	cv	CV
Male Students without Disabilities	CV	cv	cv	cv	CV
Male English Learner	cv	cv	cv	cv	CV
Male Non-English Learner	cv	cv	cv	cv	cv
Male English Learner with Disabilities	cv	cv	cv	cv	cv
Male English Learner without Disabilities	CV	cv	cv	cv	CV
Male Non-English Learner with Disabilities	CV	cv	cv	cv	CV
Male Non-English Learner without Disabilities	CV	CV	CV	CV	CV
African-American	CV	cv	CV	CV	CV
African-American Students with Disabilities	CV	CV	CV	CV	CV
African-American Students without Disabilities	cv	CV	CV	CV	CV
African-American Non-English Learner	cv	CV	CV	CV	CV
African-American Non-English Learner with Disabilities	cv	CV	CV	CV	CV
African-American Non-English Learner without Disabilities	cv	CV	CV	CV	CV
African-American Female	cv	cv	CV	CV	CV
African-American Female with Disabilities	cv	CV	CV	CV	CV
African-American Female without Disabilities	CV	CV	CV	CV	CV
African-American Female Non-English Learner	cv	CV	CV	CV	CV
African-American Female Non-English Learner with Disabilities	CV	CV	CV	CV	CV
African-American Female Non-English Learner without Disabilities	CV CV	CV	CV CV	CV	CV
African-American Male African-American Male with Disabilities	CV	CV	CV	CV	CV
African-American Male without Disabilities	cv	cv	cv	CV	CV
African-American Male Non-English Learner					
African-American Male Non-English Learner with Disabilities African-American Male Non-English Learner without Disabilities	cv	cv	cv	CV	CV
	CV	CV	CV	CV	CV
Hispanic Hispanic Students with Disabilities	CV	CV	CV	CV	CV
Hispanic Students with Disabilities Hispanic Students without Disabilities	CV	CV	CV	CV	CV
Hispanic Students without Disabilities Hispanic English Learner	CV	CV	CV	CV	CV
Hispanic English Learner Hispanic Non-English Learner	CV	CV	CV	CV	CV
Hispanic Roalish Learner with Disabilities	CV	CV	CV	CV	CV
Hispanic English Learner with Disabilities Hispanic English Learner without Disabilities	CV	CV	CV	CV	CV
Hispanic Non-English Learner with Disabilities	CV	CV	CV	CV	CV
Hispanic Non-English Learner without Disabilities	CV	CV	CV	CV	CV
Hispanic Female	CV	CV	CV	CV	CV
· insperie · critate	- •	- •	- 1		



			2019-20		
Hispanic Female with Disabilities	cv	cv	cv	cv	CV
Hispanic Female without Disabilities	cv	cv	cv	cv	CV
Hispanic Female English Learner	cv	cv	cv	cv	CV
Hispanic Female Non-English Learner	cv	cv	cv	cv	CV
Hispanic Female English Learner with Disabilities	cv	cv	cv	cv	CV
Hispanic Female English Learner without Disabilities	cv	cv	cv	cv	cv
Hispanic Female Non-English Learner with Disabilities	cv	cv	cv	cv	cv
Hispanic Female Non-English Learner without Disabilities	cv	cv	cv	cv	CV
Hispanic Male	cv	cv	cv	cv	CV
Hispanic Male with Disabilities	cv	cv	cv	cv	CV
Hispanic Male without Disabilities	cv	cv	cv	cv	cv
Hispanic Male English Learner	cv	cv	cv	cv	cv
Hispanic Male Non-English Learner	cv	cv	cv	cv	CV
Hispanic Male English Learner with Disabilities	cv	cv	cv	cv	CV
Hispanic Male English Learner without Disabilities	cv	cv	cv	cv	cv
Hispanic Male Non-English Learner with Disabilities	cv	cv	CV	CV	CV
Hispanic Male Non-English Learner without Disabilities	CV	cv	CV	CV	CV
Caucasian	cv	cv	cv	cv	CV
Caucasian Students with Disabilities	cv	cv	cv	cv	cv
Caucasian Students without Disabilities	cv	cv	cv	cv	CV
Caucasian English Learner	CV	cv	CV	CV	CV
Caucasian Non-English Learner	cv	cv	cv	cv	CV
Caucasian English Learner with Disabilities	cv	cv	cv	cv	cv
Caucasian English Learner without Disabilities	CV	cv	CV	CV	CV
Caucasian Non-English Learner with Disabilities	cv	cv	CV	CV	CV
Caucasian Non-English Learner without Disabilities	cv	cv	cv	cv	CV
Caucasian Female	CV	cv	CV	CV	CV
Caucasian Female with Disabilities	CV	cv	CV	CV	CV
Caucasian Female without Disabilities	cv	CV	CV	CV	CV
Caucasian Female English Learner	CV	cv	CV	CV	CV
Caucasian Female Non-English Learner	CV	cv	CV	CV	CV
Caucasian Female English Learner with Disabilities	CV	cv	CV	CV	CV
Caucasian Female Non-English Learner with Disabilities	cv	cv	CV	CV	CV
Caucasian Female Non-English Learner without Disabilities	CV	cv	CV	CV	CV
Caucasian Male	CV	cv	CV	CV	CV
Caucasian Male with Disabilities	CV	cv	CV	CV	CV
Caucasian Male without Disabilities	cv	cv	cv	cv	CV
Caucasian Male English Learner	cv	cv	cv	CV	cv
Caucasian Male Non-English Learner	cv	cv	cv	cv	cv
Caucasian Male English Learner with Disabilities	cv	cv	cv	cv	cv
Caucasian Male English Learner without Disabilities	cv	cv	cv	cv	CV
Caucasian Male Non-English Learner with Disabilities	cv	cv	cv	CV	cv
Caucasian Male Non-English Learner without Disabilities	cv	cv	cv	cv	cv



	2019-2020					
	% Tested	% In Need of Support	% Close	% Ready	% Exceeds	
Grade 8 Science						
All	CV	cv	cv	cv	CV	
Students with Disabilities	CV	cv	cv	CV	cv	
Students without Disabilities	cv	cv	cv	cv	cv	
English Learner	cv	cv	cv	cv	cv	
Non-English Learner	cv	cv	cv	cv	cv	
English Learner Students with Disabilities	CV	cv	cv	cv	CV	
English Learner Students without Disabilities	cv	cv	cv	cv	cv	
Non-English Learner Students with Disabilities	cv	cv	cv	cv	cv	
Non-English Learner Students without Disabilities	CV	cv	cv	cv	cv	
Female	CV	CV	CV	CV	CV	
Female Students with Disabilities	cv	CV	CV	CV	CV	
Female Students without Disabilities	CV	cv	cv	CV	CV	
Female English Learner	CV	CV	CV	CV	CV	
Female Non-English Learner	cv	cv	cv	cv	cv	
Female English Learner with Disabilities	cv	cv	cv	cv	cv	
Female English Learner without Disabilities	cv	cv	cv	cv	cv	
Female Non-English Learner with Disabilities	cv	cv	cv	cv	cv	
Female Non-English Learner without Disabilities	CV	cv	cv	cv	CV	
Male	cv	cv	cv	cv	cv	
Male Students with Disabilities	cv	cv	cv	cv	cv	
Male Students without Disabilities	CV	cv	cv	cv	cv	
Male English Learner	cv	cv	cv	cv	CV	
Male Non-English Learner	cv	cv	cv	cv	cv	
Male English Learner with Disabilities	cv	cv	cv	cv	cv	
Male English Learner without Disabilities	CV	cv	cv	cv	CV	
Male Non-English Learner with Disabilities	cv	cv	cv	cv	CV	
Male Non-English Learner without Disabilities	CV	cv	cv	CV	CV	
African-American	CV	cv	cv	cv	CV	
African-American Students with Disabilities	CV	CV	CV	CV	CV	
African-American Students without Disabilities	cv	cv	cv	CV	CV	
African-American Non-English Learner	CV	CV	CV	CV	CV	
African-American Non-English Learner with Disabilities	CV	CV	CV	CV	CV	
African-American Non-English Learner without Disabilities	CV	CV	CV	CV	CV	
African-American Female	CV	cv	cv	cv	CV	
African-American Female with Disabilities	CV	cv	cv	CV	CV	
African-American Female without Disabilities	cv	cv	CV	cv	cv	
African-American Female Non-English Learner	CV	cv	cv	cv	cv	
African-American Female Non-English Learner with Disabilities	CV	CV	CV	CV	CV	
African-American Female Non-English Learner without Disabilities	CV	CV	CV	CV	cv	
African-American Male	CV	CV	CV	CV	CV	
African-American Male with Disabilities	CV	CV	CV	CV	CV	
African-American Male without Disabilities	cv	CV	CV	CV	CV	
African-American Male Non-English Learner	CV	cv	CV	CV	CV	
African-American Male Non-English Learner with Disabilities	CV	CV	CV	CV	CV	
African-American Male Non-English Learner without Disabilities	CV	CV	CV	CV	CV	
Hispanic	CV	CV	CV	CV	CV	
Hispanic Students with Disabilities	CV	CV	CV	CV	CV	
Hispanic Students without Disabilities	CV	CV	CV	CV	CV	
Hispanic English Learner	CV	CV	CV	CV	CV	
Hispanic Non-English Learner	CV	CV	CV	CV	CV	
Hispanic English Learner with Disabilities	CV	CV	CV	CV	CV	
Hispanic English Learner without Disabilities	CV	CV	CV	CV	CV	
Hispanic Non-English Learner with Disabilities	CV	CV	CV	CV	CV	
Hispanic Non-English Learner without Disabilities	CV	CV	CV	CV	CV	
Hispanic Female	cv	cv	cv	cv	cv	



			2019-2020		
Hispanic Female with Disabilities	cv	cv	cv	CV	cv
Hispanic Female without Disabilities	cv	cv	cv	cv	cv
Hispanic Female English Learner	cv	cv	cv	cv	cv
Hispanic Female Non-English Learner	cv	cv	cv	cv	cv
Hispanic Female English Learner with Disabilities	cv	cv	cv	cv	cv
Hispanic Female English Learner without Disabilities	cv	cv	cv	cv	cv
Hispanic Female Non-English Learner with Disabilities	cv	cv	cv	cv	cv
Hispanic Female Non-English Learner without Disabilities	cv	cv	cv	cv	cv
Hispanic Male	cv	cv	cv	cv	CV
Hispanic Male with Disabilities	cv	cv	cv	cv	cv
Hispanic Male without Disabilities	cv	cv	cv	cv	cv
Hispanic Male English Learner	cv	cv	cv	cv	cv
Hispanic Male Non-English Learner	CV	cv	CV	CV	CV
Hispanic Male English Learner with Disabilities	cv	cv	cv	cv	cv
Hispanic Male English Learner without Disabilities	cv	cv	cv	cv	CV
Hispanic Male Non-English Learner with Disabilities	CV	cv	CV	CV	CV
Hispanic Male Non-English Learner without Disabilities	CV	cv	CV	CV	CV
Caucasian	cv	cv	cv	cv	cv
Caucasian Students with Disabilities	cv	cv	cv	cv	CV
Caucasian Students without Disabilities	CV	cv	cv	CV	CV
Caucasian English Learner	CV	cv	cv	CV	CV
Caucasian Non-English Learner	cv	cv	cv	cv	cv
Caucasian English Learner with Disabilities	cv	cv	cv	cv	CV
Caucasian English Learner without Disabilities	CV	CV	CV	CV	CV
Caucasian Non-English Learner with Disabilities	CV	cv	cv	CV	CV
Caucasian Non-English Learner without Disabilities	cv	cv	cv	cv	CV
Caucasian Female	cv	cv	cv	cv	CV
Caucasian Female with Disabilities	CV	CV	CV	CV	CV
Caucasian Female without Disabilities	CV	CV	CV	CV	CV
Caucasian Female English Learner	CV	cv	CV	cv	CV
Caucasian Female Non-English Learner	CV	cv	CV	CV	CV
Caucasian Female English Learner with Disabilities	CV	CV	CV	CV	CV
Caucasian Female Non-English Learner with Disabilities	cv	CV	CV	cv	CV
Caucasian Female Non-English Learner without Disabilities	CV	cv	CV	cv	CV
Caucasian Male	CV	cv	CV	CV	CV
Caucasian Male with Disabilities	cv	cv	cv	cv	cv
Caucasian Male without Disabilities	cv	cv	cv	CV	cv
Caucasian Male English Learner	cv	cv	cv	CV	cv
Caucasian Male Non-English Learner	cv	cv	cv	cv	cv
Caucasian Male English Learner with Disabilities	cv	cv	cv	cv	cv
Caucasian Male English Learner without Disabilities	cv	cv	cv	CV	cv
Caucasian Male Non-English Learner with Disabilities	cv	cv	cv	CV	cv
Caucasian Male Non-English Learner without Disabilities	cv	cv	cv	CV	cv
	- •	- •	- •	- •	



	2019-2020				
	% Tested	% In Need of Support	% Close	% Ready	% Exceeds
Grade 9 English Language Arts (ELA)					
All	cv	cv	cv	cv	CV
Students with Disabilities	CV	cv	cv	CV	CV
Students without Disabilities	cv	cv	cv	cv	cv
English Learner	cv	cv	cv	cv	cv
Non-English Learner	CV	cv	CV	CV	CV
English Learner Students with Disabilities	CV	CV	CV	CV	CV
English Learner Students without Disabilities	CV	CV	CV	CV	CV
Non-English Learner Students with Disabilities Non-English Learner Students without Disabilities	CV	CV CV	CV CV	CV	CV
Non-English Learner Students Without Disabilities Female	CV	CV	CV	CV	CV
Female Students with Disabilities	CV	CV	CV	CV	CV
Female Students with Disabilities	CV	CV	CV	CV	CV
Female English Learner	CV	cv	CV	cv	cv
Female Non-English Learner	CV	cv	CV	cv	cv
Female English Learner with Disabilities	cv	cv	cv	cv	cv
Female English Learner without Disabilities	cv	cv	cv	cv	cv
Female Non-English Learner with Disabilities	cv	cv	cv	cv	cv
Female Non-English Learner without Disabilities	cv	cv	cv	cv	cv
Male	cv	cv	CV	cv	cv
Male Students with Disabilities	cv	cv	CV	cv	CV
Male Students without Disabilities	CV	cv	CV	CV	CV
Male English Learner	cv	cv	cv	cv	CV
Male Non-English Learner	cv	cv	cv	cv	cv
Male English Learner with Disabilities	cv	cv	cv	cv	cv
Male English Learner without Disabilities	cv	cv	cv	cv	CV
Male Non-English Learner with Disabilities	cv	cv	cv	cv	CV
Male Non-English Learner without Disabilities	cv	cv	cv	cv	CV
African-American	cv	cv	cv	cv	cv
African-American Students with Disabilities	cv	CV	CV	cv	CV
African-American Students without Disabilities	cv	cv	cv	cv	CV
African-American Non-English Learner	cv	cv	cv	cv	cv
African-American Non-English Learner with Disabilities	cv	cv	cv	cv	CV
African-American Non-English Learner without Disabilities	cv	cv	cv	cv	CV
African-American Female	CV	cv	cv	cv	CV
African-American Female with Disabilities	cv	cv	CV	cv	CV
African-American Female without Disabilities	CV	CV	CV	CV	CV
African-American Female Non-English Learner	CV	CV	CV	CV	CV
African-American Female Non-English Learner with Disabilities	CV	CV	CV	CV	CV
African-American Female Non-English Learner without Disabilities	CV	CV	CV CV	CV	CV
African-American Male	CV	CV	CV	CV	CV
African-American Male with Disabilities African-American Male without Disabilities	CV	CV	CV		CV
African-American Male Non-English Learner	CV	CV	CV	CV	CV
African-American Male Non-English Learner with Disabilities	CV	CV	CV	CV	CV
African-American Male Non-English Learner with Disabilities	CV	CV	CV	CV	CV
Hispanic	CV	CV	CV	CV	CV
Hispanic Students with Disabilities	CV	cv	CV	CV	CV
Hispanic Students with Disabilities	CV	cv	CV	cv	cv
Hispanic English Learner	CV	cv	CV	cv	cv
Hispanic Non-English Learner	cv	cv	CV	cv	cv
Hispanic English Learner with Disabilities	cv	CV	CV	CV	CV
Hispanic English Learner without Disabilities	CV	cv	CV	cv	cv
Hispanic Non-English Learner with Disabilities	cv	cv	cv	cv	cv
Hispanic Non-English Learner without Disabilities	cv	cv	cv	cv	cv
Hispanic Female	cv	cv	cv	cv	CV

			2019-20		
Hispanic Female with Disabilities	cv	cv	cv	cv	CV
Hispanic Female without Disabilities	cv	cv	cv	cv	cv
Hispanic Female English Learner	cv	cv	cv	cv	CV
Hispanic Female Non-English Learner	cv	cv	cv	cv	cv
Hispanic Female English Learner with Disabilities	cv	cv	cv	cv	CV
Hispanic Female English Learner without Disabilities	cv	cv	cv	cv	CV
Hispanic Female Non-English Learner with Disabilities	cv	cv	cv	cv	CV
Hispanic Female Non-English Learner without Disabilities	cv	cv	cv	cv	cv
Hispanic Male	cv	cv	cv	cv	CV
Hispanic Male with Disabilities	cv	cv	cv	cv	CV
Hispanic Male without Disabilities	cv	cv	cv	cv	cv
Hispanic Male English Learner	cv	cv	cv	cv	CV
Hispanic Male Non-English Learner	cv	cv	cv	cv	CV
Hispanic Male English Learner with Disabilities	cv	cv	cv	cv	CV
Hispanic Male English Learner without Disabilities	cv	cv	cv	cv	cv
Hispanic Male Non-English Learner with Disabilities	cv	cv	CV	CV	CV
Hispanic Male Non-English Learner without Disabilities	CV	cv	CV	CV	CV
Caucasian	cv	cv	cv	cv	CV
Caucasian Students with Disabilities	cv	cv	cv	cv	cv
Caucasian Students without Disabilities	cv	cv	cv	cv	CV
Caucasian English Learner	CV	cv	CV	CV	CV
Caucasian Non-English Learner	cv	cv	cv	cv	CV
Caucasian English Learner with Disabilities	cv	cv	cv	cv	cv
Caucasian English Learner without Disabilities	CV	cv	CV	CV	CV
Caucasian Non-English Learner with Disabilities	cv	cv	CV	CV	CV
Caucasian Non-English Learner without Disabilities	cv	cv	cv	cv	CV
Caucasian Female	CV	cv	CV	CV	CV
Caucasian Female with Disabilities	CV	cv	CV	CV	CV
Caucasian Female without Disabilities	cv	CV	CV	CV	CV
Caucasian Female English Learner	CV	cv	CV	CV	CV
Caucasian Female Non-English Learner	CV	cv	CV	CV	CV
Caucasian Female English Learner with Disabilities	CV	cv	CV	CV	CV
Caucasian Female Non-English Learner with Disabilities	cv	cv	CV	CV	CV
Caucasian Female Non-English Learner without Disabilities	CV	cv	CV	CV	CV
Caucasian Male	CV	cv	CV	CV	CV
Caucasian Male with Disabilities	CV	cv	CV	CV	CV
Caucasian Male without Disabilities	cv	cv	cv	cv	cv
Caucasian Male English Learner	cv	cv	cv	CV	cv
Caucasian Male Non-English Learner	cv	cv	cv	cv	cv
Caucasian Male English Learner with Disabilities	cv	cv	cv	cv	cv
Caucasian Male English Learner without Disabilities	cv	cv	cv	cv	cv
Caucasian Male Non-English Learner with Disabilities	cv	cv	cv	CV	cv
Caucasian Male Non-English Learner without Disabilities	cv	cv	cv	cv	cv



	2019-2020				
	% Tested	% In Need of Support	% Close	% Ready	% Exceeds
Grade 9 Mathematics					
All	CV	CV	cv	CV	CV
Students with Disabilities	CV	CV	cv	CV	CV
Students without Disabilities	CV	cv	cv	cv	CV
English Learner	cv	cv	cv	cv	cv
Non-English Learner	CV	cv	CV	cv	cv
English Learner Students with Disabilities	CV	cv	cv	CV	CV
English Learner Students without Disabilities	cv	cv	cv	cv	cv
Non-English Learner Students with Disabilities	cv	cv	cv	cv	cv
Non-English Learner Students without Disabilities	cv	cv	cv	cv	cv
Female	CV	CV	cv	CV	CV
Female Students with Disabilities	cv	cv	cv	cv	cv
Female Students without Disabilities	cv	cv	cv	cv	cv
Female English Learner	cv	cv	cv	cv	cv
Female Non-English Learner	CV	cv	CV	CV	cv
Female English Learner with Disabilities	cv	cv	cv	cv	cv
Female English Learner without Disabilities	cv	cv	cv	cv	CV
Female Non-English Learner with Disabilities	cv	cv	cv	cv	CV
Female Non-English Learner without Disabilities	cv	cv	cv	CV	cv
Male	cv	cv	cv	cv	cv
Male Students with Disabilities	CV	cv	cv	cv	CV
Male Students without Disabilities	cv	cv	cv	CV	cv
Male English Learner	cv	cv	cv	CV	cv
Male Non-English Learner	cv	cv	cv	cv	cv
Male English Learner with Disabilities	cv	cv	cv	cv	CV
Male English Learner without Disabilities	cv	cv	cv	CV	CV
Male Non-English Learner with Disabilities	cv	cv	cv	cv	CV
Male Non-English Learner without Disabilities	cv	cv	cv	cv	cv
African-American	cv	cv	cv	cv	CV
African-American Students with Disabilities	cv	cv	cv	CV	CV
African-American Students without Disabilities	cv	cv	cv	CV	CV
African-American Non-English Learner	CV	cv	cv	CV	CV
African-American Non-English Learner with Disabilities	cv	cv	cv	cv	cv
African-American Non-English Learner without Disabilities	CV	CV	CV	CV	CV
African-American Female	CV	cv	cv	CV	CV
African-American Female with Disabilities	cv	cv	cv	cv	cv
African-American Female without Disabilities	cv	cv	cv	cv	CV
African-American Female Non-English Learner	CV	CV	cv	CV	CV
African-American Female Non-English Learner with Disabilities	CV	cv	cv	CV	CV
African-American Female Non-English Learner without Disabilities	CV	cv	cv	cv	CV
African-American Male	CV	CV	CV	CV	CV
African-American Male with Disabilities	CV	CV	CV	CV	CV
African-American Male without Disabilities	CV	CV	CV	CV	CV
African-American Male Non-English Learner	CV	CV	CV	CV	CV
African-American Male Non-English Learner with Disabilities	CV	CV	CV	CV	CV
African-American Male Non-English Learner without Disabilities	CV	CV	CV	CV	CV
Hispanic	CV	CV	CV	CV	CV
Hispanic Students with Disabilities	CV	CV	CV	CV	CV
Hispanic Students without Disabilities	CV	cv	CV	CV	CV
Hispanic English Learner	CV	CV	CV	CV	CV
Hispanic Non-English Learner	CV	cv	CV	CV	CV
Hispanic English Learner with Disabilities	CV	CV	CV	CV	CV
Hispanic English Learner without Disabilities	CV	CV	CV	CV	CV
Hispanic Non-English Learner with Disabilities	CV	CV	CV	CV	CV
Hispanic Non-English Learner without Disabilities	CV	CV	cv	CV	CV
Hispanic Female	cv	cv	CV	cv	cv

			2019-2020		
Hispanic Female with Disabilities	cv	cv	cv	cv	cv
Hispanic Female without Disabilities	cv	cv	cv	cv	CV
Hispanic Female English Learner	cv	cv	cv	cv	cv
Hispanic Female Non-English Learner	cv	cv	CV	CV	CV
Hispanic Female English Learner with Disabilities	cv	cv	cv	cv	cv
Hispanic Female English Learner without Disabilities	cv	cv	cv	cv	CV
Hispanic Female Non-English Learner with Disabilities	cv	cv	cv	cv	cv
Hispanic Female Non-English Learner without Disabilities	cv	cv	CV	CV	CV
Hispanic Male	cv	cv	cv	cv	cv
Hispanic Male with Disabilities	cv	cv	cv	cv	CV
Hispanic Male without Disabilities	cv	cv	cv	CV	cv
Hispanic Male English Learner	cv	cv	cv	cv	cv
Hispanic Male Non-English Learner	CV	cv	cv	CV	CV
Hispanic Male English Learner with Disabilities	cv	cv	cv	cv	CV
Hispanic Male English Learner without Disabilities	cv	cv	cv	cv	CV
Hispanic Male Non-English Learner with Disabilities	CV	CV	CV	CV	CV
Hispanic Male Non-English Learner without Disabilities	CV	CV	CV	CV	CV
Caucasian	cv	cv	cv	cv	CV
Caucasian Students with Disabilities	cv	cv	cv	cv	CV
Caucasian Students without Disabilities	cv	cv	cv	cv	CV
Caucasian English Learner	CV	CV	CV	CV	CV
Caucasian Non-English Learner	cv	cv	cv	CV	CV
Caucasian English Learner with Disabilities	cv	cv	cv	cv	CV
Caucasian English Learner without Disabilities	CV	CV	CV	CV	CV
Caucasian Non-English Learner with Disabilities	CV	CV	CV	CV	CV
Caucasian Non-English Learner without Disabilities	cv	cv	cv	cv	CV
Caucasian Female	cv	cv	cv	cv	CV
Caucasian Female with Disabilities	cv	cv	cv	cv	CV
Caucasian Female without Disabilities	CV	CV	CV	CV	CV
Caucasian Female English Learner	cv	cv	cv	cv	CV
Caucasian Female Non-English Learner	cv	cv	cv	cv	CV
Caucasian Female English Learner with Disabilities	CV	CV	CV	CV	CV
Caucasian Female Non-English Learner with Disabilities	CV	CV	CV	CV	CV
Caucasian Female Non-English Learner without Disabilities	cv	cv	cv	cv	CV
Caucasian Male	cv	cv	cv	cv	CV
Caucasian Male with Disabilities	cv	cv	cv	CV	CV
Caucasian Male without Disabilities	CV	cv	CV	CV	CV
Caucasian Male English Learner	cv	cv	cv	cv	CV
Caucasian Male Non-English Learner	cv	cv	cv	cv	CV
Caucasian Male English Learner with Disabilities	cv	cv	cv	CV	CV
Caucasian Male English Learner without Disabilities	cv	cv	cv	CV	CV
Caucasian Male Non-English Learner with Disabilities	cv	cv	cv	cv	CV
Caucasian Male Non-English Learner without Disabilities	cv	cv	cv	cv	CV



			2019-2020		
	% Tested	% In Need of Support	% Close	% Ready	% Exceeds
Grade 9 Science					
All	cv	cv	cv	cv	cv
Students with Disabilities	cv	cv	CV	CV	CV
Students without Disabilities	cv	cv	cv	CV	CV
English Learner	cv	cv	cv	cv	CV
Non-English Learner	cv	cv	cv	CV	cv
English Learner Students with Disabilities	cv	CV	cv	CV	CV
English Learner Students without Disabilities	cv	cv	cv	cv	cv
Non-English Learner Students with Disabilities	cv	cv	cv	cv	cv
Non-English Learner Students without Disabilities	cv	cv	cv	CV	CV
Female	cv	cv	cv	CV	CV
Female Students with Disabilities	cv	cv	cv	cv	cv
Female Students without Disabilities	cv	cv	cv	cv	cv
Female English Learner	cv	cv	cv	CV	CV
Female Non-English Learner	cv	cv	cv	cv	cv
Female English Learner with Disabilities	cv	cv	cv	cv	cv
Female English Learner without Disabilities	cv	cv	cv	cv	CV
Female Non-English Learner with Disabilities	cv	cv	cv	CV	CV
Female Non-English Learner without Disabilities	cv	cv	cv	cv	cv
Male	cv	cv	cv	cv	cv
Male Students with Disabilities	cv	cv	cv	cv	cv
Male Students without Disabilities	cv	cv	cv	CV	CV
Male English Learner	cv	cv	cv	CV	cv
Male Non-English Learner	cv	cv	cv	cv	cv
Male English Learner with Disabilities	cv	cv	cv	cv	cv
Male English Learner without Disabilities	cv	cv	cv	cv	cv
Male Non-English Learner with Disabilities	cv	cv	cv	cv	cv
Male Non-English Learner without Disabilities	cv	cv	cv	cv	cv
African-American	cv	cv	cv	cv	cv
African-American Students with Disabilities	cv	cv	cv	cv	cv
African-American Students without Disabilities	cv	cv	cv	CV	CV
African-American Non-English Learner	cv	cv	cv	cv	cv
African-American Non-English Learner with Disabilities	cv	cv	cv	cv	cv
African-American Non-English Learner without Disabilities	CV	cv	CV	CV	CV
African-American Female	cv	cv	cv	cv	cv
African-American Female with Disabilities	cv	cv	cv	cv	cv
African-American Female without Disabilities	cv	cv	cv	cv	cv
African-American Female Non-English Learner	cv	cv	CV	CV	CV
African-American Female Non-English Learner with Disabilities	cv	cv	cv	CV	cv
African-American Female Non-English Learner without Disabilities	cv	cv	cv	cv	cv
African-American Male	cv	cv	cv	cv	CV
African-American Male with Disabilities	CV	cv	cv	cv	CV
African-American Male without Disabilities	cv	cv	cv	cv	cv
African-American Male Non-English Learner	cv	cv	cv	cv	cv
African-American Male Non-English Learner with Disabilities	cv	cv	cv	cv	cv
African-American Male Non-English Learner without Disabilities	cv	cv	CV	CV	CV
Hispanic	cv	cv	cv	cv	CV
Hispanic Students with Disabilities	cv	cv	CV	CV	CV
Hispanic Students without Disabilities	CV	cv	cv	cv	cv
Hispanic English Learner	CV	cv	cv	cv	CV
Hispanic Non-English Learner	cv	cv	cv	cv	cv
Hispanic English Learner with Disabilities	cv	cv	cv	cv	cv
Hispanic English Learner without Disabilities	cv	cv	CV	CV	CV
Hispanic Non-English Learner with Disabilities	CV	CV	cv	CV	CV
Hispanic Non-English Learner without Disabilities Hispanic Female	CV CV	CV CV	CV CV	CV	CV

			2019-20	20	
Hispanic Female with Disabilities	cv	cv	cv	cv	cv
Hispanic Female without Disabilities	cv	cv	cv	cv	CV
Hispanic Female English Learner	cv	cv	cv	cv	cv
Hispanic Female Non-English Learner	CV	cv	cv	cv	CV
Hispanic Female English Learner with Disabilities	cv	cv	cv	cv	cv
Hispanic Female English Learner without Disabilities	cv	cv	cv	cv	cv
Hispanic Female Non-English Learner with Disabilities	cv	cv	cv	cv	cv
Hispanic Female Non-English Learner without Disabilities	cv	cv	cv	cv	cv
Hispanic Male	cv	cv	cv	cv	cv
Hispanic Male with Disabilities	cv	cv	cv	cv	cv
Hispanic Male without Disabilities	cv	cv	cv	cv	cv
Hispanic Male English Learner	cv	cv	cv	cv	cv
Hispanic Male Non-English Learner	cv	cv	cv	cv	cv
Hispanic Male English Learner with Disabilities	CV	cv	cv	cv	CV
Hispanic Male English Learner without Disabilities	CV	cv	cv	cv	CV
Hispanic Male Non-English Learner with Disabilities	cv	cv	cv	cv	cv
Hispanic Male Non-English Learner without Disabilities	cv	cv	cv	cv	cv
Caucasian	cv	cv	cv	cv	CV
Caucasian Students with Disabilities	cv	cv	cv	cv	cv
Caucasian Students without Disabilities	cv	cv	cv	cv	cv
Caucasian English Learner	cv	cv	cv	cv	CV
Caucasian Non-English Learner	cv	cv	cv	cv	cv
Caucasian English Learner with Disabilities	cv	cv	cv	cv	cv
Caucasian English Learner without Disabilities	cv	cv	cv	cv	cv
Caucasian Non-English Learner with Disabilities	CV	cv	cv	cv	CV
Caucasian Non-English Learner without Disabilities	cv	cv	cv	cv	CV
Caucasian Female	cv	cv	cv	cv	cv
Caucasian Female with Disabilities	cv	cv	cv	cv	cv
Caucasian Female without Disabilities	CV	cv	cv	cv	CV
Caucasian Female English Learner	cv	cv	cv	cv	CV
Caucasian Female Non-English Learner	cv	cv	cv	cv	cv
Caucasian Female English Learner with Disabilities	cv	cv	cv	cv	cv
Caucasian Female Non-English Learner with Disabilities	cv	cv	cv	cv	CV
Caucasian Female Non-English Learner without Disabilities	CV	cv	cv	cv	cv
Caucasian Male	cv	cv	cv	cv	cv
Caucasian Male with Disabilities	CV	cv	cv	cv	CV
Caucasian Male without Disabilities	cv	cv	cv	cv	CV
Caucasian Male English Learner	cv	cv	cv	cv	CV
Caucasian Male Non-English Learner	cv	cv	cv	cv	cv
Caucasian Male English Learner with Disabilities	CV	cv	cv	cv	CV
Caucasian Male English Learner without Disabilities	cv	cv	cv	cv	CV
Caucasian Male Non-English Learner with Disabilities	cv	cv	cv	cv	cv
Caucasian Male Non-English Learner without Disabilities	CV	cv	cv	cv	cv



	2019-2020				
	% Tested	% In Need of Support	% Close	% Ready	% Exceeds
Grade 10 English Language Arts (ELA)					
All	cv	cv	cv	cv	cv
Students with Disabilities	cv	cv	cv	cv	CV
Students without Disabilities	cv	cv	cv	cv	CV
English Learner	cv	cv	cv	cv	cv
Non-English Learner	cv	cv	cv	cv	CV
English Learner Students with Disabilities	cv	cv	cv	cv	CV
English Learner Students without Disabilities	cv	cv	cv	cv	CV
Non-English Learner Students with Disabilities	cv	cv	cv	cv	cv
Non-English Learner Students without Disabilities	cv	cv	cv	cv	CV
Female	cv	cv	cv	cv	CV
Female Students with Disabilities	cv	cv	cv	cv	cv
Female Students without Disabilities	cv	cv	cv	cv	CV
Female English Learner	cv	cv	cv	cv	cv
Female Non-English Learner	cv	cv	cv	CV	CV
Female English Learner with Disabilities	cv	cv	cv	cv	CV
Female English Learner without Disabilities	CV	cv	cv	CV	CV
Female Non-English Learner with Disabilities	cv	cv	cv	cv	CV
Female Non-English Learner without Disabilities	cv	cv	cv	cv	CV
Male	cv	cv	cv	cv	CV
Male Students with Disabilities	cv	CV	CV	CV	CV
Male Students without Disabilities	CV	CV	CV	CV	CV
Male English Learner	cv	cv	cv	cv	CV
Male Non-English Learner	cv	cv	cv	cv	CV
Male English Learner with Disabilities	CV	cv	cv	CV	CV
Male English Learner without Disabilities	CV	CV	CV	CV	CV
Male Non-English Learner with Disabilities	cv	cv	CV	CV	CV
Male Non-English Learner without Disabilities	CV	CV	CV	CV	CV
African-American	CV	CV	CV	CV	CV
African-American Students with Disabilities	CV	CV	CV	CV	CV
African-American Students without Disabilities	CV	CV	CV	CV	CV
African-American Non-English Learner	CV	CV		CV	CV
African-American Non-English Learner with Disabilities	CV	CV	CV	CV	CV
African-American Non-English Learner without Disabilities	CV	CV	CV	CV	CV
African-American Female	CV	CV	CV	CV	CV
African-American Female with Disabilities	CV	CV	CV	CV	CV
African-American Female without Disabilities	CV	CV		CV	CV
African-American Female Non-English Learner	CV	CV	CV	CV	CV
African-American Female Non-English Learner with Disabilities	CV	CV	CV	CV	CV
African-American Female Non-English Learner without Disabilities African-American Male	CV	CV	CV	CV	CV
African-American Male with Disabilities	CV	CV	CV	CV	CV
African-American Male with Disabilities African-American Male without Disabilities	CV	CV	CV	CV	CV
African-American Male Non-English Learner	CV	CV	CV	CV	CV
African-American Male Non-English Learner with Disabilities	CV	CV	CV	CV	CV
African-American Male Non-English Learner with Disabilities	cv	cv	cv	cv	cv
Hispanic	cv	cv	cv	cv	cv
Hispanic Students with Disabilities	CV	CV	CV	CV	CV
Hispanic Students with Disabilities Hispanic Students without Disabilities	CV	CV	CV	CV	CV
Hispanic Stadents without Disabilities Hispanic English Learner	CV	CV	CV	CV	CV
Hispanic Non-English Learner	CV	CV	CV	CV	CV
Hispanic English Learner with Disabilities	cv	cv	cv	CV	CV
Hispanic English Learner without Disabilities	CV	CV	CV	CV	CV
Hispanic Non-English Learner with Disabilities	CV	CV	CV	CV	CV
Hispanic Non-English Learner without Disabilities	cv	cv	cv	cv	cv
Hispanic Female	cv	cv	cv	cv	cv
· maje anno · anno anno anno anno anno anno an	- •	- •	- •	- •	- •



			2019-20		
Hispanic Female with Disabilities	cv	cv	cv	cv	CV
Hispanic Female without Disabilities	cv	cv	cv	cv	cv
Hispanic Female English Learner	cv	cv	cv	cv	CV
Hispanic Female Non-English Learner	cv	cv	cv	cv	cv
Hispanic Female English Learner with Disabilities	cv	cv	cv	cv	CV
Hispanic Female English Learner without Disabilities	cv	cv	cv	cv	CV
Hispanic Female Non-English Learner with Disabilities	cv	cv	cv	cv	CV
Hispanic Female Non-English Learner without Disabilities	cv	cv	cv	cv	CV
Hispanic Male	cv	cv	cv	cv	CV
Hispanic Male with Disabilities	cv	cv	cv	cv	CV
Hispanic Male without Disabilities	cv	cv	cv	cv	CV
Hispanic Male English Learner	cv	cv	cv	cv	CV
Hispanic Male Non-English Learner	cv	cv	cv	cv	CV
Hispanic Male English Learner with Disabilities	cv	cv	cv	cv	CV
Hispanic Male English Learner without Disabilities	cv	cv	cv	cv	cv
Hispanic Male Non-English Learner with Disabilities	cv	cv	CV	CV	CV
Hispanic Male Non-English Learner without Disabilities	CV	cv	CV	CV	CV
Caucasian	cv	cv	cv	cv	CV
Caucasian Students with Disabilities	cv	cv	cv	cv	cv
Caucasian Students without Disabilities	cv	cv	cv	cv	CV
Caucasian English Learner	CV	cv	CV	CV	CV
Caucasian Non-English Learner	cv	cv	cv	cv	CV
Caucasian English Learner with Disabilities	cv	cv	cv	cv	cv
Caucasian English Learner without Disabilities	CV	cv	CV	CV	CV
Caucasian Non-English Learner with Disabilities	CV	cv	CV	CV	CV
Caucasian Non-English Learner without Disabilities	cv	cv	cv	cv	CV
Caucasian Female	CV	cv	CV	CV	CV
Caucasian Female with Disabilities	CV	cv	CV	CV	CV
Caucasian Female without Disabilities	cv	CV	CV	CV	CV
Caucasian Female English Learner	CV	cv	CV	CV	CV
Caucasian Female Non-English Learner	CV	cv	CV	CV	CV
Caucasian Female English Learner with Disabilities	CV	cv	CV	CV	CV
Caucasian Female Non-English Learner with Disabilities	cv	cv	CV	CV	CV
Caucasian Female Non-English Learner without Disabilities	CV	cv	CV	CV	CV
Caucasian Male	CV	cv	CV	CV	CV
Caucasian Male with Disabilities	CV	cv	CV	CV	CV
Caucasian Male without Disabilities	cv	cv	cv	cv	cv
Caucasian Male English Learner	cv	cv	cv	CV	cv
Caucasian Male Non-English Learner	cv	cv	cv	cv	cv
Caucasian Male English Learner with Disabilities	cv	cv	cv	cv	cv
Caucasian Male English Learner without Disabilities	cv	cv	cv	cv	cv
Caucasian Male Non-English Learner with Disabilities	cv	cv	cv	CV	cv
Caucasian Male Non-English Learner without Disabilities	cv	cv	cv	cv	cv



	2019-2020				
	% Tested	% In Need of Support	% Close	% Ready	% Exceeds
Grade 10 Mathematics					
All	cv	cv	cv	cv	cv
Students with Disabilities	cv	cv	CV	CV	CV
Students without Disabilities	cv	cv	cv	CV	cv
English Learner	cv	cv	cv	CV	cv
Non-English Learner	cv	cv	cv	cv	CV
English Learner Students with Disabilities	cv	cv	cv	CV	CV
English Learner Students without Disabilities	cv	cv	cv	CV	cv
Non-English Learner Students with Disabilities	cv	cv	cv	CV	cv
Non-English Learner Students without Disabilities	cv	cv	cv	cv	CV
Female	cv	cv	cv	CV	CV
Female Students with Disabilities	cv	cv	cv	CV	cv
Female Students without Disabilities	cv	cv	cv	cv	cv
Female English Learner	cv	cv	CV	CV	CV
Female Non-English Learner	cv	cv	cv	CV	CV
Female English Learner with Disabilities	cv	cv	cv	cv	CV
Female English Learner without Disabilities	cv	cv	CV	CV	CV
Female Non-English Learner with Disabilities	cv	cv	CV	cv	CV
Female Non-English Learner without Disabilities	cv	cv	cv	cv	CV
Male	cv	cv	cv	cv	cv
Male Students with Disabilities	cv	cv	cv	cv	cv
Male Students without Disabilities	cv	cv	cv	cv	CV
Male English Learner	cv	cv	cv	CV	CV
Male Non-English Learner	cv	cv	cv	cv	cv
Male English Learner with Disabilities	cv	cv	cv	CV	CV
Male English Learner without Disabilities	cv	cv	cv	CV	CV
Male Non-English Learner with Disabilities	cv	cv	cv	CV	CV
Male Non-English Learner without Disabilities	cv	cv	cv	cv	cv
African-American	cv	cv	cv	cv	cv
African-American Students with Disabilities	cv	cv	cv	cv	CV
African-American Students without Disabilities	cv	cv	cv	cv	cv
African-American Non-English Learner	cv	cv	cv	cv	cv
African-American Non-English Learner with Disabilities	cv	cv	cv	cv	cv
African-American Non-English Learner without Disabilities	cv	cv	CV	CV	CV
African-American Female	cv	cv	cv	CV	cv
African-American Female with Disabilities	cv	cv	cv	cv	cv
African-American Female without Disabilities	cv	cv	cv	cv	CV
African-American Female Non-English Learner	cv	cv	CV	CV	CV
African-American Female Non-English Learner with Disabilities	cv	cv	cv	CV	cv
African-American Female Non-English Learner without Disabilities	cv	cv	cv	cv	cv
African-American Male	cv	cv	cv	CV	CV
African-American Male with Disabilities	cv	cv	cv	CV	CV
African-American Male without Disabilities	cv	cv	cv	CV	cv
African-American Male Non-English Learner	cv	cv	cv	CV	CV
African-American Male Non-English Learner with Disabilities	cv	cv	cv	CV	CV
African-American Male Non-English Learner without Disabilities	cv	cv	cv	cv	CV
Hispanic	cv	cv	cv	cv	CV
Hispanic Students with Disabilities	CV	cv	cv	cv	CV
Hispanic Students without Disabilities	cv	cv	cv	cv	cv
Hispanic English Learner	cv	cv	cv	cv	CV
Hispanic Non-English Learner	cv	cv	cv	cv	cv
Hispanic English Learner with Disabilities	cv	cv	cv	cv	cv
Hispanic English Learner without Disabilities	cv	cv	cv	cv	cv
Hispanic Non-English Learner with Disabilities	cv	cv	cv	cv	cv
Hispanic Non-English Learner without Disabilities	cv	cv	cv	cv	cv
Hispanic Female	cv	cv	cv	cv	cv
•					

			2019-20	20	
Hispanic Female with Disabilities	cv	cv	cv	cv	cv
Hispanic Female without Disabilities	cv	cv	cv	CV	CV
Hispanic Female English Learner	cv	cv	cv	cv	CV
Hispanic Female Non-English Learner	cv	cv	cv	cv	CV
Hispanic Female English Learner with Disabilities	cv	cv	cv	cv	CV
Hispanic Female English Learner without Disabilities	cv	cv	cv	cv	CV
Hispanic Female Non-English Learner with Disabilities	cv	cv	cv	cv	CV
Hispanic Female Non-English Learner without Disabilities	cv	cv	cv	cv	CV
Hispanic Male	cv	cv	cv	cv	CV
Hispanic Male with Disabilities	cv	cv	cv	cv	CV
Hispanic Male without Disabilities	cv	cv	cv	cv	CV
Hispanic Male English Learner	cv	cv	cv	cv	CV
Hispanic Male Non-English Learner	cv	cv	cv	cv	CV
Hispanic Male English Learner with Disabilities	cv	cv	cv	cv	cv
Hispanic Male English Learner without Disabilities	cv	cv	cv	cv	cv
Hispanic Male Non-English Learner with Disabilities	cv	cv	cv	cv	CV
Hispanic Male Non-English Learner without Disabilities	cv	cv	cv	cv	CV
Caucasian	cv	cv	cv	cv	CV
Caucasian Students with Disabilities	cv	cv	cv	cv	cv
Caucasian Students without Disabilities	cv	cv	cv	cv	CV
Caucasian English Learner	cv	cv	cv	cv	CV
Caucasian Non-English Learner	cv	cv	cv	cv	CV
Caucasian English Learner with Disabilities	cv	cv	cv	cv	CV
Caucasian English Learner without Disabilities	cv	cv	cv	cv	CV
Caucasian Non-English Learner with Disabilities	cv	cv	cv	cv	CV
Caucasian Non-English Learner without Disabilities	cv	cv	cv	cv	CV
Caucasian Female	cv	cv	cv	cv	CV
Caucasian Female with Disabilities	cv	cv	cv	cv	CV
Caucasian Female without Disabilities	cv	cv	cv	cv	CV
Caucasian Female English Learner	cv	cv	cv	cv	CV
Caucasian Female Non-English Learner	cv	cv	cv	cv	CV
Caucasian Female English Learner with Disabilities	cv	cv	cv	cv	CV
Caucasian Female Non-English Learner with Disabilities	cv	cv	cv	cv	CV
Caucasian Female Non-English Learner without Disabilities	cv	cv	cv	cv	CV
Caucasian Male	cv	cv	cv	cv	CV
Caucasian Male with Disabilities	cv	cv	cv	cv	CV
Caucasian Male without Disabilities	CV	cv	cv	cv	CV
Caucasian Male English Learner	cv	cv	cv	cv	cv
Caucasian Male Non-English Learner	cv	cv	cv	cv	cv
Caucasian Male English Learner with Disabilities	cv	cv	cv	cv	CV
Caucasian Male English Learner without Disabilities	cv	cv	cv	cv	CV
Caucasian Male Non-English Learner with Disabilities	cv	cv	cv	cv	CV
Caucasian Male Non-English Learner without Disabilities	cv	cv	cv	cv	cv



	2019-2020					
	% Tested	% In Need of Support	% Close	% Ready	% Exceeds	
Grade 10 Science						
All	cv	cv	cv	cv	CV	
Students with Disabilities	cv	CV	CV	CV	CV	
Students without Disabilities	cv	cv	cv	cv	CV	
English Learner	cv	cv	cv	cv	cv	
Non-English Learner	cv	cv	CV	CV	CV	
English Learner Students with Disabilities	cv	cv	CV	CV	cv	
English Learner Students without Disabilities	cv	cv	cv	cv	cv	
Non-English Learner Students with Disabilities	CV	CV	CV	CV	CV	
Non-English Learner Students without Disabilities	CV	CV	CV	CV	CV	
Female	CV	cv	CV	CV	CV	
Female Students with Disabilities	CV	cv	CV	CV	cv	
Female Students without Disabilities	CV	cv	CV	CV	CV	
Female English Learner	CV	CV	CV	CV	CV	
Female Non-English Learner	cv	cv	cv	CV	CV	
Female English Learner with Disabilities	CV	cv	CV	CV	cv	
Female English Learner without Disabilities	CV	cv	CV	CV	CV	
Female Non-English Learner with Disabilities	CV	CV	CV	CV	cv	
Female Non-English Learner without Disabilities	CV	CV	CV	CV	cv	
Male	CV	cv	CV	CV	cv	
Male Students with Disabilities	CV	cv	CV	cv	CV	
Male Students without Disabilities	CV	CV	CV	cv	CV	
Male English Learner	CV	CV	CV	CV	cv	
Male Non-English Learner	CV	cv	CV	CV	cv	
Male English Learner with Disabilities	CV	cv	CV	cv	CV	
Male English Learner without Disabilities	CV	CV	CV	CV	cv	
Male Non-English Learner with Disabilities	CV	CV	CV	CV	cv	
Male Non-English Learner without Disabilities	CV	CV	CV	CV	cv	
African-American	CV	CV	CV	CV	CV	
African-American Students with Disabilities	CV	CV	CV	CV	CV	
African-American Students without Disabilities	CV	CV	CV	CV	cv	
African-American Non-English Learner	CV	CV	CV	CV	CV	
African-American Non-English Learner with Disabilities	CV	CV	CV	CV	CV	
African-American Non-English Learner without Disabilities	CV	CV	CV	CV		
African-American Female African-American Female with Disabilities	CV	CV		CV	CV	
	CV	CV	CV	CV	CV	
African-American Female without Disabilities African-American Female Non-English Learner	CV	CV	CV	CV	CV	
African-American Female Non-English Learner with Disabilities	CV	CV	CV	CV	CV	
African-American Female Non-English Learner without Disabilities	CV	CV	CV	CV	CV	
African-American Male African-American Male with Disabilities	CV	CV	CV	CV	CV	
African-American Male with Disabilities African-American Male without Disabilities	CV	CV	CV	CV	CV	
African-American Male Non-English Learner	CV	CV	CV	CV	CV	
	CV	CV	CV	CV	CV	
African-American Male Non-English Learner with Disabilities African-American Male Non-English Learner without Disabilities	CV	CV	CV	CV	CV	
Hispanic	CV	CV	CV	CV	CV	
Hispanic Students with Disabilities	CV	CV	CV	CV	CV	
Hispanic Students with Disabilities Hispanic Students without Disabilities	CV	CV	CV	CV	CV	
Hispanic English Learner	CV	CV	CV	CV	CV	
Hispanic Non-English Learner	CV	CV	CV	CV	CV	
Hispanic Roglish Learner with Disabilities	CV	CV	CV	CV	CV	
Hispanic English Learner with Disabilities Hispanic English Learner without Disabilities	CV	CV	CV	CV	CV	
Hispanic Non-English Learner with Disabilities	CV	CV	CV	CV	CV	
Hispanic Non-English Learner with Disabilities	CV	CV	CV	CV	CV	
Hispanic Female	CV	CV	CV	CV	CV	
riapanie i emaie	~ •	~ •	~ •	~ •	••	

			2019-2020		
Hispanic Female with Disabilities	cv	cv	cv	cv	CV
Hispanic Female without Disabilities	cv	cv	cv	CV	cv
Hispanic Female English Learner	cv	cv	cv	cv	cv
Hispanic Female Non-English Learner	cv	cv	cv	cv	cv
Hispanic Female English Learner with Disabilities	cv	cv	cv	cv	cv
Hispanic Female English Learner without Disabilities	cv	cv	cv	CV	cv
Hispanic Female Non-English Learner with Disabilities	cv	cv	cv	cv	cv
Hispanic Female Non-English Learner without Disabilities	cv	cv	CV	cv	cv
Hispanic Male	cv	cv	CV	CV	CV
Hispanic Male with Disabilities	cv	cv	cv	cv	CV
Hispanic Male without Disabilities	cv	cv	cv	cv	CV
Hispanic Male English Learner	CV	cv	CV	cv	CV
Hispanic Male Non-English Learner	cv	cv	CV	CV	CV
Hispanic Male English Learner with Disabilities	cv	cv	cv	cv	CV
Hispanic Male English Learner without Disabilities	cv	cv	cv	cv	cv
Hispanic Male Non-English Learner with Disabilities	CV	cv	CV	cv	CV
Hispanic Male Non-English Learner without Disabilities	cv	cv	CV	CV	CV
Caucasian	cv	cv	cv	cv	CV
Caucasian Students with Disabilities	cv	cv	cv	cv	cv
Caucasian Students without Disabilities	CV	cv	CV	cv	CV
Caucasian English Learner	CV	cv	CV	CV	CV
Caucasian Non-English Learner	cv	cv	cv	cv	cv
Caucasian English Learner with Disabilities	cv	cv	cv	cv	cv
Caucasian English Learner without Disabilities	cv	cv	cv	cv	cv
Caucasian Non-English Learner with Disabilities	CV	cv	CV	CV	CV
Caucasian Non-English Learner without Disabilities	cv	cv	cv	CV	CV
Caucasian Female	cv	cv	cv	cv	cv
Caucasian Female with Disabilities	cv	cv	cv	CV	CV
Caucasian Female without Disabilities	CV	CV	CV	CV	CV
Caucasian Female English Learner	cv	cv	cv	cv	cv
Caucasian Female Non-English Learner	cv	cv	cv	cv	cv
Caucasian Female English Learner with Disabilities	cv	cv	cv	CV	CV
Caucasian Female Non-English Learner with Disabilities	cv	CV	CV	CV	CV
Caucasian Female Non-English Learner without Disabilities	cv	cv	cv	cv	cv
Caucasian Male	cv	cv	cv	cv	cv
Caucasian Male with Disabilities	cv	cv	CV	CV	cv
Caucasian Male without Disabilities	cv	cv	CV	CV	CV
Caucasian Male English Learner	cv	cv	cv	cv	cv
Caucasian Male Non-English Learner	cv	cv	cv	cv	cv
Caucasian Male English Learner with Disabilities	cv	CV	cv	cv	cv
Caucasian Male English Learner without Disabilities	cv	cv	cv	CV	cv
Caucasian Male Non-English Learner with Disabilities	cv	cv	cv	cv	cv
Caucasian Male Non-English Learner without Disabilities	cv	cv	cv	CV	cv



MODULE: Crosstab - ACT Aspire

A Tested Name of Support Name of Support		2019-2020				
Students with Disabilities		% Tested	Need of	% Close	% Ready	% Exceeds
Students with Disabilities	All Grades English Language Arts (ELA)					
Students without Disabilities	All	cv	cv	cv	cv	CV
English Learner	Students with Disabilities	cv	cv	CV	CV	CV
Non-English Learner Students with Disabilities	Students without Disabilities	cv	cv		cv	CV
English Learner Students with Disabilities	English Learner					CV
English Learner Students without Disabilities						
Non-English Learner Students with Disabilities						
Non-English Learner Students without Disabilities						
Female CV						
Female Students with Disabilities						
Female Students without Disabilities						
Female English Learner						
Female Non-English Learner with Disabilities						
Female English Learner with Disabilities						
Female English Learner without Disabilities CV C						
Female Non-English Learner with Disabilities						
Female Non-English Learner without Disabilities						
Maile CV						
Male Students with Disabilities						
Maile Students without Disabilities						
Male English Learner						
Male Non-English Learner with Disabilities						
Male English Learner with Disabilities CV						
Male English Learner with Disabilities CV						
Male Non-English Learner with Disabilities CV CV<						
Male Non-English Learner without Disabilities CV						
African-American Students with Disabilities CV CV CV CV CV CV CV African-American Students without Disabilities CV	-					
African-American Students with Disabilities CV CV CV CV CV CV CV African-American Students without Disabilities CV CV CV CV CV CV CV CV African-American Non-English Learner CV African-American Non-English Learner with Disabilities CV African-American Non-English Learner without Disabilities CV African-American Pon-English Learner without Disabilities CV CV CV CV CV CV CV CV CV African-American Female with Disabilities CV C						
African-American Students without Disabilities CV CV CV CV CV CV CV African-American Non-English Learner CV C						
African-American Non-English Learner with Disabilities CV CV CV CV CV CV CV CV CV African-American Non-English Learner without Disabilities CV C						
African-American Non-English Learner with Disabilities CV CV CV CV CV CV CV African-American Non-English Learner without Disabilities CV African-American Female with Disabilities CV C						
African-American Non-English Learner without Disabilities CV CV CV CV CV CV CV CV African-American Female With Disabilities CV C						
African-American Female CV CV CV CV CV African-American Female with Disabilities CV CV CV CV CV African-American Female without Disabilities CV CV CV CV CV African-American Female Non-English Learner CV CV CV CV CV African-American Female Non-English Learner with Disabilities CV CV CV CV CV CV African-American Female Non-English Learner without Disabilities CV CV CV CV CV CV African-American Mele African-American Male CV CV CV CV CV CV African-American Male with Disabilities CV CV CV CV CV CV African-American Male without Disabilities CV CV CV CV CV CV African-American Male without Disabilities CV CV CV CV CV CV African-American Male Non-English Learner CV CV CV CV CV CV African-American Male Non-English Learner CV CV CV CV CV CV African-American Male Non-English Learner with Disabilities CV CV CV CV CV CV African-American Male Non-English Learner without Disabilities CV CV CV CV CV CV African-American Male Non-English Learner without Disabilities CV CV CV CV CV CV CV African-American Male Non-English Learner without Disabilities CV CV CV CV CV CV CV Hispanic CV CV CV CV CV CV Hispanic Students with Disabilities CV CV CV CV CV CV Hispanic Students without Disabilities CV CV CV CV CV CV Hispanic English Learner CV CV CV CV CV CV Hispanic Inglish Learner with Disabilities CV CV CV CV CV Hispanic English Learner with Disabilities CV CV CV CV CV Hispanic Non-English Learner with Disabilities CV CV CV CV CV Hispanic Non-English Learner with Disabilities CV CV CV CV CV Hispanic Non-English Learner with Disabilities CV CV CV CV CV Hispanic Non-English Learner with Disabilities CV CV CV CV CV Hispanic Non-English Learner without Disabilities CV CV CV CV CV Hispanic Non-English Learner without Disabilities CV CV CV CV CV Hispanic Non-English Learner without Disabilities CV CV CV CV CV Hispanic Non-English Learner without Disabilities CV CV CV CV CV CV Hispanic Non-English Learner without Disabilities CV CV CV CV CV CV						
African-American Female with Disabilities CV CV CV CV CV CV CV CV African-American Female without Disabilities CV African-American Female Non-English Learner with Disabilities CV C	·					
African-American Female without Disabilities CV CV CV CV CV CV African-American Female Non-English Learner CV CV CV CV CV CV African-American Female Non-English Learner with Disabilities CV CV CV CV CV CV African-American Female Non-English Learner without Disabilities CV CV CV CV CV CV African-American Male CV CV CV CV CV CV African-American Male with Disabilities CV CV CV CV CV CV African-American Male with Disabilities CV CV CV CV CV CV CV African-American Male Non-English Learner CV CV CV CV CV CV CV African-American Male Non-English Learner CV CV CV CV CV CV CV African-American Male Non-English Learner with Disabilities CV CV CV CV CV CV CV CV African-American Male Non-English Learner without Disabilities CV CV CV CV CV CV CV African-American Male Non-English Learner without Disabilities CV CV CV CV CV CV CV CV CV African-American Male Non-English Learner without Disabilities CV CV CV CV CV CV CV CV African-American Male Non-English Learner without Disabilities CV CV CV CV CV CV CV CV CV African-American Male Non-English Learner without Disabilities CV C						
African-American Female Non-English Learner with Disabilities CV CV CV CV CV CV CV CV CV African-American Female Non-English Learner without Disabilities CV C						
African-American Female Non-English Learner with Disabilities CV CV CV CV CV CV CV CV CV African-American Male Non-English Learner without Disabilities CV C						
African-American Female Non-English Learner without Disabilities CV CV CV CV CV CV CV African-American Male African-American Male with Disabilities CV C						
African-American Male CV CV CV CV CV African-American Male with Disabilities CV CV CV CV CV African-American Male without Disabilities CV CV CV CV CV African-American Male Non-English Learner CV CV CV CV CV African-American Male Non-English Learner with Disabilities CV CV CV CV CV African-American Male Non-English Learner without Disabilities CV CV CV CV CV African-American Male Non-English Learner without Disabilities CV CV CV CV CV African-American Male Non-English Learner without Disabilities CV CV CV CV CV African-American Male Non-English Learner without Disabilities CV CV CV CV CV CV Hispanic Students with Disabilities CV CV CV CV CV CV Hispanic Students without Disabilities CV CV CV CV CV CV Hispanic English Learner CV CV CV CV CV CV Hispanic Non-English Learner CV CV CV CV CV Hispanic English Learner with Disabilities CV CV CV CV CV Hispanic English Learner without Disabilities CV CV CV CV CV Hispanic Non-English Learner without Disabilities CV CV CV CV CV Hispanic Non-English Learner without Disabilities CV CV CV CV CV Hispanic Non-English Learner without Disabilities CV CV CV CV CV Hispanic Non-English Learner without Disabilities CV CV CV CV CV CV CV CV Hispanic Non-English Learner without Disabilities CV CV CV CV CV CV CV CV CV CV CV CV CV CV CV CV CV CV CV CV CV CV CV CV CV CV CV CV CV CV CV CV CV CV CV CV CV CV	3					
African-American Male with Disabilities CV CV CV CV CV CV African-American Male without Disabilities CV African-American Male Non-English Learner African-American Male Non-English Learner with Disabilities CV C	3					
African-American Male without Disabilities CV CV CV CV CV CV CV African-American Male Non-English Learner CV C						
African-American Male Non-English Learner CV CV CV CV CV African-American Male Non-English Learner with Disabilities CV C						
African-American Male Non-English Learner with Disabilities CV C						
African-American Male Non-English Learner without Disabilities CV C				CV		
Hispanic CV				CV		
Hispanic Students with Disabilities CV CV CV CV CV Hispanic Students without Disabilities CV CV CV CV CV Hispanic English Learner CV CV CV CV CV Hispanic Non-English Learner CV CV CV CV CV CV Hispanic English Learner with Disabilities CV CV CV CV CV Hispanic English Learner without Disabilities CV CV CV CV CV Hispanic Non-English Learner with Disabilities CV CV CV CV CV Hispanic Non-English Learner with Disabilities CV CV CV CV CV Hispanic Non-English Learner without Disabilities CV C						
Hispanic Students without Disabilities	•					
Hispanic English Learner CV CV CV CV Hispanic Non-English Learner CV CV CV CV CV Hispanic English Learner with Disabilities CV CV CV CV CV Hispanic Non-English Learner with Disabilities CV CV CV CV CV Hispanic Non-English Learner without Disabilities CV CV CV CV CV						
Hispanic Non-English Learner CV CV CV CV Hispanic English Learner with Disabilities CV CV CV CV Hispanic English Learner with Disabilities CV CV CV CV Hispanic Non-English Learner with Disabilities CV CV CV CV Hispanic Non-English Learner without Disabilities CV CV CV CV						
Hispanic English Learner with Disabilities CV						
Hispanic English Learner without Disabilities CV CV CV CV CV Hispanic Non-English Learner with Disabilities CV CV CV CV CV Hispanic Non-English Learner without Disabilities CV CV CV CV CV	- · ·					
Hispanic Non-English Learner with Disabilities CV CV CV CV CV Hispanic Non-English Learner without Disabilities CV CV CV CV CV						
Hispanic Non-English Learner without Disabilities CV CV CV CV CV						
	Hispanic Female	cv	cv	cv	cv	cv



			2019-20	20	
Hispanic Female with Disabilities	cv	cv	cv	cv	cv
Hispanic Female without Disabilities	CV	cv	cv	cv	CV
Hispanic Female English Learner	cv	cv	cv	cv	CV
Hispanic Female Non-English Learner	cv	cv	CV	CV	CV
Hispanic Female English Learner with Disabilities	cv	cv	cv	cv	CV
Hispanic Female English Learner without Disabilities	cv	cv	cv	cv	CV
Hispanic Female Non-English Learner with Disabilities	cv	cv	cv	cv	CV
Hispanic Female Non-English Learner without Disabilities	cv	cv	cv	CV	CV
Hispanic Male	CV	cv	CV	cv	CV
Hispanic Male with Disabilities	cv	cv	cv	cv	CV
Hispanic Male without Disabilities	cv	cv	cv	cv	CV
Hispanic Male English Learner	cv	cv	cv	cv	CV
Hispanic Male Non-English Learner	cv	cv	cv	cv	CV
Hispanic Male English Learner with Disabilities	cv	cv	cv	CV	CV
Hispanic Male English Learner without Disabilities	cv	cv	cv	CV	CV
Hispanic Male Non-English Learner with Disabilities	cv	cv	cv	cv	CV
Hispanic Male Non-English Learner without Disabilities	cv	cv	cv	cv	CV
Caucasian	cv	cv	cv	cv	CV
Caucasian Students with Disabilities	cv	cv	cv	cv	CV
Caucasian Students without Disabilities	cv	cv	cv	cv	CV
Caucasian English Learner	cv	cv	cv	cv	CV
Caucasian Non-English Learner	cv	cv	cv	cv	CV
Caucasian English Learner with Disabilities	cv	cv	cv	cv	CV
Caucasian English Learner without Disabilities	cv	cv	cv	cv	CV
Caucasian Non-English Learner with Disabilities	cv	cv	cv	cv	CV
Caucasian Non-English Learner without Disabilities	cv	cv	cv	cv	CV
Caucasian Female	cv	cv	cv	CV	CV
Caucasian Female with Disabilities	cv	cv	CV	cv	CV
Caucasian Female without Disabilities	cv	cv	cv	cv	CV
Caucasian Female English Learner	cv	cv	cv	cv	CV
Caucasian Female Non-English Learner	cv	cv	cv	CV	CV
Caucasian Female English Learner with Disabilities	cv	cv	CV	CV	CV
Caucasian Female Non-English Learner with Disabilities	cv	cv	CV	cv	CV
Caucasian Female Non-English Learner without Disabilities	cv	cv	cv	cv	CV
Caucasian Male	cv	cv	cv	CV	CV
Caucasian Male with Disabilities	cv	cv	CV	CV	CV
Caucasian Male without Disabilities	CV	cv	cv	cv	CV
Caucasian Male English Learner	cv	cv	cv	cv	cv
Caucasian Male Non-English Learner	cv	cv	cv	cv	cv
Caucasian Male English Learner with Disabilities	cv	cv	cv	cv	cv
Caucasian Male English Learner without Disabilities	cv	cv	cv	CV	cv
Caucasian Male Non-English Learner with Disabilities	cv	cv	cv	cv	cv
Caucasian Male Non-English Learner without Disabilities	cv	cv	cv	cv	cv



MODULE: Crosstab - ACT Aspire

	2019-2020				
	% Tested	% In Need of Support	% Close	% Ready	% Exceeds
All Grades Mathematics					
All	cv	cv	cv	cv	CV
Students with Disabilities	cv	cv	CV	CV	CV
Students without Disabilities	cv	cv	cv	cv	CV
English Learner	cv	cv	cv	CV	CV
Non-English Learner	cv	cv	cv	cv	CV
English Learner Students with Disabilities	CV	cv	cv	cv	CV
English Learner Students without Disabilities	cv	cv	cv	cv	CV
Non-English Learner Students with Disabilities	cv	cv	cv	cv	cv
Non-English Learner Students without Disabilities	cv	cv	cv	cv	cv
Female	CV	CV	CV	CV	CV
Female Students with Disabilities	CV	CV	CV	CV	CV
Female Students without Disabilities	CV	CV	CV	CV	CV
Female English Learner	CV	CV	CV	CV	cv
Female Non-English Learner	CV	CV	CV	CV	CV
Female English Learner with Disabilities	CV	CV	CV	CV	cv
Female English Learner without Disabilities	CV	CV	CV	CV	CV
Female Non-English Learner with Disabilities	CV	CV	CV	CV	CV
Female Non-English Learner without Disabilities	CV	CV	CV	CV	CV
Male	CV	CV	CV	CV	cv
Male Students with Disabilities	CV	CV	CV	CV	cv
Male Students without Disabilities	CV	CV	CV	CV	CV
Male English Learner	CV	CV	CV	CV	CV
Male Non-English Learner	CV	CV	CV	CV	CV
Male English Learner with Disabilities	CV	CV	CV	CV	cv
Male English Learner without Disabilities	CV	CV	CV	CV	CV
Male Non-English Learner with Disabilities	CV	CV	CV	CV	cv
Male Non-English Learner without Disabilities	CV	CV	CV	CV	CV
African-American	CV	CV	CV	CV	CV
African-American Students with Disabilities African-American Students without Disabilities	CV	CV	CV	CV	CV
African-American Non-English Learner	CV	CV	CV	CV	CV
			CV		
African-American Non-English Learner with Disabilities	CV	CV	CV	CV	CV
African-American Non-English Learner without Disabilities African-American Female	CV	CV	CV	CV	CV
African-American Female with Disabilities		CV	CV	CV	CV
	cv	CV	CV	CV	CV
African-American Female without Disabilities African-American Female Non-English Learner	CV	CV	CV	CV	CV
African-American Female Non-English Learner with Disabilities	CV	CV	CV	CV	CV
African-American Female Non-English Learner with Disabilities African-American Female Non-English Learner without Disabilities	CV	CV	CV	CV	CV
African-American Male	CV	CV	CV	CV	CV
African-American Male with Disabilities	CV	CV	CV	CV	CV
African-American Male without Disabilities	cv	cv	CV	CV	CV
African-American Male Non-English Learner	CV	CV	CV	CV	CV
African-American Male Non-English Learner with Disabilities	CV	CV	CV	CV	CV
African-American Male Non-English Learner without Disabilities	CV	CV	CV	CV	CV
Hispanic	CV	CV	CV	CV	CV
Hispanic Students with Disabilities	CV	CV	CV	CV	CV
Hispanic Students With Disabilities	CV	cv	cv	cv	cv
Hispanic English Learner	CV	cv	CV	CV	cv
Hispanic Non-English Learner	cv	cv	cv	cv	cv
Hispanic English Learner with Disabilities	cv	CV	cv	CV	CV
Hispanic English Learner without Disabilities	cv	cv	cv	cv	cv
Hispanic Non-English Learner with Disabilities	cv	cv	cv	cv	cv
Hispanic Non-English Learner without Disabilities	cv	cv	cv	CV	cv
Hispanic Female	cv	cv	cv	cv	cv



			2019-20	20	
Hispanic Female with Disabilities	cv	cv	cv	cv	cv
Hispanic Female without Disabilities	cv	cv	cv	CV	CV
Hispanic Female English Learner	cv	cv	cv	cv	CV
Hispanic Female Non-English Learner	cv	cv	cv	cv	CV
Hispanic Female English Learner with Disabilities	cv	cv	cv	cv	cv
Hispanic Female English Learner without Disabilities	cv	cv	cv	cv	cv
Hispanic Female Non-English Learner with Disabilities	cv	cv	cv	cv	cv
Hispanic Female Non-English Learner without Disabilities	cv	cv	cv	cv	cv
Hispanic Male	cv	cv	CV	cv	cv
Hispanic Male with Disabilities	cv	cv	cv	cv	cv
Hispanic Male without Disabilities	cv	cv	cv	cv	cv
Hispanic Male English Learner	cv	cv	cv	cv	cv
Hispanic Male Non-English Learner	cv	cv	CV	cv	CV
Hispanic Male English Learner with Disabilities	cv	cv	cv	cv	cv
Hispanic Male English Learner without Disabilities	cv	cv	cv	cv	cv
Hispanic Male Non-English Learner with Disabilities	cv	cv	cv	cv	cv
Hispanic Male Non-English Learner without Disabilities	CV	cv	cv	CV	CV
Caucasian	cv	cv	cv	cv	cv
Caucasian Students with Disabilities	CV	cv	cv	cv	CV
Caucasian Students without Disabilities	cv	cv	cv	cv	cv
Caucasian English Learner	CV	cv	cv	cv	CV
Caucasian Non-English Learner	cv	cv	cv	cv	cv
Caucasian English Learner with Disabilities	cv	cv	cv	cv	cv
Caucasian English Learner without Disabilities	cv	cv	cv	cv	cv
Caucasian Non-English Learner with Disabilities	cv	cv	CV	cv	CV
Caucasian Non-English Learner without Disabilities	CV	cv	cv	CV	CV
Caucasian Female	cv	cv	CV	cv	CV
Caucasian Female with Disabilities	cv	cv	cv	cv	cv
Caucasian Female without Disabilities	cv	cv	CV	cv	CV
Caucasian Female English Learner	cv	cv	cv	cv	CV
Caucasian Female Non-English Learner	cv	cv	CV	cv	CV
Caucasian Female English Learner with Disabilities	cv	cv	CV	cv	CV
Caucasian Female Non-English Learner with Disabilities	cv	cv	cv	cv	CV
Caucasian Female Non-English Learner without Disabilities	cv	cv	cv	cv	CV
Caucasian Male	cv	cv	cv	cv	cv
Caucasian Male with Disabilities	cv	cv	cv	cv	CV
Caucasian Male without Disabilities	CV	cv	cv	cv	CV
Caucasian Male English Learner	cv	cv	cv	cv	CV
Caucasian Male Non-English Learner	CV	cv	cv	cv	CV
Caucasian Male English Learner with Disabilities	CV	cv	cv	cv	CV
Caucasian Male English Learner without Disabilities	CV	cv	cv	cv	CV
Caucasian Male Non-English Learner with Disabilities	CV	cv	cv	cv	CV
Caucasian Male Non-English Learner without Disabilities	cv	cv	cv	cv	cv



MODULE: Crosstab - ACT Aspire

	2019-2020				
	% Tested	% In Need of Support	% Close	% Ready	% Exceeds
All Grades Science					
All	cv	cv	cv	cv	cv
Students with Disabilities	cv	CV	CV	CV	CV
Students without Disabilities	CV	cv	CV	cv	cv
English Learner	cv	cv	cv	cv	cv
Non-English Learner	CV	cv	cv	cv	CV
English Learner Students with Disabilities	cv	cv	cv	cv	CV
English Learner Students without Disabilities	cv	cv	cv	cv	CV
Non-English Learner Students with Disabilities	cv	cv	cv	cv	cv
Non-English Learner Students without Disabilities	cv	cv	cv	cv	CV
Female	cv	cv	cv	CV	CV
Female Students with Disabilities	cv	cv	cv	cv	cv
Female Students without Disabilities	cv	cv	cv	cv	cv
Female English Learner	CV	cv	cv	cv	CV
Female Non-English Learner	cv	cv	cv	cv	CV
Female English Learner with Disabilities	cv	cv	cv	cv	cv
Female English Learner without Disabilities	cv	cv	cv	cv	cv
Female Non-English Learner with Disabilities	CV	cv	cv	cv	CV
Female Non-English Learner without Disabilities	cv	cv	cv	cv	CV
Male	cv	cv	cv	cv	cv
Male Students with Disabilities	cv	cv	cv	cv	CV
Male Students without Disabilities	CV	cv	cv	cv	CV
Male English Learner	cv	cv	cv	cv	CV
Male Non-English Learner	cv	cv	cv	cv	cv
Male English Learner with Disabilities	cv	cv	cv	cv	cv
Male English Learner without Disabilities	CV	cv	cv	cv	CV
Male Non-English Learner with Disabilities	CV	cv	cv	cv	CV
Male Non-English Learner without Disabilities	CV	CV	CV	CV	CV
African-American	CV	cv	CV	CV	CV
African-American Students with Disabilities	CV	CV	CV	CV	CV
African-American Students without Disabilities	cv	CV	CV	CV	CV
African-American Non-English Learner	CV	CV	CV	CV	CV
African-American Non-English Learner with Disabilities	cv	CV	CV	CV	CV
African-American Non-English Learner without Disabilities	CV	CV	CV	CV	CV
African-American Female	cv	cv	CV	CV	CV
African-American Female with Disabilities	cv	CV	CV	CV	CV
African-American Female without Disabilities	CV	CV	CV	CV	CV
African-American Female Non-English Learner	CV	CV	CV	CV	CV
African-American Female Non-English Learner with Disabilities	CV	CV	CV	CV	CV
African-American Female Non-English Learner without Disabilities	CV CV	CV	CV CV	CV	CV
African-American Male African-American Male with Disabilities	CV	CV	CV	CV	CV
African-American Male without Disabilities	cv	cv	cv	CV	CV
African-American Male Non-English Learner	CV				
African-American Male Non-English Learner with Disabilities African-American Male Non-English Learner without Disabilities	CV	CV CV	cv	CV	CV
	CV	CV	CV	CV	CV
Hispanic Hispanic Students with Disabilities	CV	CV	CV	CV	CV
Hispanic Students with Disabilities Hispanic Students without Disabilities	CV	CV	CV	CV	CV
Hispanic Students without Disabilities Hispanic English Learner	CV	CV	CV	CV	CV
Hispanic English Learner Hispanic Non-English Learner	CV	CV	CV	CV	CV
Hispanic Roalish Learner with Disabilities	CV	CV	CV	CV	CV
Hispanic English Learner with Disabilities Hispanic English Learner without Disabilities	CV	CV	CV	CV	CV
Hispanic Non-English Learner with Disabilities	CV	CV	CV	CV	CV
Hispanic Non-English Learner without Disabilities	CV	CV	CV	CV	CV
Hispanic Female	CV	CV	CV	CV	CV
· insperie · critate	- •		- 1		

			2019-20		
Hispanic Female with Disabilities	cv	cv	cv	CV	cv
Hispanic Female without Disabilities	cv	cv	cv	cv	CV
Hispanic Female English Learner	cv	cv	cv	cv	CV
Hispanic Female Non-English Learner	cv	cv	cv	cv	CV
Hispanic Female English Learner with Disabilities	cv	cv	cv	cv	cv
Hispanic Female English Learner without Disabilities	cv	cv	cv	cv	cv
Hispanic Female Non-English Learner with Disabilities	cv	cv	cv	cv	CV
Hispanic Female Non-English Learner without Disabilities	cv	cv	cv	cv	CV
Hispanic Male	cv	cv	cv	cv	CV
Hispanic Male with Disabilities	cv	cv	cv	cv	CV
Hispanic Male without Disabilities	cv	cv	cv	cv	CV
Hispanic Male English Learner	cv	cv	cv	cv	CV
Hispanic Male Non-English Learner	cv	cv	cv	cv	CV
Hispanic Male English Learner with Disabilities	cv	cv	cv	cv	CV
Hispanic Male English Learner without Disabilities	cv	cv	cv	cv	cv
Hispanic Male Non-English Learner with Disabilities	cv	cv	cv	cv	CV
Hispanic Male Non-English Learner without Disabilities	cv	cv	cv	cv	CV
Caucasian	cv	cv	cv	cv	cv
Caucasian Students with Disabilities	cv	cv	cv	cv	CV
Caucasian Students without Disabilities	cv	cv	cv	cv	CV
Caucasian English Learner	cv	cv	cv	cv	CV
Caucasian Non-English Learner	cv	cv	cv	cv	CV
Caucasian English Learner with Disabilities	cv	cv	cv	cv	cv
Caucasian English Learner without Disabilities	cv	cv	cv	cv	cv
Caucasian Non-English Learner with Disabilities	cv	cv	cv	cv	CV
Caucasian Non-English Learner without Disabilities	cv	cv	cv	cv	cv
Caucasian Female	cv	cv	cv	cv	cv
Caucasian Female with Disabilities	cv	cv	cv	cv	cv
Caucasian Female without Disabilities	cv	cv	cv	cv	CV
Caucasian Female English Learner	cv	cv	cv	cv	cv
Caucasian Female Non-English Learner	cv	cv	cv	cv	cv
Caucasian Female English Learner with Disabilities	cv	cv	cv	cv	cv
Caucasian Female Non-English Learner with Disabilities	cv	cv	CV	cv	CV
Caucasian Female Non-English Learner without Disabilities	cv	cv	cv	cv	cv
Caucasian Male	cv	cv	cv	cv	cv
Caucasian Male with Disabilities	cv	cv	cv	cv	CV
Caucasian Male without Disabilities	cv	cv	CV	cv	CV
Caucasian Male English Learner	cv	cv	cv	cv	CV
Caucasian Male Non-English Learner	cv	cv	cv	cv	cv
Caucasian Male English Learner with Disabilities	cv	cv	cv	cv	cv
Caucasian Male English Learner without Disabilities	cv	cv	CV	cv	CV
Caucasian Male Non-English Learner with Disabilities	cv	cv	cv	cv	CV
Caucasian Male Non-English Learner without Disabilities	cv	cv	cv	cv	cv



MODULE: Crosstab - Graduation Rates

	2019-2020
Four Year Graduation Rates	
All	>95%
Students with Disabilities	93.33 %
Students without Disabilities	>95%
English Learner	N<10
Non-English Learner	>95%
English Learner Students without Disabilities	N<10
Non-English Learner Students with Disabilities	93.33 %
Non-English Learner Students without Disabilities	>95%
Female	>95%
Female Students with Disabilities	N<10
Female Students without Disabilities	>95%
Female English Learner	N<10
Female Non-English Learner	>95%
Female English Learner without Disabilities	N<10
Female Non-English Learner with Disabilities	N<10
Female Non-English Learner without Disabilities	>95%
Male	>95%
Male Students with Disabilities	92.31 %
Male Students without Disabilities	>95%
Male English Learner	N<10
Male Non-English Learner	>95%
Male English Learner without Disabilities	N<10
Male Non-English Learner with Disabilities	92.31 %
Male Non-English Learner without Disabilities	>95%
African-American	73570
African-American Students with Disabilities	
African-American Students without Disabilities	
African-American Non-English Learner	
African-American Non-English Learner with Disabilities	
African-American Non-English Learner with Disabilities	
African-American Female	
African-American Female with Disabilities	
African-American Female Non-English Learner	
African-American Female Non-English Learner with Disabilities	
African-American Male	
African-American Male without Disabilities	
African-American Male Non-English Learner	
-	
African-American Male Non-English Learner without Disabilities Hispanic	N<10
Hispanic Students with Disabilities	N<10
Hispanic Students with Disabilities	N<10
Hispanic Students without disabilities	N<10
Hispanic Non-English Learner	N<10
Hispanic Roll-English Learner without Disabilities	N<10 N<10
	N<10
Hispanic Non-English Learner with Disabilities Hispanic Non-English Learner without Disabilities	N<10
Hispanic Female Hispanic Female	N<10 N<10
•	N<10
Hispanic Female with Disabilities Hispanic Female without Disabilities	N<10
•	
Hispanic Female English Learner	N<10
Hispanic Female Non-English Learner	N<10
Hispanic Female English Learner without Disabilities	N<10
Hispanic Female Non-English Learner with Disabilities	
Hispanic Female Non-English Learner without Disabilities	N<10
Hispanic Male	N<10
Hispanic Male with Disabilities	
Hispanic Male without Disabilities	N<10
Hispanic Male English Learner	N<10



	2019-2020
Hispanic Male Non-English Learner	N<10
Hispanic Male English Learner without Disabilities	N<10
Hispanic Male Non-English Learner with Disabilities	
Hispanic Male Non-English Learner without Disabilities	N<10
Caucasian	>95%
Caucasian Students with Disabilities	93.33 %
Caucasian Students without Disabilities	>95%
Caucasian English Learner	
Caucasian Non-English Learner	>95%
Caucasian English Learner without Disabilities	
Caucasian Non-English Learner with Disabilities	93.33 %
Caucasian Non-English Learner without Disabilities	>95%
Caucasian Female	>95%
Caucasian Female with Disabilities	N<10
Caucasian Female without Disabilities	>95%
Caucasian Female Non-English Learner	>95%
Caucasian Female Non-English Learner with Disabilities	N<10
Caucasian Female Non-English Learner without Disabilities	>95%
Caucasian Male	>95%
Caucasian Male with Disabilities	92.31 %
Caucasian Male without Disabilities	>95%
Caucasian Male English Learner	
Caucasian Male Non-English Learner	>95%
Caucasian Male English Learner without Disabilities	
Caucasian Male Non-English Learner with Disabilities	92.31 %
Caucasian Male Non-English Learner without Disabilities	>95%



MODULE: Crosstab - Graduation Rates

	2019-2020
Five Year Graduation Rates	
All	>95%
Students with Disabilities	>95%
Students without Disabilities	>95%
English Learner	N<10
Non-English Learner	>95%
English Learner Students with Disabilities	
English Learner Students without Disabilities	N<10
Non-English Learner Students with Disabilities	>95%
Non-English Learner Students without Disabilities	>95%
Female	>95%
Female Students with Disabilities	N<10
Female Students without Disabilities	>95%
Female English Learner	N<10
Female Non-English Learner	>95%
Female English Learner with Disabilities	N<10
Female English Learner without Disabilities Female Non-English Learner with Disabilities	N<10 N<10
Female Non-English Learner without Disabilities	>95%
Male	>95%
Male Students with Disabilities	N<10
Male Students with Disabilities Male Students without Disabilities	>95%
Male English Learner	N<10
Male Non-English Learner	>95%
Male English Learner with Disabilities	
Male English Learner without Disabilities	N<10
Male Non-English Learner with Disabilities	N<10
Male Non-English Learner without Disabilities	>95%
African-American	N<10
African-American Students with Disabilities	N<10
African-American Students without Disabilities	N<10
African-American Non-English Learner	N<10
African-American Non-English Learner with Disabilities	N<10
African-American Non-English Learner without Disabilities	N<10
African-American Female	N<10
African-American Female with Disabilities	N<10
African-American Female without Disabilities	
African-American Female Non-English Learner	N<10
African-American Female Non-English Learner with Disabilities	N<10
African-American Female Non-English Learner without Disabilities	
African-American Male	N<10
African-American Male without Disabilities	N<10
African-American Male Non-English Learner	N<10
African-American Male Non-English Learner without Disabilities	N<10
Hispanic	N<10
Hispanic Students with Disabilities	
Hispanic Students without Disabilities	N<10
Hispanic English Learner	N<10
Hispanic Non-English Learner	N<10
Hispanic English Learner with Disabilities Hispanic English Learner without Disabilities	N<10
Hispanic English Learner without Disabilities Hispanic Non-English Learner with Disabilities	14<10
Hispanic Non-English Learner with Disabilities Hispanic Non-English Learner without Disabilities	N<10
Hispanic Female	N<10
Hispanic Female with Disabilities	14-10
Hispanic Female with Disabilities	N<10
Hispanic Female English Learner	N<10
Hispanic Female Non-English Learner	N<10
Hispanic Female English Learner with Disabilities	
•	



	2019-2020
Hispanic Female English Learner without Disabilities	N<10
Hispanic Female Non-English Learner with Disabilities	
Hispanic Female Non-English Learner without Disabilities	N<10
Hispanic Male	N<10
Hispanic Male with Disabilities	
Hispanic Male without Disabilities	N<10
Hispanic Male English Learner	
Hispanic Male Non-English Learner	N<10
Hispanic Male English Learner with Disabilities	
Hispanic Male English Learner without Disabilities	
Hispanic Male Non-English Learner with Disabilities	
Hispanic Male Non-English Learner without Disabilities	N<10
Caucasian	>95%
Caucasian Students with Disabilities	N<10
Caucasian Students without Disabilities	>95%
Caucasian English Learner	N<10
Caucasian Non-English Learner	>95%
Caucasian English Learner without Disabilities	N<10
Caucasian Non-English Learner with Disabilities	N<10
Caucasian Non-English Learner without Disabilities	>95%
Caucasian Female	>95%
Caucasian Female with Disabilities	N<10
Caucasian Female without Disabilities	>95%
Caucasian Female Non-English Learner	>95%
Caucasian Female Non-English Learner with Disabilities	N<10
Caucasian Female Non-English Learner without Disabilities	>95%
Caucasian Male	>95%
Caucasian Male with Disabilities	N<10
Caucasian Male without Disabilities	>95%
Caucasian Male English Learner	N<10
Caucasian Male Non-English Learner	>95%
Caucasian Male English Learner without Disabilities	N<10
Caucasian Male Non-English Learner with Disabilities	N<10
Caucasian Male Non-English Learner without Disabilities	>95%



MODULE: Crosstab - Growth

	2019-2020						
	Mean Math VAS	Mean ELA VAS	Mean Content VAS	Mean Science VAS	Mean ELP VAS	Mean Content w/ELP VAS	
Kindergarten							
All	cv	cv	cv	cv	CV	cv	
Students with Disabilities	cv	cv	cv	cv	cv	cv	
Students without Disabilities	cv	cv	cv	cv	cv	cv	
English Learner	cv	cv	cv	cv	cv	cv	
Non-English Learner	cv	CV	cv	cv	cv	cv	
English Learner Students with Disabilities	cv	cv	cv	cv	cv	cv	
English Learner Students without Disabilities	cv	cv	cv	cv	CV	cv	
Non-English Learner Students with Disabilities	cv	cv	cv	cv	cv	cv	
Non-English Learner Students without Disabilities	cv	CV	cv	cv	cv	cv	
Female	cv	cv	cv	cv	cv	cv	
Female Students with Disabilities	CV	cv	cv	cv	cv	cv	
Female Students without Disabilities	cv	cv	cv	cv	cv	cv	
Female English Learner	CV	cv	CV	cv	CV	CV	
Female Non-English Learner	cv	cv	cv	CV	CV	cv	
Female English Learner with Disabilities	cv	cv	cv	CV	CV	cv	
Female English Learner without Disabilities	CV	CV	cv	cv	CV	CV	
Female Non-English Learner with Disabilities	CV	CV	cv	cv	CV	CV	
Female Non-English Learner without Disabilities	cv	cv	cv	cv	cv	cv	
Male	cv	cv	cv	cv	cv	cv	
Male Students with Disabilities	cv	cv	cv	cv	cv	cv	
Male Students without Disabilities	CV	cv	cv	cv	cv	CV	
Male English Learner	cv	cv	cv	cv	cv	cv	
Male Non-English Learner	cv	cv	cv	cv	cv	cv	
Male English Learner with Disabilities	cv	CV	cv	cv	CV	CV	
Male English Learner without Disabilities	CV	CV	cv	cv	cv	CV	
Male Non-English Learner with Disabilities	cv	cv	cv	cv	cv	cv	
Male Non-English Learner without Disabilities	cv	cv	cv	cv	cv	cv	
African-American	cv	CV	cv	cv	CV	CV	
African-American Students with Disabilities	CV	CV	cv	cv	cv	CV	
African-American Students without Disabilities	CV	cv	cv	cv	CV	CV	
African-American Non-English Learner	CV	cv	cv	cv	CV	CV	
African-American Non-English Learner with Disabilities	CV	CV	cv	cv	cv	CV	
African-American Non-English Learner without Disabilities	CV	cv	cv	CV	CV	CV	
African-American Female	cv	cv	cv	cv	cv	cv	
African-American Female with Disabilities	CV	cv	cv	CV	CV	cv	
African-American Female without Disabilities	CV	CV	cv	CV	CV	CV	
African-American Female Non-English Learner	cv	cv	cv	CV	CV	cv	
African-American Female Non-English Learner with Disabilities	CV	CV	CV	CV	CV	CV	
African-American Female Non-English Learner without Disabilities	CV	cv	cv	CV	CV	cv	
African-American Male	cv	cv	cv	cv	cv	cv	
African-American Male with Disabilities	cv	cv	cv	cv	CV	cv	
African-American Male without Disabilities	cv	cv	cv	cv	cv	cv	
African-American Male Non-English Learner	cv	cv	cv	cv	cv	cv	
African-American Male Non-English Learner with Disabilities	CV	cv	cv	cv	cv	cv	
African-American Male Non-English Learner without Disabilities	CV	cv	cv	CV	CV	CV	
Hispanic	CV	CV	CV	cv	CV	CV	
Hispanic Students with Disabilities	cv	cv	cv	CV	cv	cv	
Hispanic Students with Disabilities	CV	CV	CV	CV	CV	CV	
Hispanic English Learner	CV	CV	CV	CV	CV	CV	
Hispanic Non-English Learner	CV	CV	CV	CV	CV	CV	
Hispanic English Learner with Disabilities	CV	CV	CV	CV	CV	CV	
Hispanic English Learner with Disabilities	CV	CV	CV	CV	CV	CV	
Hispanic Non-English Learner with Disabilities	CV	CV	CV	CV	CV	CV	
Hispanic Non-English Learner with Disabilities	cv	cv	cv	CV	CV	cv	

		2019-2020					
Hispanic Female	C	V	cv	cv	cv	cv	cv
Hispanic Female with Disabilities	C	٧	cv	cv	cv	CV	cv
Hispanic Female without Disabilities	C	٧	cv	cv	cv	CV	cv
Hispanic Female English Learner	C	٧	cv	cv	cv	cv	cv
Hispanic Female Non-English Learner	C	٧	cv	cv	cv	cv	cv
Hispanic Female English Learner with Disabilities	C	٧	cv	cv	cv	cv	CV
Hispanic Female English Learner without Disabilities	C	٧	cv	cv	cv	cv	cv
Hispanic Female Non-English Learner with Disabilities	C	٧	cv	cv	cv	CV	cv
Hispanic Female Non-English Learner without Disabilities	C	٧	CV	cv	cv	cv	cv
Hispanic Male	C	٧	cv	cv	cv	cv	cv
Hispanic Male with Disabilities	C	٧	cv	cv	cv	cv	cv
Hispanic Male without Disabilities	C	٧	cv	cv	cv	cv	cv
Hispanic Male English Learner	C	٧	cv	cv	cv	cv	cv
Hispanic Male Non-English Learner	C	٧	cv	cv	cv	cv	cv
Hispanic Male English Learner with Disabilities	C	٧	cv	cv	cv	CV	cv
Hispanic Male English Learner without Disabilities	C	٧	cv	cv	cv	cv	cv
Hispanic Male Non-English Learner with Disabilities	C	٧	cv	cv	cv	cv	cv
Hispanic Male Non-English Learner without Disabilities	C	٧	cv	cv	cv	cv	cv
Caucasian	C	٧	cv	cv	cv	cv	cv
Caucasian Students with Disabilities	C	٧	cv	cv	cv	cv	cv
Caucasian Students without Disabilities	C	٧	cv	cv	cv	cv	cv
Caucasian English Learner	C	٧	cv	cv	cv	cv	cv
Caucasian Non-English Learner	C	٧	cv	cv	cv	CV	cv
Caucasian English Learner with Disabilities	C	٧	CV	cv	cv	cv	cv
Caucasian English Learner without Disabilities	C	٧	cv	cv	cv	cv	cv
Caucasian Non-English Learner with Disabilities	C	٧	cv	cv	cv	cv	cv
Caucasian Non-English Learner without Disabilities	C	٧	cv	cv	cv	CV	cv
Caucasian Female	C	٧	CV	cv	cv	cv	cv
Caucasian Female with Disabilities	C	٧	CV	cv	cv	cv	cv
Caucasian Female without Disabilities	C	٧	cv	cv	cv	cv	cv
Caucasian Female English Learner	C	٧	cv	cv	cv	CV	cv
Caucasian Female Non-English Learner	С	V	cv	CV	cv	cv	cv
Caucasian Female English Learner with Disabilities	C	٧	CV	cv	cv	cv	cv
Caucasian Female Non-English Learner with Disabilities	C	٧	cv	cv	cv	cv	cv
Caucasian Female Non-English Learner without Disabilities	C	٧	cv	cv	cv	CV	cv
Caucasian Male	С	V	cv	CV	cv	cv	cv
Caucasian Male with Disabilities	С	٧	CV	cv	cv	cv	cv
Caucasian Male without Disabilities	C	V	cv	cv	cv	cv	cv
Caucasian Male English Learner	C	V	cv	cv	cv	cv	cv
Caucasian Male Non-English Learner	C	٧	cv	cv	cv	cv	cv
Caucasian Male English Learner with Disabilities	C	V	cv	cv	CV	CV	cv
Caucasian Male English Learner without Disabilities	C	٧	cv	cv	cv	cv	cv
Caucasian Male Non-English Learner with Disabilities	С	٧	cv	cv	cv	cv	cv
Caucasian Male Non-English Learner without Disabilities	C	٧	CV	CV	cv	cv	CV
		Mean		Mean	Mean	Mann	Mean

	Mean Math VAS	Mean ELA VAS	Mean Content VAS	Mean Science VAS	Mean ELP VAS	Content W/ELP VAS
Grade 1						
All	cv	cv	cv	cv	cv	cv
Students with Disabilities	cv	cv	cv	cv	cv	cv
Students without Disabilities	cv	cv	cv	CV	cv	CV
English Learner	cv	cv	cv	CV	cv	cv
Non-English Learner	cv	cv	cv	cv	cv	cv
English Learner Students with Disabilities	cv	cv	cv	cv	cv	cv
English Learner Students without Disabilities	cv	cv	cv	CV	cv	CV
Non-English Learner Students with Disabilities	cv	cv	cv	CV	cv	cv
Non-English Learner Students without Disabilities	cv	cv	cv	cv	cv	cv
Female	cv	cv	cv	cv	cv	cv
Female Students with Disabilities	cv	CV	cv	CV	cv	CV
Female Students without Disabilities	cv	cv	cv	cv	cv	cv
Female English Learner	CV	CV	CV	CV	CV	CV

			,	019-2020		
			4			
emale Non-English Learner	cv	cv	cv	cv	cv	cv
emale English Learner with Disabilities	cv	cv	cv	cv	cv	cv
emale English Learner without Disabilities	cv	cv	cv	cv	cv	cv
emale Non-English Learner with Disabilities	cv	cv	cv	cv	cv	cv
emale Non-English Learner without Disabilities	cv	cv	cv	cv	cv	cv
fale	CV	cv	cv	CV	cv	cv
fale Students with Disabilities	cv	cv	cv	cv	cv	cv
fale Students without Disabilities	cv	cv	cv	cv	cv	cv
fale English Learner	cv	cv	cv	CV	CV	cv
fale Non-English Learner	cv	cv	cv	cv	cv	cv
fale English Learner with Disabilities	CV	cv	cv	cv	cv	cv
fale English Learner without Disabilities	cv	cv	cv	cv	cv	cv
Male Non-English Learner with Disabilities	cv	cv	cv	cv	cv	cv
Male Non-English Learner without Disabilities	cv	cv	cv	cv	cv	cv
frican-American	cv	cv	cv	cv	cv	cv
frican-American Students with Disabilities	CV	CV	CV	CV	CV	cv
	CV	CV	CV	CV	CV	CV
frican-American Students without Disabilities						
frican-American Non-English Learner	CV	CV	CV	CV	CV	CV
frican-American Non-English Learner with Disabilities	cv	CV	CV	CV	CV	CV
frican-American Non-English Learner without Disabilities	cv	CV	CV	CV	CV	CV
frican-American Female	cv	cv	cv	CV	CV	CV
frican-American Female with Disabilities	cv	cv	cv	cv	CV	cv
frican-American Female without Disabilities	cv	cv	cv	cv	cv	cv
frican-American Female Non-English Learner	cv	cv	cv	cv	cv	cv
frican-American Female Non-English Learner with Disabilities	cv	cv	cv	cv	cv	cv
frican-American Female Non-English Learner without Disabilities	cv	cv	cv	cv	cv	cv
frican-American Male	cv	cv	cv	cv	cv	cv
frican-American Male with Disabilities	cv	cv	cv	cv	cv	cv
frican-American Male without Disabilities	cv	cv	cv	cv	cv	cv
frican-American Male Non-English Learner	cv	cv	cv	cv	cv	cv
frican-American Male Non-English Learner with Disabilities	cv	cv	cv	cv	cv	cv
frican-American Male Non-English Learner without Disabilities	cv	cv	cv	cv	cv	cv
ispanic	cv	cv	cv	cv	cv	cv
lispanic Students with Disabilities	cv	cv	cv	cv	cv	cv
ispanic Students without Disabilities	cv	cv	cv	cv	cv	cv
ispanic English Leamer	CV	CV	cv	CV	CV	CV
lispanic Non-English Learner	cv	cv	cv	cv	cv	cv
ispanic English Learner with Disabilities	cv	cv	cv	cv	cv	cv
ispanic English Learner without Disabilities	cv	cv	cv	cv	cv	cv
ispanic Non-English Learner with Disabilities	CV	CV	CV	CV	CV	cv
ispanic Non-English Learner with Disabilities	CV	CV	CV	CV	CV	CV
·						
ispanic Female	cv	CV	cv	CV	CV	CV
ispanic Female with Disabilities	cv	cv	cv	CV	CV	CV
ispanic Female without Disabilities	cv	cv	cv	cv	cv	cv
ispanic Female English Learner	cv	cv	cv	cv	cv	cv
ispanic Female Non-English Learner	cv	cv	cv	cv	cv	cv
ispanic Female English Learner with Disabilities	cv	cv	cv	cv	cv	cv
ispanic Female English Learner without Disabilities	cv	cv	cv	cv	cv	cv
ispanic Female Non-English Learner with Disabilities	cv	cv	cv	cv	cv	cv
ispanic Female Non-English Learner without Disabilities	cv	cv	cv	cv	cv	cv
ispanic Male	cv	cv	cv	cv	cv	cv
spanic Male with Disabilities	cv	cv	cv	cv	cv	cv
spanic Male without Disabilities	cv	cv	cv	cv	cv	cv
ispanic Male English Learner	cv	cv	cv	cv	cv	cv
spanic Male Non-English Learner	CV	cv	cv	cv	cv	CV
ispanic Male English Learner with Disabilities	cv	cv	cv	cv	cv	cv
ispanic Male English Learner without Disabilities	cv	cv	cv	cv	CV	cv
	cv	cv	cv	cv	cv	cv
ispanic Male Non-English Learner with Disabilities		~ ~	~ *		~ *	
·		CV	CV	CV	CV	CV
ispanic Male Non-English Learner with Disabilities ispanic Male Non-English Learner without Disabilities	CV	CV	CV	CV	CV	CV
•		CV CV	CV CV	CV CV	CV CV	cv cv



				019-2020		
Caucasian English Learner	cv	cv	cv	CV	CV	cv
Caucasian Non-English Learner	cv	cv	cv	cv	CV	cv
Caucasian English Learner with Disabilities	cv	cv	cv	cv	cv	cv
Caucasian English Learner without Disabilities	cv	cv	cv	cv	cv	cv
Caucasian Non-English Learner with Disabilities	cv	cv	cv	cv	CV	CV
Caucasian Non-English Learner without Disabilities	cv	cv	cv	cv	CV	cv
Caucasian Female	cv	cv	cv	cv	cv	cv
Caucasian Female with Disabilities	cv	cv	cv	cv	cv	cv
Caucasian Female without Disabilities	cv	cv	cv	cv	CV	CV
Caucasian Female English Learner	cv	cv	cv	cv	CV	cv
Caucasian Female Non-English Learner	cv	cv	cv	cv	cv	cv
Caucasian Female English Learner with Disabilities	cv	cv	cv	cv	cv	cv
Caucasian Female Non-English Learner with Disabilities	cv	cv	cv	cv	CV	cv
Caucasian Female Non-English Learner without Disabilities	cv	cv	cv	cv	CV	cv
Caucasian Male	cv	cv	cv	cv	cv	cv
Caucasian Male with Disabilities	cv	cv	cv	cv	cv	cv
Caucasian Male without Disabilities	cv	cv	cv	cv	CV	cv
Caucasian Male English Learner	cv	cv	cv	cv	CV	cv
Caucasian Male Non-English Learner	cv	cv	cv	cv	cv	cv
Caucasian Male English Learner with Disabilities	cv	cv	cv	cv	CV	CV
Caucasian Male English Learner without Disabilities	cv	cv	cv	cv	CV	cv
Caucasian Male Non-English Learner with Disabilities	cv	cv	cv	cv	cv	cv
Caucasian Male Non-English Learner without Disabilities	cv	cv	cv	cv	cv	cv

	Mean Math VAS	Mean ELA VAS	Mean Content VAS	Mean Science VAS	Mean ELP VAS	Mean Content w/ELP VAS
Grade 2						
All	cv	cv	cv	cv	cv	cv
Students with Disabilities	cv	cv	cv	cv	cv	cv
Students without Disabilities	cv	CV	cv	cv	CV	cv
English Learner	cv	CV	cv	CV	CV	cv
Non-English Learner	cv	CV	cv	cv	CV	CV
English Learner Students with Disabilities	cv	cv	cv	cv	cv	cv
English Learner Students without Disabilities	cv	cv	cv	cv	CV	cv
Non-English Learner Students with Disabilities	cv	CV	cv	cv	CV	CV
Non-English Learner Students without Disabilities	cv	cv	cv	cv	cv	CV
Female	cv	cv	cv	cv	cv	cv
Female Students with Disabilities	cv	CV	cv	cv	cv	cv
Female Students without Disabilities	cv	CV	cv	cv	CV	CV
Female English Learner	cv	cv	cv	cv	cv	cv
Female Non-English Learner	cv	cv	cv	cv	CV	cv
Female English Learner with Disabilities	cv	CV	cv	cv	cv	cv
Female English Learner without Disabilities	cv	CV	cv	cv	CV	cv
Female Non-English Learner with Disabilities	cv	cv	cv	cv	cv	cv
Female Non-English Learner without Disabilities	cv	cv	cv	cv	cv	cv
Male	cv	CV	cv	cv	CV	cv
Male Students with Disabilities	cv	CV	cv	cv	cv	cv
Male Students without Disabilities	cv	cv	cv	cv	cv	cv
Male English Learner	cv	cv	cv	cv	CV	cv
Male Non-English Learner	cv	CV	cv	cv	cv	cv
Male English Learner with Disabilities	cv	cv	cv	cv	cv	cv
Male English Learner without Disabilities	cv	cv	cv	cv	CV	cv
Male Non-English Learner with Disabilities	cv	cv	cv	cv	CV	cv
Male Non-English Learner without Disabilities	cv	CV	cv	cv	cv	cv
African-American	cv	CV	cv	cv	cv	cv
African-American Students with Disabilities	cv	cv	cv	cv	cv	cv
African-American Students without Disabilities	cv	cv	cv	cv	CV	cv
African-American Non-English Learner	cv	cv	cv	cv	CV	cv
African-American Non-English Learner with Disabilities	cv	cv	cv	CV	CV	cv
African-American Non-English Learner without Disabilities	cv	cv	cv	cv	cv	cv
African-American Female	cv	CV	cv	cv	CV	cv

				2019-2020		
rican-American Female with Disabilities	cv	cv	cv	cv	cv	cv
rican-American Female without Disabilities	cv	cv	cv	cv	cv	cv
rican-American Female Non-English Learner	cv	cv	cv	cv	cv	cv
rican-American Female Non-English Learner with Disabilities	cv	cv	cv	cv	cv	cv
rican-American Female Non-English Learner without Disabilities	cv	cv	cv	cv	CV	cv
rican-American Male	cv	CV	cv	CV	CV	cv
rican-American Male with Disabilities	cv	CV	CV	CV	CV	cv
rican-American Male with Disabilities	cv	CV	CV	CV	CV	CV
	cv	CV	CV	CV	CV	CV
rican-American Male Non-English Learner	CV	CV	CV	CV	CV	CV
rican-American Male Non-English Learner with Disabilities		CV				CV
rican-American Male Non-English Learner without Disabilities	CV		CV	CV	CV	
spanic	CV	CV	cv	CV	CV	CV
spanic Students with Disabilities	CV	CV	cv	CV	CV	CV
spanic Students without Disabilities	CV	cv	cv	cv	CV	cv
spanic English Learner	cv	cv	cv	cv	cv	cv
spanic Non-English Learner	cv	cv	cv	cv	cv	cv
spanic English Learner with Disabilities	CV	cv	cv	cv	cv	cv
spanic English Learner without Disabilities	cv	cv	cv	cv	cv	cv
spanic Non-English Learner with Disabilities	cv	cv	cv	cv	cv	cv
spanic Non-English Learner without Disabilities	cv	cv	cv	cv	cv	cv
spanic Female	cv	cv	cv	cv	cv	cv
spanic Female with Disabilities	cv	cv	cv	cv	cv	cv
spanic Female without Disabilities	cv	cv	cv	cv	cv	cv
spanic Female English Learner	cv	cv	cv	cv	cv	cv
spanic Female Non-English Learner	CV	cv	cv	cv	CV	CV
spanic Female English Learner with Disabilities	cv	cv	cv	cv	cv	cv
spanic Female English Learner without Disabilities	cv	cv	cv	cv	cv	cv
spanic Female Non-English Learner with Disabilities	cv	cv	cv	cv	cv	cv
spanic Female Non-English Learner without Disabilities	cv	cv	cv	cv	cv	cv
spanic Male	cv	cv	cv	cv	CV	cv
spanic Male with Disabilities	cv	cv	cv	cv	cv	cv
spanic Male with Disabilities	CV	CV	CV	cv	CV	cv
·	CV	CV	CV	CV	CV	CV
spanic Male English Learner		CV	CV			CV
spanic Male Non-English Learner	CV			CV	CV	
spanic Male English Learner with Disabilities	CV	cv	cv	cv	CV	CV
spanic Male English Learner without Disabilities	cv	CV	CV	CV	cv	CV
spanic Male Non-English Learner with Disabilities	CV	cv	cv	cv	CV	CV
spanic Male Non-English Learner without Disabilities	cv	cv	cv	cv	cv	cv
nucasian	cv	cv	cv	cv	cv	cv
aucasian Students with Disabilities	cv	cv	cv	cv	cv	cv
aucasian Students without Disabilities	cv	cv	cv	cv	cv	cv
aucasian English Learner	cv	cv	cv	cv	cv	cv
aucasian Non-English Learner	cv	cv	cv	cv	cv	cv
nucasian English Learner with Disabilities	cv	cv	cv	cv	cv	cv
aucasian English Learner without Disabilities	cv	cv	cv	cv	cv	cv
aucasian Non-English Learner with Disabilities	cv	cv	cv	cv	cv	cv
aucasian Non-English Learner without Disabilities	cv	cv	cv	cv	cv	cv
aucasian Female	cv	cv	cv	cv	cv	CV
aucasian Female with Disabilities	cv	cv	cv	cv	cv	cv
aucasian Female without Disabilities	cv	cv	cv	cv	cv	cv
nucasian Fernale English Learner	cv	cv	cv	cv	cv	cv
aucasian Female Non-English Learner	CV	CV	CV	cv	CV	cv
aucasian Female Ron-English Learner with Disabilities	CV	CV	CV	CV	CV	CV
	cv	CV	CV	CV	CV	CV
nucasian Female Non-English Learner with Disabilities						
aucasian Female Non-English Learner without Disabilities	cv	CV	CV	CV	CV	CV
aucasian Male	CV	CV	cv	CV	CV	CV
aucasian Male with Disabilities	cv	cv	CV	cv	CV	CV
aucasian Male without Disabilities	cv	cv	cv	cv	cv	cv
	CV	cv	cv	cv	CV	CV
aucasian Male English Learner						
nucasian Male Non-English Learner nucasian Male Non-English Learner nucasian Male English Learner with Disabilities	cv cv	CV CV	CV CV	CV CV	CV CV	CV



2019-2020

			2010	9-2020		
Caucasian Male Non-English Learner with Disabilities	cv	cv	cv	cv	CV	CV
Caucasian Male Non-English Learner without Disabilities	cv	cv	CV	CV	CV	CV
	Mean Math VAS	Mean ELA VAS	Mean Content VAS	Mean Science VAS	Mean ELP VAS	Mean Content w/ELP VAS
Grade 3						
All	cv	cv	cv	cv	cv	cv
Students with Disabilities	cv	cv	cv	cv	cv	cv
Students without Disabilities	cv	cv	cv	cv	CV	cv
English Learner	cv	cv	cv	cv	cv	cv
Non-English Learner	cv	cv	CV	cv	CV	cv
English Learner Students with Disabilities	CV	CV	CV	CV	CV	cv
English Learner Students without Disabilities	cv	cv	CV	CV	CV	cv
Non-English Learner Students with Disabilities	CV	cv	cv	cv	cv	cv
Non-English Learner Students without Disabilities	CV	cv	CV	cv	cv	cv
Female	CV	cv	cv	CV	cv	cv
Female Students with Disabilities	cv	cv	cv	cv	cv	cv
Female Students without Disabilities	cv	cv	cv	cv	cv	cv
Female English Learner	CV	cv	cv	cv	cv	cv
Female Non-English Learner	cv	cv	cv	cv	CV	cv
Female English Learner with Disabilities	cv	cv	cv	cv	cv	cv
Female English Learner without Disabilities	cv	cv	cv	cv	cv	cv
Female Non-English Learner with Disabilities	CV	cv	cv	cv	cv	cv
Female Non-English Learner without Disabilities	CV	cv	CV	CV	cv	CV
Male	cv	cv	cv	cv	cv	cv
Male Students with Disabilities	cv	cv	cv	cv	CV	cv
Male Students without Disabilities	cv	cv	cv	CV	CV	cv
Male English Learner	CV	cv	cv	CV	cv	CV
Male Non-English Learner	cv	cv	cv	cv	cv	cv
Male English Learner with Disabilities	cv	cv	cv	cv	CV	cv
Male English Learner without Disabilities	cv	cv	cv	cv	CV	cv
Male Non-English Learner with Disabilities	CV	cv	cv	CV	CV	cv
Male Non-English Learner without Disabilities	cv	cv	cv	cv	cv	cv
African-American	cv	cv	cv	cv	CV	cv
African-American Students with Disabilities	cv	cv	cv	cv	CV	cv
African-American Students without Disabilities	cv	CV	cv	CV	CV	CV
African-American Non-English Learner	cv	CV	CV	CV	CV	CV
African-American Non-English Learner with Disabilities	cv	cv	cv	cv	CV	cv
African-American Non-English Learner without Disabilities	CV	CV	CV	CV	CV	CV
African-American Female	cv	CV	CV	CV	CV	CV
African-American Female with Disabilities	cv	CV	cv	CV	CV	CV
African-American Female without Disabilities	CV	CV	CV	CV	CV	CV
African-American Female Non-English Learner	CV	cv	CV	CV	CV	CV
African-American Female Non-English Learner with Disabilities	CV	cv	CV	CV	CV	CV
African-American Female Non-English Learner without Disabilities	CV	cv	CV	CV	CV	CV
African-American Male	CV	cv	CV	CV	CV	CV
African-American Male with Disabilities	CV	cv	CV	CV	CV	CV
African-American Male without Disabilities	CV	cv	CV	CV	CV	CV
African-American Male Non-English Learner	CV	cv	CV	CV	CV	CV
African-American Male Non-English Learner with Disabilities	CV	CV	CV	CV	CV	CV
African-American Male Non-English Learner without Disabilities	CV	CV	CV	CV	CV	CV
Hispanic	CV	CV	CV	CV	CV	CV
Hispanic Students with Disabilities	CV	CV	CV	CV	CV	CV
Hispanic Students without Disabilities	CV	CV		CV	CV	CV
Hispanic English Learner	CV	cv	CV	CV		CV
Hispanic Non-English Learner					CV	CV
Hispanic English Learner with Disabilities	CV	CV	CV	CV	CV	
Hispanic English Learner without Disabilities Hispanic New English Learner with Disabilities	CV	CV	cv	CV CV	cv	CV
Hispanic Non-English Learner with Disabilities Hispanic Non-English Learner without Disabilities	CV	CV	CV	CV	CV	CV
- ·						
Hispanic Female	cv	cv	cv	cv	cv	cv

				019-2020		
Hispanic Female with Disabilities	cv	C۷	cv	cv	CV	cv
Hispanic Female without Disabilities	cv	cv	cv	cv	cv	cv
Hispanic Female English Learner	cv	cv	cv	cv	cv	cv
Hispanic Female Non-English Learner	cv	cv	cv	cv	cv	cv
Hispanic Female English Learner with Disabilities	cv	cv	cv	cv	cv	cv
Hispanic Female English Learner without Disabilities	cv	cv	cv	cv	cv	cv
Hispanic Female Non-English Learner with Disabilities	cv	cv	cv	cv	cv	cv
Hispanic Female Non-English Learner without Disabilities	cv	cv	cv	cv	cv	cv
Hispanic Male	cv	cv	cv	cv	CV	cv
Hispanic Male with Disabilities	cv	cv	cv	cv	cv	cv
Hispanic Male without Disabilities	cv	cv	cv	cv	cv	cv
Hispanic Male English Learner	cv	cv	cv	cv	cv	cv
Hispanic Male Non-English Learner	cv	cv	cv	cv	cv	cv
Hispanic Male English Learner with Disabilities	cv	cv	cv	cv	cv	cv
Hispanic Male English Learner without Disabilities	cv	cv	cv	cv	cv	cv
Hispanic Male Non-English Learner with Disabilities	cv	cv	cv	cv	cv	cv
Hispanic Male Non-English Learner without Disabilities	cv	cv	cv	cv	cv	cv
Caucasian	cv	cv	cv	cv	cv	cv
Caucasian Students with Disabilities	cv	cv	cv	cv	cv	cv
Caucasian Students without Disabilities	cv	cv	cv	cv	cv	cv
Caucasian English Learner	cv	cv	cv	cv	cv	cv
Caucasian Non-English Learner	cv	cv	cv	cv	cv	cv
Caucasian English Learner with Disabilities	cv	cv	cv	cv	cv	cv
Caucasian English Learner without Disabilities	cv	cv	cv	cv	cv	cv
Caucasian Non-English Learner with Disabilities	cv	cv	cv	cv	CV	cv
Caucasian Non-English Learner without Disabilities	cv	cv	cv	cv	cv	cv
Caucasian Female	cv	cv	cv	cv	cv	cv
Caucasian Female with Disabilities	cv	cv	cv	cv	cv	cv
Caucasian Female without Disabilities	cv	cv	cv	cv	CV	cv
Caucasian Female English Learner	cv	cv	cv	cv	cv	cv
Caucasian Female Non-English Learner	cv	cv	cv	cv	cv	cv
Caucasian Female English Learner with Disabilities	cv	cv	cv	cv	cv	cv
Caucasian Female Non-English Learner with Disabilities	cv	cv	cv	cv	CV	cv
Caucasian Female Non-English Learner without Disabilities	cv	cv	cv	cv	cv	cv
Caucasian Male	cv	cv	cv	cv	cv	cv
Caucasian Male with Disabilities	cv	cv	cv	cv	cv	cv
Caucasian Male without Disabilities	cv	cv	cv	cv	cv	cv
Caucasian Male English Learner	cv	cv	cv	cv	cv	cv
Caucasian Male Non-English Learner	cv	cv	cv	cv	cv	cv
Caucasian Male English Learner with Disabilities	cv	cv	cv	CV	cv	cv
Caucasian Male English Learner without Disabilities	cv	cv	cv	cv	cv	cv
Caucasian Male Non-English Learner with Disabilities	cv	cv	cv	cv	cv	cv
Caucasian Male Non-English Learner without Disabilities	cv	cv	CV	cv	CV	CV

	Mean Math VAS	Mean ELA VAS	Mean Content VAS	Mean Science VAS	Mean ELP VAS	Mean Content w/ELP VAS
Grade 4						
All	cv	cv	cv	cv	cv	cv
Students with Disabilities	cv	cv	cv	cv	cv	cv
Students without Disabilities	cv	cv	CV	cv	cv	CV
English Learner	cv	cv	CV	cv	CV	cv
Non-English Learner	cv	cv	cv	cv	cv	cv
English Learner Students with Disabilities	cv	cv	cv	cv	cv	cv
English Learner Students without Disabilities	cv	cv	CV	cv	cv	CV
Non-English Learner Students with Disabilities	cv	cv	CV	cv	CV	cv
Non-English Learner Students without Disabilities	cv	cv	cv	cv	cv	cv
Female	cv	cv	cv	cv	cv	cv
Female Students with Disabilities	cv	cv	CV	cv	cv	cv
Female Students without Disabilities	cv	cv	CV	cv	cv	cv
Female English Learner	cv	cv	cv	cv	cv	cv
Female Non-English Learner	cv	cv	cv	CV	cv	cv



		2019-2020							
			2						
Female English Learner with Disabilities	cv	cv	cv	CV	cv	cv			
Female English Learner without Disabilities	cv	cv	cv	cv	cv	cv			
Female Non-English Learner with Disabilities	cv	cv	cv	cv	cv	cv			
Female Non-English Learner without Disabilities	cv	cv	cv	cv	cv	cv			
Male	cv	cv	cv	cv	cv	cv			
Male Students with Disabilities	cv	cv	cv	cv	cv	cv			
Male Students without Disabilities	cv	cv	cv	cv	cv	cv			
Male English Learner	cv	cv	cv	cv	cv	cv			
Male Non-English Learner	CV	cv	cv	CV	cv	cv			
Male English Learner with Disabilities	cv	cv	cv	cv	cv	cv			
Male English Learner without Disabilities	cv	cv	cv	cv	cv	cv			
Male Non-English Learner with Disabilities	cv	cv	cv	cv	cv	cv			
Male Non-English Learner without Disabilities	cv	cv	cv	CV	CV	cv			
African-American	CV	cv	cv	CV	cv	cv			
African-American Students with Disabilities	CV	cv	cv	cv	cv	cv			
African-American Students without Disabilities	cv	cv	cv	cv	cv	cv			
African-American Non-English Learner	cv	cv	cv	cv	cv	cv			
African-American Non-English Learner with Disabilities	cv	cv	cv	cv	CV	cv			
African-American Non-English Learner without Disabilities	cv	cv	cv	cv	CV	cv			
	CV	CV	CV	CV	CV	CV			
African-American Female	CV	CV	CV	CV	CV	CV			
African-American Female with Disabilities									
African-American Female without Disabilities	cv	CV	CV	CV	CV	CV			
African-American Female Non-English Learner	cv	cv	cv	CV	CV	cv			
African-American Female Non-English Learner with Disabilities	CV	CV	cv	CV	cv	cv			
African-American Female Non-English Learner without Disabilities	CV	cv	cv	C۷	CV	cv			
African-American Male	cv	cv	cv	cv	cv	cv			
African-American Male with Disabilities	cv	cv	cv	cv	cv	cv			
African-American Male without Disabilities	cv	cv	cv	cv	cv	cv			
African-American Male Non-English Learner	CV	cv	cv	cv	cv	cv			
African-American Male Non-English Learner with Disabilities	cv	cv	cv	cv	cv	cv			
African-American Male Non-English Learner without Disabilities	cv	cv	cv	cv	cv	cv			
Hispanic	cv	cv	cv	cv	cv	cv			
Hispanic Students with Disabilities	cv	cv	cv	cv	cv	cv			
Hispanic Students without Disabilities	cv	cv	cv	cv	cv	cv			
Hispanic English Learner	cv	cv	cv	cv	cv	cv			
Hispanic Non-English Learner	cv	cv	cv	cv	cv	cv			
Hispanic English Learner with Disabilities	cv	cv	cv	cv	cv	CV			
Hispanic English Learner without Disabilities	cv	cv	cv	cv	cv	cv			
Hispanic Non-English Learner with Disabilities	cv	cv	cv	cv	cv	cv			
Hispanic Non-English Learner without Disabilities	cv	cv	cv	cv	cv	cv			
Hispanic Female	cv	cv	cv	cv	CV	cv			
Hispanic Female with Disabilities	cv	cv	cv	cv	cv	cv			
Hispanic Female with Disabilities	cv	CV	CV	cv	CV	CV			
•					CV	CV			
Hispanic Female English Learner Hispanic Female Non-English Learner	CV	CV CV	CV CV	CV CV	CV	CV			
•		CV							
Hispanic Female English Learner with Disabilities	CV		CV	CV	CV	CV			
Hispanic Female English Learner without Disabilities	cv	CV	CV	CV	CV	CV			
Hispanic Female Non-English Learner with Disabilities	CV	cv	CV	CV	CV	cv			
Hispanic Female Non-English Learner without Disabilities	CV	CV	CV	CV	CV	CV			
Hispanic Male	cv	cv	cv	cv	cv	cv			
Hispanic Male with Disabilities	cv	cv	cv	cv	cv	cv			
Hispanic Male without Disabilities	cv	cv	cv	cv	cv	cv			
Hispanic Male English Learner	cv	cv	cv	cv	cv	cv			
Hispanic Male Non-English Learner	cv	cv	cv	cv	cv	cv			
Hispanic Male English Learner with Disabilities	CV	cv	cv	cv	cv	cv			
Hispanic Male English Learner without Disabilities	cv	cv	cv	cv	cv	cv			
Hispanic Male Non-English Learner with Disabilities	cv	cv	cv	cv	cv	cv			
Hispanic Male Non-English Learner without Disabilities	cv	cv	cv	cv	cv	cv			
	cv	cv	cv	cv	cv	cv			
Caucasian	LV								
				CV		CV			
Caucasian Caucasian Students with Disabilities Caucasian Students without Disabilities	CV CV	cv cv	cv cv	CV CV	CV CV	CV CV			



		2019-2020						
Caucasian Non-English Learner	cv	cv	cv	cv	cv	cv		
Caucasian English Learner with Disabilities	cv	cv	cv	cv	cv	CV		
Caucasian English Learner without Disabilities	cv	cv	cv	cv	cv	cv		
Caucasian Non-English Learner with Disabilities	cv	cv	cv	cv	cv	cv		
Caucasian Non-English Learner without Disabilities	cv	cv	cv	cv	cv	cv		
Caucasian Female	cv	cv	cv	cv	cv	cv		
Caucasian Female with Disabilities	cv	cv	cv	cv	cv	cv		
Caucasian Female without Disabilities	cv	cv	cv	cv	cv	cv		
Caucasian Female English Learner	cv	cv	cv	cv	cv	cv		
Caucasian Female Non-English Learner	cv	cv	cv	cv	cv	cv		
Caucasian Female English Learner with Disabilities	cv	cv	cv	cv	cv	cv		
Caucasian Female Non-English Learner with Disabilities	cv	cv	cv	cv	cv	cv		
Caucasian Female Non-English Learner without Disabilities	cv	cv	cv	cv	cv	cv		
Caucasian Male	cv	cv	cv	cv	cv	cv		
Caucasian Male with Disabilities	cv	cv	cv	cv	cv	cv		
Caucasian Male without Disabilities	cv	cv	cv	cv	cv	cv		
Caucasian Male English Learner	cv	cv	cv	cv	cv	cv		
Caucasian Male Non-English Learner	cv	cv	cv	cv	cv	cv		
Caucasian Male English Learner with Disabilities	cv	cv	cv	cv	cv	cv		
Caucasian Male English Learner without Disabilities	cv	cv	cv	cv	cv	cv		
Caucasian Male Non-English Learner with Disabilities	cv	cv	cv	cv	cv	cv		
Caucasian Male Non-English Learner without Disabilities	cv	cv	cv	cv	cv	cv		

	Mean Math VAS	Mean ELA VAS	Mean Content VAS	Mean Science VAS	Mean ELP VAS	Mean Content w/ELP VAS
Grade 5						
All	cv	cv	cv	cv	cv	cv
Students with Disabilities	cv	CV	cv	CV	CV	CV
Students without Disabilities	cv	CV	cv	cv	CV	CV
English Learner	cv	CV	cv	cv	CV	CV
Non-English Learner	cv	CV	cv	cv	CV	CV
English Learner Students with Disabilities	cv	CV	cv	CV	CV	CV
English Learner Students without Disabilities	cv	cv	cv	cv	cv	CV
Non-English Learner Students with Disabilities	cv	cv	cv	cv	CV	CV
Non-English Learner Students without Disabilities	cv	CV	cv	cv	CV	CV
Female	cv	CV	cv	CV	CV	CV
Female Students with Disabilities	cv	CV	cv	cv	CV	CV
Female Students without Disabilities	cv	cv	cv	cv	CV	CV
Female English Learner	cv	CV	cv	CV	CV	CV
Female Non-English Learner	cv	CV	cv	CV	CV	CV
Female English Learner with Disabilities	cv	CV	cv	cv	CV	CV
Female English Learner without Disabilities	cv	CV	cv	cv	CV	CV
Female Non-English Learner with Disabilities	cv	CV	cv	CV	CV	CV
Female Non-English Learner without Disabilities	cv	CV	cv	CV	CV	CV
Male	cv	CV	cv	cv	CV	CV
Male Students with Disabilities	cv	CV	cv	cv	CV	CV
Male Students without Disabilities	cv	CV	cv	CV	CV	CV
Male English Learner	cv	CV	cv	cv	CV	CV
Male Non-English Learner	cv	CV	cv	cv	CV	CV
Male English Learner with Disabilities	cv	CV	cv	cv	CV	CV
Male English Learner without Disabilities	cv	CV	cv	CV	CV	CV
Male Non-English Learner with Disabilities	cv	CV	cv	cv	CV	cv
Male Non-English Learner without Disabilities	cv	cv	cv	cv	CV	cv
African-American	cv	CV	cv	cv	CV	CV
African-American Students with Disabilities	cv	CV	cv	CV	CV	CV
African-American Students without Disabilities	cv	CV	cv	cv	CV	CV
African-American Non-English Learner	cv	CV	cv	cv	CV	CV
African-American Non-English Learner with Disabilities	cv	CV	cv	cv	CV	CV
African-American Non-English Learner without Disabilities	CV	CV	CV	cv	cv	CV
African-American Female	CV	CV	cv	cv	cv	CV
African-American Female with Disabilities	cv	cv	cv	cv	cv	CV



				019-2020		
African-American Female without Disabilities	CV	cv	cv	cv	CV	cv
African-American Female Non-English Learner	CV	CV	cv	cv	cv	CV
African-American Female Non-English Learner with Disabilities	CV	cv	cv	cv	cv	cv
African-American Female Non-English Learner without Disabilities	CV	cv	cv	cv	cv	cv
African-American Male	CV	cv	cv	cv	cv	CV
African-American Male with Disabilities	CV	cv	cv	cv	cv	cv
African-American Male without Disabilities	cv	cv	cv	cv	cv	cv
African-American Male Non-English Learner	cv	cv	cv	cv	cv	cv
African-American Male Non-English Learner with Disabilities	CV	cv	cv	cv	cv	cv
African-American Male Non-English Learner without Disabilities	CV	cv	cv	cv	cv	CV
Hispanic	cv	cv	cv	cv	cv	cv
Hispanic Students with Disabilities	cv	cv	cv	cv	cv	cv
Hispanic Students without Disabilities	CV	CV	CV	cv	CV	CV
Hispanic English Learner	CV	cv	cv	cv	CV	CV
Hispanic Non-English Learner	CV	cv	cv	cv	CV	CV
Hispanic English Learner with Disabilities	CV	cv	cv	cv	CV	cv
Hispanic English Learner without Disabilities	CV	CV	CV	cv	CV	CV
Hispanic Non-English Learner with Disabilities	CV	cv	cv	cv	CV	CV
Hispanic Non-English Learner without Disabilities	CV	CV	cv	CV	CV	CV
Hispanic Female	CV	CV	CV	CV	CV	CV
Hispanic Female with Disabilities	CV	CV	CV	CV	CV	CV
Hispanic Female without Disabilities	CV	CV	CV	CV	CV	CV
Hispanic Female English Learner	CV	CV	CV	CV	CV	CV
Hispanic Female Non-English Learner	CV	CV	CV	CV	CV	CV
Hispanic Female English Learner with Disabilities	CV	CV	CV	CV	CV	CV
Hispanic Female English Learner without Disabilities	CV	CV	CV	CV	CV	CV
Hispanic Female Non-English Learner with Disabilities	CV	CV	CV	CV	CV	CV
Hispanic Female Non-English Learner without Disabilities	CV CV	cv cv	cv cv	cv cv	CV CV	CV
Hispanic Male Hispanic Male with Disabilities	CV	CV	CV	CV	CV	CV
Hispanic Male with Disabilities	CV	CV	CV	CV	CV	CV
Hispanic Male English Learner	CV	CV	CV	CV	CV	CV
Hispanic Male English Learner Hispanic Male Non-English Learner	CV	CV	CV	CV	CV	CV
Hispanic Male English Learner with Disabilities	CV	cv	cv	CV	CV	cv
Hispanic Male English Learner without Disabilities	cv	cv	cv	cv	CV	cv
Hispanic Male English Learner with Disabilities	CV	cv	cv	cv	CV	cv
Hispanic Male Non-English Learner without Disabilities	CV	cv	cv	cv	CV	cv
Caucasian	CV	CV	cv	CV	CV	CV
Caucasian Students with Disabilities	cv	cv	cv	cv	cv	cv
Caucasian Students without Disabilities	cv	cv	cv	cv	cv	cv
Caucasian English Learner	cv	cv	cv	cv	cv	cv
Caucasian Non-English Learner	cv	cv	cv	cv	cv	cv
Caucasian English Learner with Disabilities	cv	cv	cv	cv	cv	cv
Caucasian English Learner without Disabilities	cv	cv	cv	cv	cv	cv
Caucasian Non-English Learner with Disabilities	CV	cv	cv	cv	cv	cv
Caucasian Non-English Learner without Disabilities	CV	CV	cv	CV	cv	CV
Caucasian Female	CV	cv	cv	CV	cv	cv
Caucasian Female with Disabilities	CV	CV	CV	CV	CV	cv
Caucasian Female without Disabilities	CV	cv	cv	cv	cv	CV
Caucasian Female English Learner	CV	cv	cv	cv	cv	cv
Caucasian Female Non-English Learner	CV	cv	cv	CV	cv	cv
Caucasian Female English Learner with Disabilities	CV	CV	CV	CV	CV	cv
Caucasian Female Non-English Learner with Disabilities	CV	cv	cv	cv	CV	CV
Caucasian Female Non-English Learner without Disabilities	cv	cv	cv	cv	cv	cv
Caucasian Male	CV	cv	cv	cv	CV	CV
Caucasian Male with Disabilities	CV	cv	cv	cv	CV	CV
Caucasian Male without Disabilities	CV	cv	cv	cv	CV	cv
Caucasian Male English Learner	cv	cv	cv	cv	cv	cv
Caucasian Male Non-English Learner	cv	cv	cv	cv	cv	cv
Caucasian Male English Learner with Disabilities	CV	cv	cv	cv	CV	cv
Caucasian Male English Learner without Disabilities	cv	cv	cv	cv	CV	cv
Caucasian Male Non-English Learner with Disabilities	cv	cv	cv	cv	cv	cv



	2019-2020						
Caucasian Male Non-English Learner without Disabilities	cv	cv cv cv cv					
	Mean Math VAS	Mean ELA VAS	Mean Content VAS	Mean Science VAS	Mean ELP VAS	Mean Content w/ELP VAS	
Grade 6							
All	CV	cv	cv	cv	CV	cv	
Students with Disabilities	CV	cv	cv	cv	CV	cv	
Students without Disabilities	CV	cv	CV	CV	CV	cv	
English Learner	cv	cv	cv	cv	CV	cv	
Non-English Learner	CV	cv	cv	cv	CV	cv	
English Learner Students with Disabilities	cv	cv	CV	cv	CV	cv	
English Learner Students without Disabilities	CV	CV	cv	CV	CV	cv	
Non-English Learner Students with Disabilities	cv	cv	cv	cv	CV	cv	
Non-English Learner Students without Disabilities	CV	cv	cv	cv	CV	cv	
Female	cv	cv	CV	cv	CV	cv	
Female Students with Disabilities	CV	cv	cv	cv	CV	cv	
Female Students without Disabilities	cv	cv	cv	cv	cv	cv	
Female English Learner	cv	cv	cv	cv	cv	cv	
Female Non-English Learner	cv	cv	cv	cv	CV	CV	
Female English Learner with Disabilities	CV	cv	CV	cv	CV	CV	
Female English Learner without Disabilities	CV	cv	cv	cv	cv	CV	
Female Non-English Learner with Disabilities	CV	cv	cv	cv	cv	CV	
Female Non-English Learner without Disabilities	CV	cv	CV	CV	CV	CV	
Male	cv	cv	cv	cv	cv	CV	
Male Students with Disabilities	cv	cv	cv	cv	cv	cv	
Male Students without Disabilities	cv	cv	cv	cv	cv	cv	
Male English Learner	cv	cv	cv	cv	cv	cv	
Male Non-English Learner	cv	cv	CV	CV	CV	CV	
Male English Learner with Disabilities	cv	cv	cv	cv	cv	cv	
Male English Learner without Disabilities	cv	cv	CV	CV	CV	cv	
Male Non-English Learner with Disabilities	CV	CV	CV	CV	CV	CV	
Male Non-English Learner without Disabilities	cv	CV	CV	CV	CV	CV	
African-American	CV	CV	CV	CV	CV	CV	
African-American Students with Disabilities	CV	CV	CV	CV	CV	CV	
	CV	CV	CV	CV	CV	CV	
African-American Students without Disabilities						CV	
African-American Non-English Learner	CV	CV	CV	CV	CV		
African-American Non-English Learner with Disabilities	CV	cv	CV	CV	CV	CV	
African-American Non-English Learner without Disabilities	CV	CV	CV	CV	CV	CV	
African-American Female	CV	CV	CV	CV	CV	CV	
African-American Female with Disabilities	CV	cv	CV	CV	CV	CV	
African-American Female without Disabilities	cv	cv	CV	CV	cv	CV	
African-American Female Non-English Learner	cv	cv	cv	cv	cv	cv	
African-American Female Non-English Learner with Disabilities	CV	CV	CV	CV	cv	CV	
African-American Female Non-English Learner without Disabilities	CV	cv	cv	CV	cv	CV	
African-American Male	cv	cv	cv	cv	cv	CV	
African-American Male with Disabilities	cv	cv	cv	cv	cv	CV	
African-American Male without Disabilities	cv	cv	cv	cv	cv	CV	
African-American Male Non-English Learner	cv	cv	cv	cv	CV	CV	
African-American Male Non-English Learner with Disabilities	cv	cv	cv	cv	cv	cv	
African-American Male Non-English Learner without Disabilities	cv	cv	cv	cv	cv	CV	
Hispanic	cv	CV	cv	cv	CV	CV	
Hispanic Students with Disabilities	CV	CV	cv	CV	CV	CV	
Hispanic Students without Disabilities	cv	cv	cv	cv	cv	CV	
Hispanic English Learner	CV	CV	cv	cv	CV	CV	
Hispanic Non-English Learner	cv	cv	cv	cv	cv	CV	
Hispanic English Learner with Disabilities	cv	cv	cv	cv	cv	cv	
					- 11	CV	
Hispanic English Learner without Disabilities	cv	CV	cv	CV	cv	CV	
• -	cv cv	cv	CV	CV	CV	cv	
Hispanic Non-English Learner with Disabilities							
Hispanic English Learner without Disabilities Hispanic Non-English Learner with Disabilities Hispanic Non-English Learner without Disabilities Hispanic Female	cv	CV	cv	CV	CV	CV	



Hispanic Femole without Discibilities			2019-2020					
Hispanic Femole Non-English Learner with Disabilities	Hispanic Female without Disabilities	C\	/ cv	cv	cv	cv	cv	
Hispanic Female English Learner without Disabilities	Hispanic Female English Learner	C	/ CV	cv	cv	cv	cv	
Hispanic Femole English Learner without Disabilities	Hispanic Female Non-English Learner	C	/ CV	cv	cv	cv	cv	
Hispanic Female Non-English Learner with Disabilities	Hispanic Female English Learner with Disabilities	C	/ CV	cv	cv	cv	cv	
Hispanic Male CV	Hispanic Female English Learner without Disabilities	C	/ CV	cv	cv	cv	cv	
Hispanic Mole with Disabilities	Hispanic Female Non-English Learner with Disabilities	C,	/ CV	cv	cv	cv	cv	
Hispanic Male with Disabilities	Hispanic Female Non-English Learner without Disabilities	C'	/ cv	cv	cv	cv	cv	
Hispanic Male without Disabilities	Hispanic Male	C'	/ CV	cv	cv	cv	cv	
Hispanic Male English Learner	Hispanic Male with Disabilities	C,	/ CV	cv	cv	cv	CV	
Hispanic Male Non-English Learner with Disabilities	Hispanic Male without Disabilities	C,	/ CV	cv	cv	cv	CV	
Hispanic Male English Learner with Disabilities	Hispanic Male English Learner	C'	/ cv	cv	cv	cv	cv	
Hispanic Male English Learner with Disabilities	Hispanic Male Non-English Learner	C'	/ CV	cv	cv	cv	cv	
Hispanic Male Non-English Learner without Disabilities	Hispanic Male English Learner with Disabilities	C,	/ CV	cv	cv	cv	CV	
Hispanic Male Non-English Learner without Disabilities	Hispanic Male English Learner without Disabilities	C,	/ CV	cv	cv	cv	cv	
Caucasian Students with Disabilities	Hispanic Male Non-English Learner with Disabilities	C'	/ cv	cv	cv	cv	cv	
Caucasian Students with Disabilities	Hispanic Male Non-English Learner without Disabilities	C\	/ CV	cv	cv	cv	cv	
Caucasian Students without Disabilities CV C	Caucasian	C,	/ CV	cv	cv	cv	cv	
Caucasian English Learner CV	Caucasian Students with Disabilities	C,	/ CV	cv	cv	cv	cv	
Caucasian Non-English Learner CV	Caucasian Students without Disabilities	C'	/ cv	cv	cv	cv	cv	
Caucasian English Learner with Disabilities CV C	Caucasian English Learner	C'	/ CV	cv	cv	cv	cv	
Caucasian English Learner without Disabilities CV C	Caucasian Non-English Learner	C,	/ CV	cv	cv	cv	CV	
Caucasian Non-English Learner with Disabilities CV C	Caucasian English Learner with Disabilities	C,	/ CV	cv	cv	cv	cv	
Caucasian Non-English Learner without Disabilities CV C	Caucasian English Learner without Disabilities	C\	/ CV	cv	cv	cv	cv	
Caucasian Female with Disabilities CV	Caucasian Non-English Learner with Disabilities	C\	/ CV	cv	cv	cv	cv	
Caucasian Female with Disabilities CV C	Caucasian Non-English Learner without Disabilities	C	/ CV	cv	cv	cv	cv	
Caucasian Female without Disabilities CV C	Caucasian Female	C	/ CV	cv	cv	cv	cv	
Caucasian Female English Learner CV	Caucasian Female with Disabilities	C	/ CV	cv	cv	cv	cv	
Caucasian Female Non-English Learner with Disabilities CV C	Caucasian Female without Disabilities	C,	/ CV	cv	cv	cv	cv	
Caucasian Female English Learner with Disabilities CV C	Caucasian Female English Learner	C	/ CV	cv	cv	cv	cv	
Caucasian Female Non-English Learner with Disabilities CV C	Caucasian Female Non-English Learner	C	/ CV	cv	cv	cv	cv	
Caucasian Female Non-English Learner without Disabilities CV	Caucasian Female English Learner with Disabilities	C	/ CV	cv	cv	cv	cv	
Caucasian Male CV	Caucasian Female Non-English Learner with Disabilities	C	/ CV	cv	cv	cv	cv	
Caucasian Male with Disabilities CV C	Caucasian Female Non-English Learner without Disabilities	C	/ CV	cv	cv	cv	CV	
Caucasian Male without Disabilities CV C	Caucasian Male	C	/ CV	cv	cv	cv	cv	
Caucasian Male English Learner CV	Caucasian Male with Disabilities	C	/ CV	cv	cv	cv	cv	
Caucasian Male Non-English Learner CV CV CV CV CV Caucasian Male English Learner with Disabilities CV CV CV CV CV Caucasian Male English Learner without Disabilities CV CV CV CV CV Caucasian Male Non-English Learner with Disabilities CV CV CV CV CV	Caucasian Male without Disabilities	C	/ CV	cv	cv	cv	cv	
Caucasian Male English Learner with Disabilities CV	Caucasian Male English Learner	C				CV		
Caucasian Male English Learner without Disabilities CV	Caucasian Male Non-English Learner	C	/ CV	cv	cv	cv	cv	
Caucasian Male Non-English Learner with Disabilities CV CV CV CV CV CV	Caucasian Male English Learner with Disabilities	C	/ CV	cv	cv	cv	CV	
	Caucasian Male English Learner without Disabilities	C				cv		
and the second s	Caucasian Male Non-English Learner with Disabilities	C			cv			
Caucasian Male Non-English Learner without Disabilities CV CV CV CV CV CV	Caucasian Male Non-English Learner without Disabilities	C	/ CV	cv	cv	cv	cv	

	Mean Math VAS	Mean ELA VAS	Mean Content VAS	Mean Science VAS	Mean ELP VAS	Content w/ELP VAS
Grade 7						
All	cv	cv	cv	CV	CV	cv
Students with Disabilities	CV	CV	cv	CV	cv	CV
Students without Disabilities	cv	cv	cv	cv	cv	cv
English Learner	cv	cv	cv	cv	cv	cv
Non-English Learner	cv	CV	cv	CV	cv	CV
English Learner Students with Disabilities	cv	cv	cv	CV	cv	CV
English Learner Students without Disabilities	cv	cv	cv	cv	cv	cv
Non-English Learner Students with Disabilities	cv	cv	cv	cv	CV	CV
Non-English Learner Students without Disabilities	cv	CV	cv	CV	cv	CV
Female	cv	cv	cv	CV	cv	CV
Female Students with Disabilities	cv	cv	cv	cv	cv	cv
Female Students without Disabilities	cv	cv	cv	cv	cv	CV
Female English Learner	cv	CV	cv	CV	cv	CV
Female Non-English Learner	cv	cv	cv	cv	cv	cv
Female English Learner with Disabilities	cv	cv	cv	cv	cv	cv

	2019-2020					2019-2020				
emale English Learner without Disabilities	cv	cv	cv	cv	CV	CV				
emale Non-English Learner with Disabilities	cv	cv	cv	cv	cv	CV				
emale Non-English Learner without Disabilities	cv	cv	cv	cv	cv	cv				
Iale	CV	cv	cv	cv	cv	cv				
lale Students with Disabilities	cv	cv	cv	cv	cv	cv				
lale Students with Disabilities	CV	CV	CV	cv	CV	CV				
lale English Learner	CV	CV	CV	CV	cv	CV				
lale Non-English Learner	CV	cv	cv	cv	cv	cv				
lale English Learner with Disabilities	CV	CV	CV	CV	CV	CV				
lale English Learner with Disabilities	CV	CV	CV	CV	CV	CV				
lale Non-English Learner with Disabilities	CV	CV	CV	CV	CV	CV				
lale Non-English Learner with Disabilities	CV	CV	CV	CV	CV	CV				
frican-American	CV	CV	CV	CV	CV	CV				
frican-American Students with Disabilities	CV	CV	CV	CV	CV	CV				
	cv	cv	cv	CV	CV	CV				
frican-American Students without Disabilities	CV	CV	CV	CV	CV	CV				
frican-American Non-English Learner										
frican-American Non-English Learner with Disabilities	CV	CV	CV	CV	CV	CV				
frican-American Non-English Learner without Disabilities	CV	CV	CV	CV	CV	CV				
frican-American Female	cv	CV	CV	CV	CV	CV				
frican-American Female with Disabilities	cv	cv	cv	CV	cv	CV				
frican-American Female without Disabilities	CV	CV	CV	cv	CV	CV				
frican-American Female Non-English Learner	cv	CV	CV	CV	CV	CV				
frican-American Female Non-English Learner with Disabilities	CV	cv	cv	cv	CV	CV				
frican-American Female Non-English Learner without Disabilities	cv	cv	cv	cv	cv	cv				
frican-American Male	CV	cv	cv	cv	cv	CV				
frican-American Male with Disabilities	cv	cv	cv	cv	cv	CV				
frican-American Male without Disabilities	cv	cv	cv	cv	cv	CV				
frican-American Male Non-English Learner	CV	cv	cv	cv	cv	CV				
frican-American Male Non-English Learner with Disabilities	CV	cv	cv	cv	cv	CV				
frican-American Male Non-English Learner without Disabilities	CV	cv	cv	cv	cv	cv				
ispanic	cv	cv	cv	cv	cv	cv				
ispanic Students with Disabilities	cv	cv	cv	cv	cv	cv				
ispanic Students without Disabilities	CV	cv	cv	cv	cv	cv				
ispanic English Learner	cv	cv	cv	cv	cv	cv				
ispanic Non-English Learner	cv	cv	cv	cv	cv	cv				
ispanic English Learner with Disabilities	CV	cv	cv	cv	cv	cv				
ispanic English Learner without Disabilities	CV	cv	cv	cv	cv	cv				
ispanic Non-English Learner with Disabilities	cv	cv	cv	cv	cv	cv				
ispanic Non-English Learner without Disabilities	cv	cv	cv	cv	cv	cv				
ispanic Female	cv	cv	cv	cv	cv	cv				
ispanic Female with Disabilities	CV	cv	cv	cv	cv	cv				
ispanic Female without Disabilities	cv	cv	cv	cv	cv	cv				
ispanic Female English Learner	cv	cv	cv	cv	cv	cv				
ispanic Female Non-English Learner	CV	cv	cv	cv	cv	CV				
ispanic Female English Learner with Disabilities	cv	cv	cv	cv	cv	cv				
ispanic Female English Learner without Disabilities	cv	cv	cv	CV	CV	CV				
ispanic Female Non-English Learner with Disabilities	cv	cv	cv	cv	cv	cv				
ispanic Female Non-English Learner without Disabilities	cv	cv	cv	cv	cv	cv				
ispanic Male	cv	cv	cv	cv	cv	CV				
ispanic Male with Disabilities	CV	CV	CV	CV	CV	CV				
ispanic Male with Disabilities	CV	CV	CV	CV	CV	CV				
ispanic Male Mithout Disabilities ispanic Male English Learner	CV	CV	CV	CV	CV	CV				
•		CV	CV	CV	CV	CV				
ispanic Male Non-English Learner	CV	CV				CV				
ispanic Male English Learner with Disabilities	cv		cv	CV	CV					
ispanic Male English Learner without Disabilities	cv	CV	CV	CV	CV	CV				
ispanic Male Non-English Learner with Disabilities	CV	CV	CV	CV	CV	CV				
ispanic Male Non-English Learner without Disabilities	cv	CV	CV	CV	CV	CV				
	cv	cv	cv	cv	cv	cv				
aucasian										
aucasian Students with Disabilities	cv	CV	CV	CV	CV	CV				
aucasian aucasian Students with Disabilities aucasian Students without Disabilities aucasian English Learner		CV CV	CV CV	CV CV	CV CV	CV CV				



		2019-2020						
Caucasian English Learner with Disabilities	cv	cv	cv	cv	cv	CV		
Caucasian English Learner without Disabilities	cv	cv	cv	cv	CV	cv		
Caucasian Non-English Learner with Disabilities	cv	cv	cv	cv	cv	cv		
Caucasian Non-English Learner without Disabilities	cv	cv	cv	cv	cv	cv		
Caucasian Female	cv	cv	cv	cv	CV	cv		
Caucasian Female with Disabilities	cv	cv	cv	cv	CV	cv		
Caucasian Female without Disabilities	cv	cv	cv	cv	cv	cv		
Caucasian Female English Learner	cv	cv	cv	cv	cv	cv		
Caucasian Female Non-English Learner	cv	cv	cv	cv	CV	cv		
Caucasian Female English Learner with Disabilities	cv	cv	cv	cv	CV	cv		
Caucasian Female Non-English Learner with Disabilities	cv	cv	cv	cv	cv	cv		
Caucasian Female Non-English Learner without Disabilities	cv	cv	cv	cv	cv	cv		
Caucasian Male	cv	cv	cv	cv	CV	cv		
Caucasian Male with Disabilities	cv	cv	cv	cv	cv	cv		
Caucasian Male without Disabilities	cv	cv	cv	cv	cv	cv		
Caucasian Male English Learner	cv	cv	cv	cv	cv	cv		
Caucasian Male Non-English Learner	cv	cv	cv	cv	CV	CV		
Caucasian Male English Learner with Disabilities	cv	cv	cv	cv	cv	cv		
Caucasian Male English Learner without Disabilities	cv	cv	cv	cv	cv	cv		
Caucasian Male Non-English Learner with Disabilities	cv	cv	cv	cv	cv	CV		
Caucasian Male Non-English Learner without Disabilities	cv	cv	cv	cv	CV	cv		

	Mean Math VAS	Mean ELA VAS	Mean Content VAS	Mean Science VAS	Mean ELP VAS	Mean Content w/ELP VAS
Grade 8						
All	cv	cv	cv	cv	cv	CV
Students with Disabilities	cv	CV	CV	CV	cv	CV
Students without Disabilities	cv	CV	CV	CV	cv	CV
English Learner	cv	cv	cv	cv	cv	CV
Non-English Learner	cv	cv	CV	CV	cv	CV
English Learner Students with Disabilities	cv	CV	CV	CV	cv	CV
English Learner Students without Disabilities	cv	CV	cv	CV	cv	CV
Non-English Learner Students with Disabilities	cv	cv	cv	cv	cv	CV
Non-English Learner Students without Disabilities	cv	cv	CV	CV	cv	CV
Female	cv	CV	CV	CV	cv	CV
Female Students with Disabilities	cv	cv	cv	CV	cv	CV
Female Students without Disabilities	cv	cv	cv	cv	cv	CV
Female English Learner	cv	cv	CV	CV	cv	CV
Female Non-English Learner	cv	CV	CV	CV	cv	CV
Female English Learner with Disabilities	cv	cv	cv	cv	cv	CV
Female English Learner without Disabilities	cv	cv	cv	cv	cv	CV
Female Non-English Learner with Disabilities	cv	cv	CV	CV	cv	CV
Female Non-English Learner without Disabilities	cv	CV	CV	CV	cv	CV
Male	CV	CV	cv	cv	CV	CV
Male Students with Disabilities	cv	cv	cv	cv	cv	CV
Male Students without Disabilities	CV	CV	cv	cv	cv	CV
Male English Learner	cv	CV	CV	CV	cv	CV
Male Non-English Learner	CV	cv	cv	CV	cv	CV
Male English Learner with Disabilities	CV	cv	cv	cv	cv	CV
Male English Learner without Disabilities	cv	cv	CV	CV	cv	CV
Male Non-English Learner with Disabilities	CV	CV	CV	CV	CV	CV
Male Non-English Learner without Disabilities	cv	cv	cv	CV	cv	CV
African-American	cv	cv	cv	cv	cv	CV
African-American Students with Disabilities	CV	CV	cv	cv	CV	CV
African-American Students without Disabilities	CV	CV	CV	CV	cv	CV
African-American Non-English Learner	cv	cv	cv	CV	cv	CV
African-American Non-English Learner with Disabilities	cv	cv	cv	cv	cv	CV
African-American Non-English Learner without Disabilities	CV	CV	cv	cv	CV	CV
African-American Female	cv	cv	CV	CV	CV	CV
African-American Female with Disabilities	cv	cv	CV	CV	CV	CV
African-American Female without Disabilities	cv	cv	cv	cv	cv	CV

V			, 2019-2020				
Intron.park.com Fermels Poor-English Learner with Disabilities	African-American Female Non-English Learner	CV	CV			CV	CV
Friend American Formels Near English Learners without Disabilities							
interns American Males with Disabilities							
Inform American Male with Disabilities CV							
frien - American Male without Disabilities CV CV<							
Miscan-American Mote Non-English Learner with Disabilities							
Friend American Marie Non-Englight Learner with Disabilities							
fitton-American Malo Non-English Learner without Disabilities CV CV </td <td><u> </u></td> <td></td> <td></td> <td></td> <td></td> <td></td> <td></td>	<u> </u>						
Separate CV							
Spanic Students with Disabilities	9						
Sepanic English Learner CV							
Sponic Family Learner CV	•						
Repenie Non-Énglish Learner with Disabilities CV CV CV CV CV CV CV C	•					CV	CV
	· · · · · · · · · · · · · · · · · · ·	cv	cv	cv	CV	cv	cv
		cv	cv	cv	CV	CV	cv
Ispanic Non-English Learner without Disabilities CV Ispanic Female with Disabilities CV Ispanic Female with Disabilities CV CV CV CV CV CV CV CV CV Ispanic Female English Learner without Disabilities CV Ispanic Female English Learner with Disabilities CV Ispanic Female English Learner with Disabilities CV Ispanic Female English Learner with Disabilities CV Ispanic Female English Learner without Disabilities CV Ispanic Female English Learner without Disabilities CV Ispanic Female Family Hearner without Disabilities CV Ispanic Family Hearner without Disabilities CV Ispanic Family Hearner without Disabilities CV	·	CV	CV	CV			CV
Sigonale Female CV	, ,						
Ispanic Female with Disabilities							
Ilispanic Female Mighat Learner CV CV CV CV CV CV CV CV CV C	•						
Ispanic Female English Learner CV CV CV CV CV CV CV CV CV C							
	•						
	•	CV	cv	cv	cv	cv	cv
		CV	cv	cv	cv	cv	cv
	· · · · · · · · · · · · · · · · · · ·	CV	cv	cv	cv	CV	cv
	lispanic Female Non-English Learner with Disabilities	cv	cv	cv	cv	cv	cv
Ispanic Male CV	· · · · · · · · · · · · · · · · · · ·	CV	cv	cv	cv	cv	cv
	•	CV	cv	cv	cv	cv	cv
	lispanic Male with Disabilities	cv	cv	cv	cv	CV	cv
Ispanic Male Non-English Learner CV CV CV CV CV CV CV CV CV CV	lispanic Male without Disabilities	CV	cv	cv	cv	cv	cv
	lispanic Male English Learner	cv	cv	cv	cv	cv	cv
Ilspanic Mole English Learner without Disabilities	lispanic Male Non-English Learner	CV	cv	cv	cv	cv	cv
Ispanic Male Non-English Learner with Disabilities	ispanic Male English Learner with Disabilities	CV	CV	cv	cv	CV	cv
Ispanic Male Non-English Learner without Disabilities	ispanic Male English Learner without Disabilities	cv	cv	cv	cv	cv	cv
CV	lispanic Male Non-English Learner with Disabilities	CV	cv	cv	cv	cv	cv
caucasian Students with Disabilities CV C	lispanic Male Non-English Learner without Disabilities	cv	cv	cv	CV	cv	cv
Coucasian Students without Disabilities	Caucasian	CV	cv	cv	cv	CV	cv
CV CV CV CV CV CV CV CV	aucasian Students with Disabilities	cv	cv	cv	cv	cv	cv
caucasian Non-English Learner with Disabilities CV C	aucasian Students without Disabilities	cv	cv	cv	cv	cv	cv
Comparison Com	aucasian English Learner	cv	cv	cv	cv	cv	cv
aucasian English Learner with Disabilities CV C	aucasian Non-English Learner	CV	cv	cv	cv	CV	cv
caucasian Non-English Learner with Disabilities CV C	Caucasian English Learner with Disabilities	CV	cv	cv	cv	cv	cv
aucasian Non-English Learner without Disabilities CV C	aucasian English Learner without Disabilities	cv	cv	cv	cv	cv	cv
CV CV CV CV CV CV CV CV	aucasian Non-English Learner with Disabilities	CV	cv	cv	cv	cv	cv
aucasian Female with Disabilities CV C	aucasian Non-English Learner without Disabilities	CV	cv	cv	cv	cv	cv
aucasian Female without Disabilities CV C	aucasian Female	CV	cv	cv	cv	cv	cv
aucasian Female English Learner CV	aucasian Female with Disabilities	cv	cv	cv	cv	cv	cv
caucasian Female Non-English Learner with Disabilities CV C	aucasian Female without Disabilities	CV	cv	cv	cv	cv	cv
aucasian Female English Learner with Disabilities CV C							
caucasian Female Non-English Learner with Disabilities CV C							
aucasian Female Non-English Learner without Disabilities CV C	aucasian Female English Learner with Disabilities						
aucasian Male CV							
ducasian Male with Disabilities CV	aucasian Female Non-English Learner without Disabilities						
aucasian Male without Disabilities CV	aucasian Male						
daucasian Male English Learner CV							
aucasian Male Non-English Learner CV	aucasian Male without Disabilities						
aucasian Male English Learner with Disabilities CV CV CV CV CV CV aucasian Male English Learner without Disabilities CV							
aucasian Male English Learner without Disabilities CV							
caucasian Male Non-English Learner with Disabilities CV CV CV CV CV CV	aucasian Male English Learner with Disabilities						
	aucasian Male Non-English Learner with Disabilities						



		2019-2020							
	Mean Math VAS	Mean ELA VAS	Mean Content VAS	Mean Science VAS	Mean ELP VAS	Mean Content w/ELP VAS			
Grade 9									
All	cv	cv	cv	cv	cv	cv			
Students with Disabilities	cv	cv	cv	cv	CV	cv			
Students without Disabilities	cv	cv	cv	cv	cv	cv			
English Learner	CV	cv	cv	CV	cv	cv			
Non-English Learner	cv	cv	cv	cv	cv	CV			
English Learner Students with Disabilities	cv	cv	cv	cv	cv	cv			
English Learner Students without Disabilities	cv	cv	cv	cv	cv	cv			
Non-English Learner Students with Disabilities	CV	CV	CV	CV	CV	CV			
Non-English Learner Students without Disabilities	cv	CV	CV	CV	cv	CV			
Female	CV	cv	CV	CV	cv	CV			
Female Students with Disabilities	CV	CV	CV	CV	cv	CV			
Female Students without Disabilities	CV	CV	CV	CV	CV	CV			
Female English Learner	CV	cv	CV	CV	cv	CV			
Female Non-English Learner	CV	cv	CV	CV	CV	CV			
Female English Learner with Disabilities	CV	CV	CV	CV	cv	CV			
Female English Learner without Disabilities	CV	CV	CV	CV	CV	CV			
Female Non-English Learner with Disabilities	CV	cv	CV	CV	cv	CV			
Female Non-English Learner without Disabilities	CV	cv	CV	CV	cv	CV			
Male Male Male Male Male Male Male Male	CV	CV	CV	CV	CV	CV			
Male Students with Disabilities	CV	CV	CV	CV	CV	CV			
Male Students without Disabilities	CV	cv	CV	CV	cv	CV			
Male English Learner	CV	cv	CV	CV	CV	CV			
Male Non-English Learner	CV	CV	CV	CV	CV	CV			
Male English Learner with Disabilities	CV	CV	CV	CV	CV	CV			
Male English Learner without Disabilities	CV	cv	CV	CV	CV	CV			
Male Non-English Learner with Disabilities	CV	CV	CV	CV	CV	CV			
Male Non-English Learner without Disabilities	CV	CV	CV	CV	CV	CV			
African-American	CV	CV	CV	CV	CV	CV			
African-American Students with Disabilities	CV	CV	CV	CV	CV	CV			
African-American Students without Disabilities	CV	CV	CV	CV	CV	CV			
African-American Non-English Learner	CV	CV	CV	CV	CV				
African-American Non-English Learner with Disabilities	CV	CV	CV	CV	CV	CV			
African-American Non-English Learner without Disabilities	CV CV	CV	cv	CV	CV	CV			
African-American Female	CV	CV	CV			CV			
African-American Female with Disabilities	CV	CV	CV	CV	CV	CV			
African-American Female without Disabilities		CV	CV	CV	CV	CV			
African-American Female Non-English Learner	CV CV	CV	CV	CV	CV	CV			
African-American Female Non-English Learner with Disabilities	CV	CV	CV	CV	CV	CV			
African-American Female Non-English Learner without Disabilities African-American Male	CV	CV	CV	CV	CV	CV			
	CV	CV	CV	CV	CV	CV			
African-American Male with Disabilities African-American Male without Disabilities	CV	CV	CV	CV	CV	CV			
African-American Male Without Disabilities African-American Male Non-English Learner	CV	CV	CV	CV	CV	CV			
9	CV	CV	CV	CV	CV	CV			
African-American Male Non-English Learner with Disabilities African-American Male Non-English Learner without Disabilities	CV	CV	CV	CV	CV	CV			
Hispanic	CV	CV	CV	CV	CV	CV			
'	cv	CV	CV	CV	CV	CV			
Hispanic Students with Disabilities Hispanic Students without Disabilities	CV	CV	CV	CV	CV	CV			
Hispanic Students Without Disabilities Hispanic English Learner	CV	CV	CV	CV	CV	CV			
• -	CV	CV	CV	CV	CV	CV			
Hispanic Non-English Learner Hispanic English Learner with Disabilities	CV	CV	CV	CV	CV	CV			
Hispanic English Learner with Disabilities Hispanic English Learner without Disabilities	CV	CV	CV	CV	CV	CV			
•	CV	CV	CV	CV	CV	CV			
Hispanic Non-English Learner with Disabilities Hispanic Non-English Learner without Disabilities	CV	CV	CV	CV	CV	CV			
	C V	CV							
•	CV	CV	CV	CV	CV	CV			
Hispanic Female Hispanic Female with Disabilities	CV CV	CV	cv	CV	CV	CV CV			



	2019-2020					
Hispanic Female English Learner	cv	CV	cv	CV	CV	CV
Hispanic Female Non-English Learner	CV	cv	cv	CV	CV	cv
Hispanic Female English Learner with Disabilities	cv	cv	cv	cv	cv	cv
Hispanic Female English Learner without Disabilities	CV	CV	CV	CV	CV	CV
Hispanic Female Non-English Learner with Disabilities	CV	CV	CV	CV	CV	CV
Hispanic Female Non-English Learner without Disabilities	CV	cv	cv	cv	cv	cv
Hispanic Male	cv	cv	cv	cv	CV	CV
Hispanic Male with Disabilities	cv	cv	cv	cv	cv	cv
Hispanic Male without Disabilities	cv	cv	cv	cv	cv	cv
Hispanic Male English Learner	cv	cv	cv	cv	cv	cv
Hispanic Male Non-English Learner	cv	cv	cv	cv	cv	CV
Hispanic Male English Learner with Disabilities	cv	cv	cv	cv	cv	cv
Hispanic Male English Learner without Disabilities	cv	cv	cv	cv	cv	cv
Hispanic Male Non-English Learner with Disabilities	cv	cv	cv	cv	cv	cv
Hispanic Male Non-English Learner without Disabilities	cv	cv	cv	cv	cv	cv
Caucasian	cv	CV	cv	cv	cv	cv
Caucasian Students with Disabilities	CV	CV	cv	CV	cv	cv
Caucasian Students without Disabilities	cv	cv	cv	cv	cv	cv
Caucasian English Learner	cv	cv	cv	cv	cv	cv
Caucasian Non-English Learner	cv	CV	cv	cv	cv	cv
Caucasian English Learner with Disabilities	CV	CV	cv	CV	cv	CV
Caucasian English Learner without Disabilities	cv	cv	cv	cv	cv	cv
Caucasian Non-English Learner with Disabilities	cv	cv	cv	cv	cv	cv
Caucasian Non-English Learner without Disabilities	cv	cv	cv	cv	cv	cv
Caucasian Female	cv	CV	CV	cv	CV	CV
Caucasian Female with Disabilities	cv	cv	cv	cv	CV	cv
Caucasian Female without Disabilities	cv	cv	cv	cv	cv	cv
Caucasian Female English Learner	CV	cv	CV	cv	cv	cv
Caucasian Female Non-English Learner	CV	CV	CV	CV	CV	CV
Caucasian Female English Learner with Disabilities	cv	cv	cv	cv	CV	cv
Caucasian Female Non-English Learner with Disabilities	cv	cv	cv	cv	cv	cv
Caucasian Female Non-English Learner without Disabilities	CV	cv	CV	cv	cv	cv
Caucasian Male	CV	CV	CV	CV	CV	CV
Caucasian Male with Disabilities	CV	cv	cv	cv	cv	cv
Caucasian Male without Disabilities	CV	cv	cv	cv	cv	cv
Caucasian Male English Learner	CV	CV	cv	cv	cv	cv
Caucasian Male Non-English Learner	CV	cv	CV	CV	CV	cv
Caucasian Male English Learner with Disabilities	CV	cv	cv	cv	cv	cv
Caucasian Male English Learner without Disabilities	cv	cv	cv	cv	cv	cv
Caucasian Male Non-English Learner with Disabilities	cv	cv	cv	cv	cv	cv
Caucasian Male Non-English Learner without Disabilities	CV	cv	cv	cv	cv	cv
	Mean	Mean	Mean	Mean	Mean	Mean Content

	Mean Math VAS	Mean ELA VAS	Content VAS	Science VAS	Mean ELP VAS	Content w/ELP VAS
Grade 10						
All	CV	CV	cv	cv	cv	CV
Students with Disabilities	CV	CV	CV	cv	CV	CV
Students without Disabilities	CV	CV	cv	CV	CV	CV
English Learner	cv	CV	cv	cv	CV	CV
Non-English Learner	CV	CV	cv	cv	CV	CV
English Learner Students with Disabilities	CV	CV	CV	cv	CV	CV
English Learner Students without Disabilities	CV	CV	cv	CV	CV	CV
Non-English Learner Students with Disabilities	cv	CV	cv	cv	CV	CV
Non-English Learner Students without Disabilities	cv	CV	cv	cv	CV	cv
Female	CV	CV	CV	CV	CV	CV
Female Students with Disabilities	CV	CV	cv	CV	CV	CV
Female Students without Disabilities	cv	cv	cv	cv	CV	cv
Female English Learner	cv	cv	cv	cv	CV	CV
Female Non-English Learner	cv	cv	cv	cv	cv	CV
Female English Learner with Disabilities	cv	cv	cv	cv	cv	CV
Female English Learner without Disabilities	cv	cv	cv	cv	cv	cv

2019-2020	2019-2020	
cv	CV CV CV CV	cv cv
cv		CV CV
cv		CV CV
cv	cv cv cv cv	CV CV
cv	cv cv cv cv	cv cv
cv	cv cv cv cv	cv cv
cv	cv cv cv cv	cv cv
cv	cv cv cv cv	cv cv
cv	CV CV CV CV	cv cv



		2019-2020					
Caucasian English Learner without Disabilities	cv	cv	cv	cv	cv	cv	
Caucasian Non-English Learner with Disabilities	cv	CV	cv	cv	cv	cv	
Caucasian Non-English Learner without Disabilities	cv	cv	cv	cv	cv	cv	
Caucasian Female	cv	cv	cv	cv	cv	cv	
Caucasian Female with Disabilities	cv	cv	cv	cv	cv	cv	
Caucasian Female without Disabilities	cv	cv	cv	cv	cv	cv	
Caucasian Female English Learner	cv	cv	cv	cv	cv	cv	
Caucasian Female Non-English Learner	cv	cv	cv	cv	cv	cv	
Caucasian Female English Learner with Disabilities	cv	cv	cv	cv	cv	cv	
Caucasian Female Non-English Learner with Disabilities	cv	cv	cv	cv	cv	cv	
Caucasian Female Non-English Learner without Disabilities	cv	cv	cv	cv	cv	cv	
Caucasian Male	cv	cv	cv	cv	cv	cv	
Caucasian Male with Disabilities	cv	cv	cv	cv	cv	cv	
Caucasian Male without Disabilities	cv	cv	cv	cv	cv	cv	
Caucasian Male English Learner	cv	cv	cv	cv	cv	cv	
Caucasian Male Non-English Learner	cv	cv	cv	cv	cv	cv	
Caucasian Male English Learner with Disabilities	cv	CV	cv	cv	cv	cv	
Caucasian Male English Learner without Disabilities	cv	cv	cv	cv	cv	cv	
Caucasian Male Non-English Learner with Disabilities	cv	cv	cv	cv	cv	cv	
Caucasian Male Non-English Learner without Disabilities	cv	cv	cv	cv	cv	cv	

	Mean Math VAS	Mean ELA VAS	Mean Content VAS	Mean Science VAS	Mean ELP VAS	Mean Content w/ELP VAS
Grade 11						
All	cv	cv	cv	cv	cv	CV
Students with Disabilities	CV	cv	cv	cv	CV	CV
Students without Disabilities	cv	cv	cv	cv	CV	CV
English Learner	cv	cv	CV	cv	CV	CV
Non-English Learner	cv	cv	cv	cv	cv	CV
English Learner Students with Disabilities	CV	cv	cv	cv	CV	CV
English Learner Students without Disabilities	cv	cv	cv	cv	CV	CV
Non-English Learner Students with Disabilities	cv	cv	cv	cv	CV	CV
Non-English Learner Students without Disabilities	cv	cv	cv	cv	cv	CV
Female	cv	cv	cv	cv	CV	CV
Female Students with Disabilities	cv	cv	cv	cv	CV	CV
Female Students without Disabilities	cv	cv	cv	cv	CV	CV
Female English Learner	cv	cv	cv	cv	cv	CV
Female Non-English Learner	cv	cv	cv	cv	CV	CV
Female English Learner with Disabilities	cv	cv	cv	cv	CV	CV
Female English Learner without Disabilities	CV	cv	cv	CV	CV	CV
Female Non-English Learner with Disabilities	cv	cv	cv	cv	CV	CV
Female Non-English Learner without Disabilities	cv	cv	cv	cv	CV	CV
Male	cv	cv	cv	cv	CV	CV
Male Students with Disabilities	cv	cv	cv	CV	CV	CV
Male Students without Disabilities	CV	cv	cv	cv	CV	CV
Male English Learner	CV	cv	cv	cv	CV	CV
Male Non-English Learner	CV	CV	cv	CV	CV	CV
Male English Learner with Disabilities	CV	cv	cv	CV	CV	CV
Male English Learner without Disabilities	CV	cv	cv	cv	CV	CV
Male Non-English Learner with Disabilities	cv	cv	cv	cv	CV	CV
Male Non-English Learner without Disabilities	CV	CV	cv	CV	CV	CV
African-American	CV	cv	cv	CV	CV	CV
African-American Students with Disabilities	CV	cv	cv	cv	CV	CV
African-American Students without Disabilities	CV	cv	cv	cv	CV	CV
African-American Non-English Learner	CV	CV	cv	CV	CV	CV
African-American Non-English Learner with Disabilities	CV	cv	cv	CV	cv	CV
African-American Non-English Learner without Disabilities	CV	cv	cv	CV	cv	CV
African-American Female	CV	cv	cv	CV	cv	cv
African-American Female with Disabilities	CV	CV	cv	CV	CV	CV
African-American Female without Disabilities	CV	cv	cv	CV	CV	CV
African-American Female Non-English Learner	cv	cv	cv	CV	CV	cv

				019-2020		
African-American Female Non-English Learner with Disabilities	CV	cv	cv	CV	CV	CV
African-American Female Non-English Learner with Disabilities	CV	cv	CV	CV	CV	CV
African-American Male	cv	cv	cv	cv	cv	cv
African-American Male with Disabilities	CV	cv	cv	cv	cv	cv
African-American Male without Disabilities	cv	cv	cv	cv	cv	cv
African-American Male Non-English Learner	cv	cv	cv	cv	cv	cv
African-American Male Non-English Learner with Disabilities	CV	cv	cv	cv	cv	cv
African-American Male Non-English Learner without Disabilities	cv	cv	cv	cv	cv	cv
Hispanic	cv	cv	cv	cv	cv	cv
Hispanic Students with Disabilities	cv	cv	cv	cv	cv	cv
Hispanic Students without Disabilities	cv	cv	cv	cv	cv	cv
Hispanic English Learner	cv	cv	cv	cv	cv	cv
Hispanic Non-English Learner	cv	cv	cv	cv	cv	cv
Hispanic English Learner with Disabilities	cv	cv	cv	cv	cv	cv
Hispanic English Learner without Disabilities	cv	cv	cv	cv	cv	cv
Hispanic Non-English Learner with Disabilities	cv	cv	cv	cv	cv	cv
Hispanic Non-English Learner without Disabilities	cv	cv	cv	cv	cv	cv
Hispanic Female	cv	cv	cv	cv	cv	cv
Hispanic Female with Disabilities	cv	cv	cv	cv	cv	cv
Hispanic Female without Disabilities	CV	CV	CV	CV	CV	CV
Hispanic Female English Learner	CV	CV	CV	CV	CV	CV
Hispanic Female Non-English Learner	CV	CV	CV	CV	CV	CV
Hispanic Female English Learner with Disabilities	CV	cv	cv	cv	CV	CV
Hispanic Female English Learner without Disabilities	CV	cv	CV	CV	CV	CV
Hispanic Female Non-English Learner with Disabilities	CV	cv	CV	CV	cv	cv
Hispanic Female Non-English Learner without Disabilities	CV	cv	CV	CV	CV	cv
Hispanic Male	cv	cv	cv	cv	cv	cv
Hispanic Male with Disabilities	cv	cv	cv	cv	cv	cv
Hispanic Male without Disabilities	cv	cv	cv	cv	cv	cv
Hispanic Male English Learner	cv	cv	cv	cv	cv	cv
Hispanic Male Non-English Learner	cv	cv	cv	cv	cv	cv
Hispanic Male English Learner with Disabilities	cv	cv	cv	cv	cv	cv
Hispanic Male English Learner without Disabilities	CV	cv	cv	cv	cv	cv
Hispanic Male Non-English Learner with Disabilities	cv	cv	cv	cv	cv	cv
Hispanic Male Non-English Learner without Disabilities	cv	cv	cv	cv	cv	cv
Caucasian	cv	cv	cv	cv	cv	cv
Caucasian Students with Disabilities	cv	cv	cv	cv	cv	cv
Caucasian Students without Disabilities	cv	cv	cv	cv	cv	cv
Caucasian English Learner	cv	cv	cv	cv	cv	cv
Caucasian Non-English Learner	cv	cv	cv	cv	cv	cv
Caucasian English Learner with Disabilities	cv	cv	cv	cv	cv	cv
Caucasian English Learner without Disabilities	cv	cv	cv	cv	cv	cv
Caucasian Non-English Learner with Disabilities	cv	cv	cv	cv	cv	cv
Caucasian Non-English Learner without Disabilities	cv	cv	cv	cv	cv	cv
Caucasian Female	cv	cv	cv	cv	cv	cv
Caucasian Female with Disabilities	cv	cv	cv	cv	cv	cv
Caucasian Female without Disabilities	cv	cv	cv	cv	cv	cv
Caucasian Female English Learner	cv	cv	cv	cv	cv	cv
Caucasian Female Non-English Learner	CV	cv	CV	CV	CV	CV
Caucasian Female English Learner with Disabilities	CV	cv	CV	CV	CV	CV
Caucasian Female Non-English Learner with Disabilities	cv	cv	CV	cv	CV	cv
Caucasian Female Non-English Learner with Disabilities	CV	CV	CV	CV	CV	CV
Caucasian Male	CV	cv	CV	CV	CV	cv
Caucasian Male with Disabilities	CV	cv	cv	cv	cv	cv
Caucasian Male with Disabilities Caucasian Male without Disabilities	CV	CV	CV	CV	CV	cv
Caucasian Male English Learner	CV	CV	CV	CV	CV	cv
Caucasian Male Ron-English Learner Caucasian Male Ron-English Learner	CV	CV	CV	CV	CV	CV
Caucasian Male English Learner with Disabilities	CV	CV	CV	CV	CV	CV
Caucasian Male English Learner with Disabilities Caucasian Male English Learner without Disabilities	CV	CV	CV	CV	CV	cv
Caucasian Male Ron-English Learner with Disabilities Caucasian Male Non-English Learner with Disabilities	CV	CV	CV	CV	CV	CV
Caucasian Male Non-English Learner with Disabilities Caucasian Male Non-English Learner without Disabilities	CV	CV	CV	CV	CV	CV
Caacasian male Non-English Learner without Disabilities	CV	CV	C V	CV	- v	CV

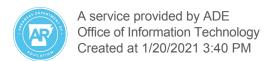


	2019-2020							
	Mean Math VAS	Mean ELA VAS	Mean Content VAS	Mean Science VAS	Mean ELP VAS	Mean Content w/ELP VAS		
Grade 12								
All	CV	cv	cv	cv	cv	CV		
Students with Disabilities	CV	cv	cv	cv	cv	CV		
Students without Disabilities	CV	cv	cv	cv	cv	CV		
English Learner	CV	cv	cv	cv	cv	cv		
Non-English Learner	CV	cv	cv	cv	cv	CV		
English Learner Students with Disabilities	CV	cv	CV	CV	CV	cv		
English Learner Students without Disabilities	CV	CV	CV	CV	CV	CV		
Non-English Learner Students with Disabilities	CV	CV	CV	CV	CV	CV		
Non-English Learner Students without Disabilities	CV	CV	CV	CV	CV	CV		
Female	cv cv	cv	CV	CV	CV	cv		
Female Students with Disabilities Female Students without Disabilities	CV	CV	CV	CV	CV	CV		
Female English Learner	CV	CV	CV	CV	CV	CV		
Female Non-English Learner	CV	CV	CV	CV	CV	CV		
Female English Learner with Disabilities	CV	CV	CV	CV	CV	CV		
Female English Learner without Disabilities	CV	CV	CV	CV	CV	CV		
Female Non-English Learner with Disabilities	CV	CV	CV	CV	CV	CV		
Female Non-English Learner without Disabilities	CV	CV	CV	CV	CV	CV		
Male	CV	CV	CV	CV	CV	CV		
Male Students with Disabilities	CV	CV	CV	CV	CV	CV		
Male Students with Disabilities Male Students without Disabilities	CV	CV	cv	CV	CV	CV		
Male English Learner	CV	CV	cv	cv	cv	CV		
Male Non-English Learner	CV	CV	cv	cv	cv	cv		
Male English Learner with Disabilities	CV	CV	CV	CV	CV	CV		
Male English Learner with Disabilities Male English Learner without Disabilities	CV	CV	CV	CV	CV	CV		
Male Non-English Learner with Disabilities	cv	cv	cv	cv	cv	CV		
Male Non-English Learner without Disabilities	CV	CV	cv	cv	cv	cv		
African-American	CV	cv	cv	cv	CV	cv		
African-American Students with Disabilities	cv	cv	cv	cv	cv	cv		
African-American Students without Disabilities	cv	cv	cv	cv	cv	cv		
African-American Non-English Learner	cv	cv	cv	cv	cv	cv		
African-American Non-English Learner with Disabilities	cv	cv	cv	cv	cv	cv		
African-American Non-English Learner without Disabilities	cv	cv	cv	CV	cv	cv		
African-American Female	CV	CV	cv	CV	CV	cv		
African-American Female with Disabilities	CV	CV	CV	cv	cv	CV		
African-American Female without Disabilities	cv	cv	cv	cv	CV	cv		
African-American Female Non-English Learner	cv	cv	cv	cv	CV	cv		
African-American Female Non-English Learner with Disabilities	CV	cv	cv	cv	cv	cv		
African-American Female Non-English Learner without Disabilities	CV	CV	cv	cv	CV	cv		
African-American Male	CV	CV	cv	cv	CV	CV		
African-American Male with Disabilities	CV	cv	cv	cv	cv	cv		
African-American Male without Disabilities	CV	cv	cv	cv	cv	cv		
African-American Male Non-English Learner	CV	cv	cv	cv	CV	cv		
African-American Male Non-English Learner with Disabilities	CV	cv	cv	cv	cv	cv		
African-American Male Non-English Learner without Disabilities	CV	cv	cv	cv	cv	cv		
Hispanic	CV	CV	cv	cv	cv	cv		
Hispanic Students with Disabilities	CV	cv	cv	cv	CV	cv		
Hispanic Students without Disabilities	cv	cv	cv	cv	cv	cv		
Hispanic English Learner	cv	cv	cv	cv	cv	cv		
Hispanic Non-English Learner	CV	cv	cv	cv	cv	cv		
Hispanic English Learner with Disabilities	cv	cv	cv	cv	CV	CV		
Hispanic English Learner without Disabilities	cv	cv	cv	cv	cv	cv		
Hispanic Non-English Learner with Disabilities	cv	cv	cv	cv	cv	cv		
Hispanic Non-English Learner without Disabilities	CV	cv	cv	cv	cv	cv		
Hispanic Female	cv	cv	cv	cv	cv	CV		
Hispanic Female with Disabilities	cv	cv	cv	cv	cv	cv		
Hispanic Female without Disabilities	cv	cv	cv	cv	cv	cv		

				2019	-2020		
Hispanic Female English Learner	C\	,	CV	CV	CV	CV	cv
Hispanic Female Non-English Learner	C\	,	cv	cv	CV	CV	CV
Hispanic Female English Learner with Disabilities	C\	,	cv	cv	cv	cv	cv
Hispanic Female English Learner without Disabilities	C\	,	CV	CV	CV	CV	CV
Hispanic Female Non-English Learner with Disabilities	C\	,	CV	CV	CV	CV	CV
Hispanic Female Non-English Learner without Disabilities	C\	,	cv	cv	CV	CV	CV
Hispanic Male	C\	,	cv	cv	cv	cv	cv
Hispanic Male with Disabilities	C\	,	cv	cv	cv	CV	cv
Hispanic Male without Disabilities	C\	,	cv	cv	cv	CV	CV
Hispanic Male English Learner	C\	,	cv	cv	cv	CV	CV
Hispanic Male Non-English Learner	C\	,	cv	cv	cv	CV	cv
Hispanic Male English Learner with Disabilities	C\	,	cv	cv	cv	cv	cv
Hispanic Male English Learner without Disabilities	C\	,	cv	cv	cv	cv	cv
Hispanic Male Non-English Learner with Disabilities	C\	,	cv	cv	cv	cv	cv
Hispanic Male Non-English Learner without Disabilities	C\	,	cv	cv	cv	cv	cv
Caucasian	C\	/	cv	cv	cv	CV	CV
Caucasian Students with Disabilities	C\	/	cv	cv	cv	CV	CV
Caucasian Students without Disabilities	C\	/	cv	cv	cv	CV	CV
Caucasian English Learner	C\	,	cv	cv	cv	cv	cv
Caucasian Non-English Learner	C\	/	cv	cv	cv	CV	CV
Caucasian English Learner with Disabilities	C\	/	cv	cv	cv	CV	CV
Caucasian English Learner without Disabilities	C\	,	cv	cv	cv	CV	CV
Caucasian Non-English Learner with Disabilities	C\	/	cv	cv	cv	cv	cv
Caucasian Non-English Learner without Disabilities	C\	<i>'</i>	cv	cv	cv	CV	cv
Caucasian Female	C\	<i>'</i>	cv	cv	cv	CV	CV
Caucasian Female with Disabilities	C/	<i>'</i>	cv	cv	CV	cv	CV
Caucasian Female without Disabilities	C\	,	cv	cv	cv	CV	cv
Caucasian Female English Learner	C\	<i>'</i>	cv	cv	cv	CV	cv
Caucasian Female Non-English Learner	C\	<i>'</i>	cv	cv	cv	CV	CV
Caucasian Female English Learner with Disabilities	C\	,	cv	cv	cv	CV	CV
Caucasian Female Non-English Learner with Disabilities	C\	<i>'</i>	cv	cv	cv	CV	cv
Caucasian Female Non-English Learner without Disabilities	C\	<i>'</i>	cv	cv	cv	CV	cv
Caucasian Male	C\	<i>'</i>	CV	cv	CV	CV	CV
Caucasian Male with Disabilities	C\	,	cv	cv	cv	CV	CV
Caucasian Male without Disabilities	C\	<i>'</i>	cv	cv	cv	CV	cv
Caucasian Male English Learner	C\	<i>'</i>	cv	cv	cv	CV	cv
Caucasian Male Non-English Learner	C\	<i>'</i>	CV	CV	CV	CV	CV
Caucasian Male English Learner with Disabilities	C\	<i>'</i>	cv	cv	cv	cv	cv
Caucasian Male English Learner without Disabilities	C\		cv	cv	cv	cv	CV
Caucasian Male Non-English Learner with Disabilities	C\	,	cv	cv	cv	CV	CV
Caucasian Male Non-English Learner without Disabilities	C\	1	CV	CV	cv	cv	CV
		Mean	Mean	Mean	Mean	Mean	Mean Content

	Mean Math VAS	Mean ELA VAS	Mean Content VAS	Mean Science VAS	Mean ELP VAS	Content w/ELP VAS
All Grades						
All	cv	cv	cv	cv	CV	cv
Students with Disabilities	cv	cv	CV	CV	CV	CV
Students without Disabilities	cv	cv	cv	cv	CV	cv
English Learner	cv	cv	cv	cv	CV	cv
Non-English Learner	cv	cv	cv	cv	CV	cv
English Learner Students with Disabilities	CV	cv	cv	cv	CV	cv
English Learner Students without Disabilities	cv	cv	cv	cv	CV	cv
Non-English Learner Students with Disabilities	cv	cv	cv	cv	CV	cv
Non-English Learner Students without Disabilities	cv	cv	cv	cv	CV	cv
Female	CV	cv	cv	cv	CV	cv
Female Students with Disabilities	cv	cv	cv	cv	CV	cv
Female Students without Disabilities	cv	cv	cv	cv	CV	cv
Female English Learner	cv	cv	cv	cv	CV	cv
Female Non-English Learner	cv	cv	CV	CV	CV	CV
Female English Learner with Disabilities	cv	cv	cv	CV	cv	cv
Female English Learner without Disabilities	cv	cv	cv	cv	cv	cv

				019-2020		
emale Non-English Learner with Disabilities	cv	cv	cv	cv	cv	cv
emale Non-English Learner without Disabilities	cv	cv	cv	cv	cv	cv
Agle	cv	cv	cv	cv	cv	cv
Male Students with Disabilities	cv	cv	cv	cv	cv	cv
Male Students without Disabilities	cv	cv	cv	cv	cv	cv
Male English Learner	cv	cv	cv	cv	cv	cv
Male Non-English Learner	cv	cv	cv	cv	cv	cv
Male English Learner with Disabilities	cv	CV	CV	CV	CV	CV
3	CV	CV	CV	CV	CV	CV
Male English Learner without Disabilities	CV	CV	CV	CV	CV	CV
fale Non-English Learner with Disabilities						
Male Non-English Learner without Disabilities	CV	cv	CV	CV	CV	CV
frican-American	cv	CV	cv	CV	CV	CV
frican-American Students with Disabilities	cv	cv	cv	CV	CV	CV
frican-American Students without Disabilities	CV	CV	cv	CV	CV	cv
frican-American Non-English Learner	cv	cv	cv	cv	cv	cv
frican-American Non-English Learner with Disabilities	cv	cv	cv	cv	cv	cv
frican-American Non-English Learner without Disabilities	cv	CV	cv	CV	cv	cv
frican-American Female	cv	cv	cv	cv	cv	cv
frican-American Female with Disabilities	cv	cv	cv	cv	cv	cv
frican-American Female without Disabilities	cv	cv	cv	cv	cv	cv
rfrican-American Female Non-English Learner	cv	cv	cv	CV	CV	cv
frican-American Female Non-English Learner with Disabilities	cv	cv	cv	cv	cv	cv
frican-American Female Non-English Learner without Disabilities	cv	cv	cv	cv	cv	cv
African-American Male	cv	cv	cv	cv	cv	cv
African-American Male with Disabilities	CV	CV	cv	CV	CV	cv
African-American Male without Disabilities	cv	cv	cv	CV	cv	cv
sfrican-American Male Non-English Learner	cv	cv	cv	cv	cv	cv
African-American Male Non-English Learner with Disabilities	cv	cv	cv	cv	cv	cv
African-American Male Non-English Learner without Disabilities	cv	cv	CV	cv	cv	cv
dispanic	cv	cv	cv	cv	cv	cv
lispanic Students with Disabilities	cv	cv	cv	cv	cv	CV
lispanic Students with Disabilities	CV	CV	CV	CV	CV	CV
•	CV	CV	CV	CV	CV	CV
lispanic English Learner		CV				CV
dispanic Non-English Learner	cv		CV	CV	CV	
dispanic English Learner with Disabilities	CV	CV	cv	CV	CV	cv
dispanic English Learner without Disabilities	CV	CV	CV	C۷	CV	cv
dispanic Non-English Learner with Disabilities	CV	CV	cv	CV	CV	cv
lispanic Non-English Learner without Disabilities	cv	cv	cv	cv	cv	cv
dispanic Female	cv	cv	cv	cv	cv	cv
fispanic Female with Disabilities	cv	cv	cv	cv	cv	cv
lispanic Female without Disabilities	cv	cv	cv	CV	cv	cv
lispanic Female English Learner	cv	cv	cv	cv	cv	cv
lispanic Female Non-English Learner	cv	cv	cv	cv	cv	cv
lispanic Female English Learner with Disabilities	cv	cv	cv	cv	cv	cv
lispanic Female English Learner without Disabilities	CV	cv	cv	cv	cv	cv
lispanic Female Non-English Learner with Disabilities	cv	cv	cv	cv	cv	cv
lispanic Female Non-English Learner without Disabilities	cv	cv	cv	cv	cv	cv
lispanic Male	cv	cv	cv	cv	cv	cv
lispanic Male with Disabilities	CV	CV	cv	CV	CV	cv
dispanic Male without Disabilities	cv	cv	cv	cv	cv	cv
dispanic Male English Learner	cv	cv	cv	cv	cv	cv
lispanic Male Non-English Learner	cv	cv	cv	cv	CV	cv
lispanic Male Roll-English Learner with Disabilities	cv	cv	CV	CV	CV	CV
lispanic Male English Learner with Disabilities	CV	CV	CV	CV	CV	CV
lispanic Male English Learner without Disabilities	CV	CV	CV	CV	CV	CV
, ,		CV	CV	CV	CV	CV
lispanic Male Non-English Learner without Disabilities	CV					
Caucasian	cv	CV	CV	CV	CV	CV
aucasian Students with Disabilities	cv	CV	cv	CV	CV	cv
		CV	cv	CV	CV	cv
aucasian Students without Disabilities	cv					
aucasian Students without Disabilities aucasian English Learner aucasian Non-English Learner	CV CV	CV CV	CV CV	CV CV	CV	CV CV



				019-2020		
Caucasian English Learner without Disabilities	CV	cv	cv	cv	cv	cv
Caucasian Non-English Learner with Disabilities	CV	cv	cv	cv	cv	CV
Caucasian Non-English Learner without Disabilities	CV	cv	cv	cv	cv	cv
Caucasian Female	CV	cv	cv	cv	CV	cv
Caucasian Female with Disabilities	CV	cv	cv	cv	cv	cv
Caucasian Female without Disabilities	CV	cv	cv	cv	cv	CV
Caucasian Female English Learner	CV	cv	cv	cv	cv	cv
Caucasian Female Non-English Learner	CV	cv	cv	cv	CV	cv
Caucasian Female English Learner with Disabilities	CV	cv	cv	cv	cv	cv
Caucasian Female Non-English Learner with Disabilities	CV	cv	cv	cv	cv	CV
Caucasian Female Non-English Learner without Disabilities	CV	cv	cv	cv	cv	cv
Caucasian Male	CV	cv	cv	cv	cv	cv
Caucasian Male with Disabilities	CV	cv	cv	cv	CV	cv
Caucasian Male without Disabilities	CV	cv	cv	cv	cv	CV
Caucasian Male English Learner	CV	cv	cv	cv	cv	cv
Caucasian Male Non-English Learner	CV	cv	cv	cv	cv	cv
Caucasian Male English Learner with Disabilities	CV	cv	CV	cv	CV	CV
Caucasian Male English Learner without Disabilities	CV	cv	CV	cv	CV	CV
Caucasian Male Non-English Learner with Disabilities	CV	cv	cv	cv	CV	cv
Caucasian Male Non-English Learner without Disabilities	CV	cv	cv	cv	cv	cv