





## 





Thank you for purchasing this "Identifying Feelings/How Does He/She Feel and Why?" activity.

This activity focuses on the feelings happy, sad, angry, confused, surprised, excited, proud, and scared with the use of twelve situational pictures, with a short listening selection, a fill-in sentence and feelings visual icon choices. The student is to identify the feeling of the character and the reason for those feelings. The feelings icons on each page provides the student with a visual cue to help him/her decide how the character feels. The "reason for the character's feelings" is underlined within the listening selection to provide another visual cue. The last page is a bigger version of the feelings visual that you can use in conjunction with the other pages, in case the student needs larger icons.

Thank you! CMaterial Girl (Susan Willis)



### Preparation & Use

#### You will need:

- ♦ Printer
- ♦ Standard White Printer Paper, 8.5" x 11"
- ♦ Laminate for 13 pages.

Prepare by printing and laminating the 13 activity pages.



#### Use:


- Read the short listening selection. With the appropriate support, talk about the situation in the story/picture. Ask the student to look at the face of the character and ask about the feelings.
- Proceed to read the fill-in sentence and prompt the student for the "feelings" and "reason for the feelings."
- Keep practicing these pages with the student and adjust your support as needed. Eventually, the student should be able to say the fill-in sentence on his/ her own.
- Answer Key: happy, angry, excited, silly, proud, sad, confused, surprised, scared, excited, sad, embarrassed.



How Does He/She

Feel and Why?

(happy, sad, angry, embarrassed, excited, confused, surprised, scared)





Created by MaterialGirl, (Susan Aoki-Willis)






Andrew feels \_\_\_\_\_ because \_\_\_\_\_.






Joe feels \_\_\_\_\_because \_\_\_\_\_.





Cindy feels \_\_\_\_\_\_ because \_\_\_\_\_.






John makes a funny face at Kim and she laughs. <u>He</u> loves to make people laugh.

John feels \_\_\_\_\_ because \_\_\_\_\_.






Lucy jumps up and down, when she finds out <u>she is</u> "student of the month."

Lucy feels \_\_\_\_\_ because \_\_\_\_\_.






Maria bought a green popsicle at the store. She was about to eat it, when she dropped the popsicle on the floor.

Maria feels \_\_\_\_\_ because \_\_\_\_\_






Nick's teacher read a book about plants. There was so much information, and <u>he</u> does not understand the lesson.

Nick feels \_\_\_\_\_ because \_\_\_\_\_





Karen feels \_\_\_\_\_ because \_\_\_\_\_.





Chris feels \_\_\_\_\_\_ because \_\_\_\_\_\_.







Kathy loves farm animals. Today, she is going on a field trip to the farm! She can hardly wait to pet the goats.




Kathy feels \_\_\_\_\_ because \_\_\_\_\_.





Carlos feels \_\_\_\_\_\_ because \_\_\_\_\_\_.






Anthony didn't see the banana peel when he stepped on it.
Children laughed, as he slipped on the banana peel.

Anthony feels \_\_\_\_\_ because \_\_\_\_\_.







### CREDITS

Check out these fabulous resources I use for fonts, clipart, borders, and wallpaper.

Smarty Symbols

This document was largely created using Smarty Symbols. Smarty Symbols is a registered Trademark of Smarty Ears, 2013. All rights reserved to Smarty Ears. I have a subscription for commercial use.

















The Picture Communication Symbols © 1981-2010 by Mayer-Johnson LLC. All Rights Reserved Worldwide. Used with permission.

Boardmaker™ is a trademark of Mayer-Johnson LLC.

In addition, please include the following company information in the resource section of your documentation:

Mayer-Johnson

2 100 Wharton Street

Suite 400

Pittsburgh, PA 15203

Phone: I (800) 588-4548 Fax: I (866) 585-6260

Email: mayer-johnson.usa@mayer-johnson.com

Web site: www.mayer-johnson.com

Speech MaterialGirl (Susan Willis), 2014

©Speech MaterialGirl (Susan Willis), 2015

# Thank you for your purchase.



In the case that you see a typo or error in any of my products, please notify me immediately and I will be sure to fix it for you. Contact me at <u>kayowillis@gmail.com</u> for any comments, requests, questions and suggestions.

The activities I produce are the intellectual property of Susan Willis for @Speech MaterialGirl. They are for use of the purchaser only to use with his/her students or children. This product was a digital download purchase from @Speech MaterialGirl on TeachersPayTeachers. It is bound by copyright laws. Redistribution, editing, and/or selling of this is strictly prohibited and violations are subject to penalties of the Digital Millennium Copyright Act.

You may show previews of my products on your blog, but please credit me and provide a link back to my store. Thanks again for your purchase at http://www.teacherspayteachers.com/Store/Speech-Materialgirl

My hope is that my activities will help children in their classroom and beyond. If you like this product, I would so appreciate if you leave positive feedback.

©Speech Material Girl (Susan Willis)

www.teacherspayteachers.com/Store/Speech-Materialgirlhttps://www.facebook.com/pages/Speech-MaterialGirl/403297946493175http://speechmaterialgirl.blogspot.com/

©Speech MaterialGirl (Susan Willis), 2015