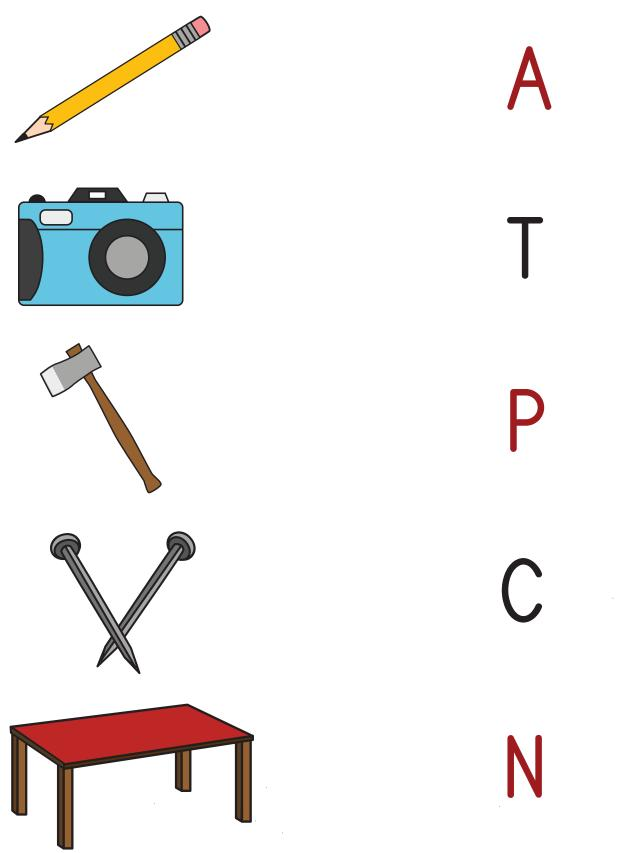
BEGINNING SOUNDS


Draw a line to match each picture with the letter that makes its beginning sound.





Beginning Sounds r, s, t


Say the name of each picture aloud. Circle the beginning sound.





Beginning Letter Sounds: Matching


Match the items that have the same beginning sound.






Beginning Letter Sounds

Name each picture and circle the letter for its beginning sound.




Uppercase Alphabet in Color

Have fun coloring in each uppercase letter with a different color of your choice. For extra fun, outline each letter with multiple different colors to create a rainbow effect!



Match the Sounds

Draw a line from each picture to the letter that matches its beginning sound.





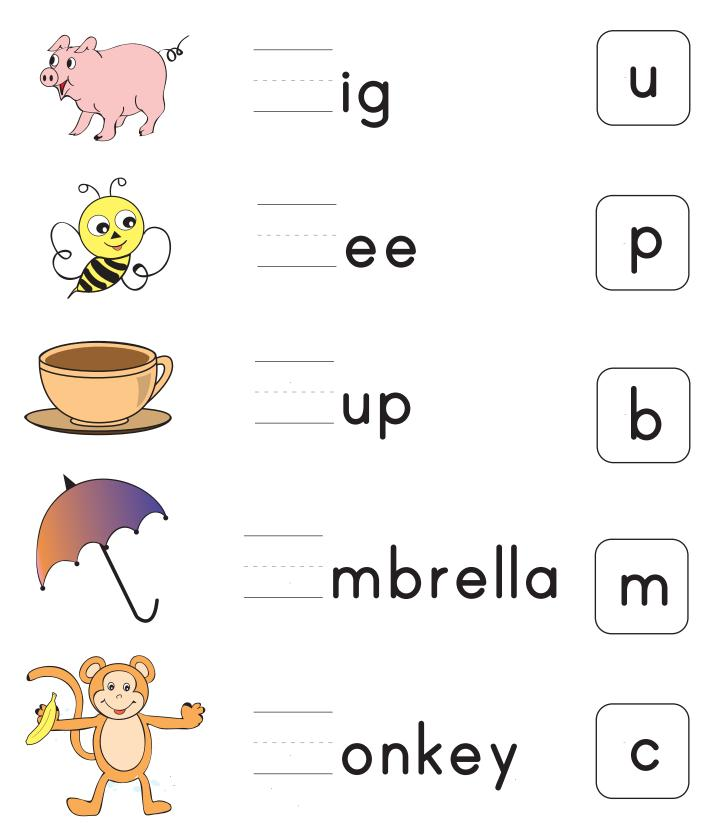
Say the sound made by each letter. For each letter, write a word that begins with that letter sound.

<u>n</u>	<u> </u>	
0	h	
p	<u> </u>	
<u>j</u>		
	b	
W		
<u> </u>		



Missing Beginning Letters


Say the name of each picture. Which letter will complete the word? Draw a line connecting the letter to the name of each picture. Then write the letter in the blank to fill in the missing beginning letter.






Comprehension


Look at each illustration. Describe what is going on in the picture. Color in the bubble next to the correct answer.




- O The boy is sleeping.
- O The boy is at school.
- O The boy is at the beach.
- O The boy is in a car.



- O The girl is eating.
- O The girl is playing baseball.
- O The girl is at school.
- O The girl is sleeping.



- O The girl is reading.
- O The girl is eating.
- O The girl is at the movies.
- O The girl is in a car.



- O The boy is playing.
- O The boy is eating.
- O The boy is at school.
- O The boy is sleeping.



3.