
COMPARE AND CONTRAST





Created by Jenn Alcorn Westmoreland

Thank you for supporting crazy speech world!

Included in this download are:

- •12 compare/contrast picture cards
- Venn diagram

Getting Ready: Print, cut, and laminate umbrella cards. If using, print one Venn diagram for each student.

To Use: Have each student pick one card and identify similarities and differences of each picture on the card. Students can do this activity orally or using the Venn diagram (or both!).


Check out these other spring products:






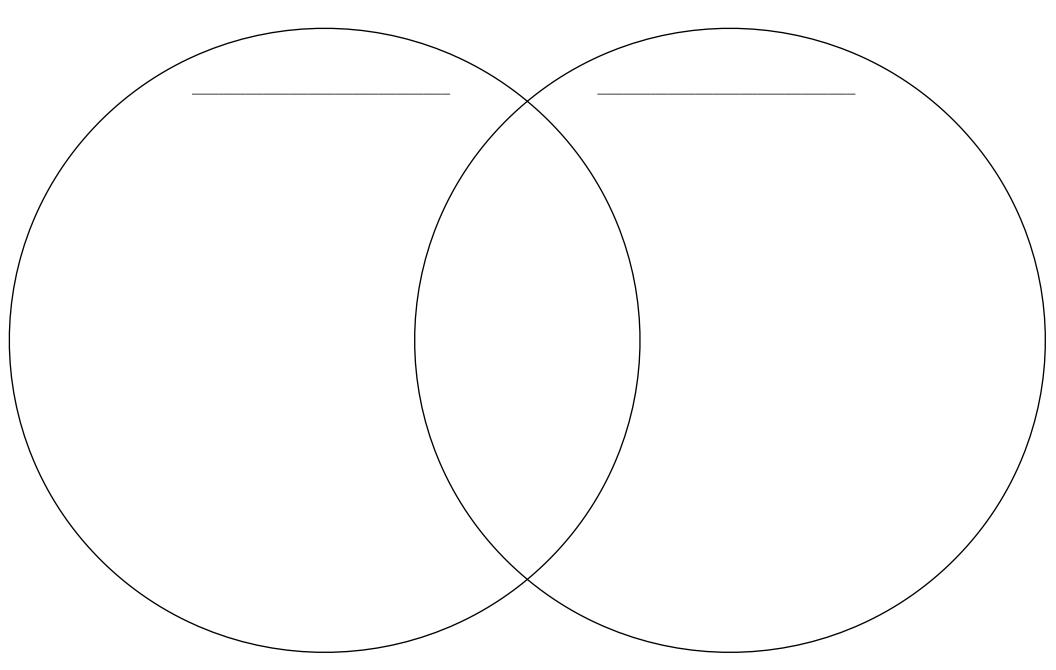








Compare & Contrast



© Jenn Alcorn Westmoreland 2018 THANK YOU FOR YOUR PURCHASE! I HOPE YOU LOVE THIS PRODUCT!

DOWNLOADING THIS PRODUCT ENTITLES YOU TO PERSONAL USE ONLY.

If you would like to share with your colleagues,

please buy multiple user license(s).

You may NOT copy, resell, or claim this document as your own.

You may NOT distribute this document electronically or electronically store it on shared drives (i.e. Google Drives, WikiSpace, Dropbox, etc.).

Thank you!

I hope you and your students enjoy these activities!

Come visit my store for more!

Please email me if you have any questions! jennalcorn@crazyspeechworld.com

Follow me for more therapy resources and ideas:









Graphics by:

Scrappin Doodles

Smarty Symbols