# **HOW TO USE THIS BOOK**

180 Days of Reading for Kindergarten offers teachers and parents a full page of daily foundational reading practice activities for each day of the school year.

# Easy to Use and Standards Based

These activities reinforce grade-level skills across a variety of reading concepts. The questions are provided as a full practice page, making them easy to prepare and implement as part of a classroom morning routine, at the beginning of each reading lesson, or as homework. The weekly focus alternates between fiction and nonfiction standards.

Every kindergarten practice page provides questions that are tied to a reading or writing standard. Students are given the opportunity for regular practice in foundational reading skills, allowing them to build confidence through these quick standards-based activities.

Question	Common Core State Standards			
Days 1-3				
1–3	<b>Reading Foundational Skills 3a:</b> Demonstrate basic knowledge of letter-sound correspondences by producing the primary or most frequent sound for each consonant <b>or</b>			
	<b>Reading Foundational Skills 3b:</b> Associate the long and short sounds with the common spellings (graphemes) for the five major vowels.			
4	<b>Reading Foundational Skills 3d:</b> Distinguish between similarly spelled words by identifying the sounds of the letters that differ.			
Day 4				
1–4	Reading Foundational Skills 4: Read emergent-reader texts with purpose and understanding.			
Day 5				
	<b>Writing 3:</b> Use a combination of drawing, dictating, and writing to narrate a single event or several loosely linked events, tell about the events in the order in which they occurred, and provide a reaction to what happened.			

**SCORE** 

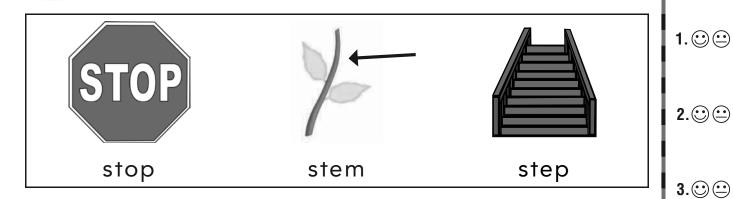
4. 🙂 😐

/ 4 Total

Name: \_\_\_\_\_ Date: \_

Directions

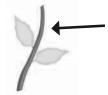
Match the words to the pictures.



step



stem



stop



Directions

Circle the word for the picture. Write the word.



stick start

Date: Name:

Directions

Match the words to the pictures.

SCORE


1. 🙂 😀

2. 🙂 😐

3. 🙂 😐

4. 🙂 😐

/4 Total



stamp



stump

stump

star







stamp



Directions Circle the word for the picture. Write the word.



sting

stand

**SCORE** 

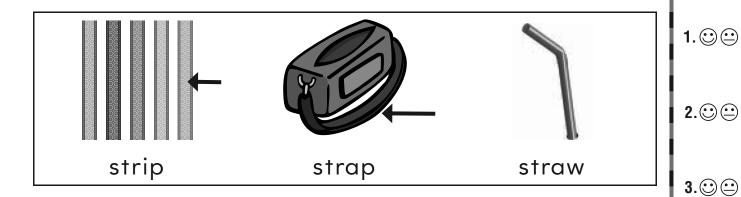
4. 🙂 😐

\_\_\_ / 4 Total

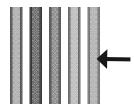
Name: \_\_\_\_\_ Date: \_\_\_\_\_

Directions

Match the words to the pictures.



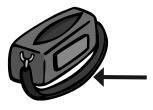
1. strap



2. straw




3. strip



Directions

Circle the word for the picture. Write the word.

4.



stripe string

4

Name: \_\_\_\_\_ Date: \_\_\_\_

# Stan and the Stump



Stan steps down the path.

Stan stops at a stump.

Stan steps up on the stump.

Stan still cannot get a star.

Name:	 Date:	
Name:	 	

Directions

Listen to and read "Stan and the Stump." Answer the questions.

- 1. Who goes for a walk?
- 3. What time of day is it?

A the stump

(A) daytime

B Sid

B nighttime

© Stan

© morning

- 2. What is a stump?
- 4. Which is another good title?
- (A) a cut-off tree
- A Nighttime

B a star

B Steps

© a path

© Reaching High

- 1. 🙂 😐
- 2. 🙂 😀
- 3. 🖸 😐
- 4. 🙂 😀
- \_\_\_\_ / 4 Total

Name: \_\_\_\_\_ Date: \_\_\_\_

SCORE

\_\_\_\_ / 4 Total Directions Look at the story. What happens next? Finish the story with a picture. Label the picture.



Dad sees some sticks.



He straps the sticks.



Dad sees some straw.

# ANSWER KEY (cont.)

## Week 31

#### Day 1

- 1. step
  2. stem
  3. stop
- 4. stick

#### Day 2

- stump
   star
   stamp
- 4. sting

#### Day 3

- strap
   straw
   strip
- 4. string

#### Day 4

C
 A

3. B4. C

Day 5

Responses will vary.

### Week 32

#### Day 1

- 1. snack
  2. snap
  3. sack
- 4. snip

#### Day 2

- slip
   slug
   sled
- 4. slick

### Day 3

- 1. skunk
  2. skip
  3. skin
- 4. spot

# Day 4

- A
   C
- 3. C4. A

#### Day 5

Responses will vary.

# Week 33

#### Day 1

- 1. hop
  2. ship
  3. shop
- **4.** shut

#### Day 2

- shark
   shack
   sack
- 4. sheep

#### Day 3

- shelf
   shed
   shell
- 4. shirt

#### Day 4

1. B 2. B

3. B4. A

Day 5

Responses will vary.