

School Report Card 2018 - 2019

For more detailed information, please visit http://msrc.mdek12.org.



Grade

B

409 Hwy 98 E
Meadville, MS 39653
Susan McGehee
smcgehee@fcsd.k12.ms.us

Identified for

Additional Targeted Support & Improvement

GROWTH LOWEST 25%

SCHOOL ACCOUNTABILITY GRADE COMPONENTS

PROFICIENCY

Mississippi's accountability system assigns "A" through "F" letter grades for schools and districts. Grades are based on student achievement, student growth, student participation in testing, and other academic measures.

Math

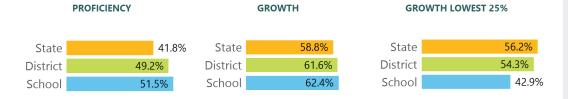
Measurements of student performance on the statewide math assessment.

State	47.0%	State	65.2%	State	60.0%
District	46.0%	District	60.0%	District	59.8%
School	49.7%	School	60.8%	School	45.3%

GROWTH

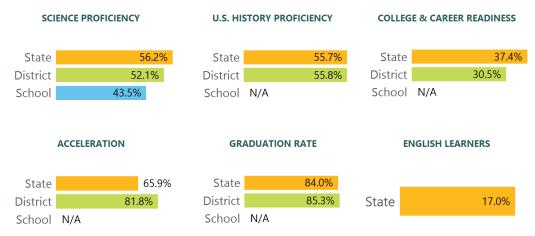
English

Measurements of student performance on the statewide English language arts (ELA) assessment.



Other Measures

Other measurements of student performance that factor into the accountability grade.



TEACHER DATA

19.0

Teachers





Experienced Teachers



Provisional Teachers



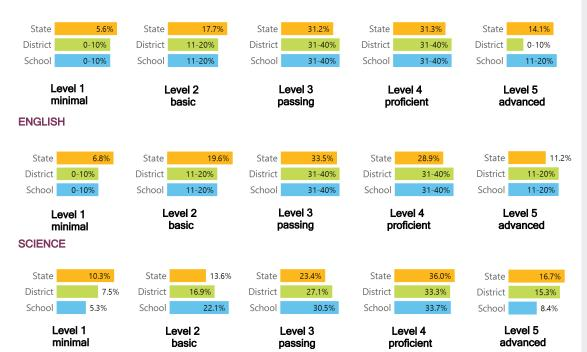
Franklin Upper Elementary Franklin County School District

DETAILED ASSESSMENT AND OTHER DATA

Student Performance

The following information shows each level of student performance on statewide assessments.

MATH



Assessment Participation







OTHER DATA

Chronic Absenteeism

Per-pupil expenditure

data will be available in

early 2020.

Per-Pupil Expenditure

Discipline









Last Updated: 09/19/2019.

<10
INCIDENTS OF VIOLENCE



